

T-1 3/4 (5mm) SOLID STATE LAMP



ATTENTION
OBSERVE PRECAUTIONS
FOR HANDLING
ELECTROSTATIC
DISCHARGE
SENSITIVE
DEVICES

WP7113MBD

BLUE

Features

- •LOW POWER CONSUMPTION.
- ●POPULAR T-1 3/4 DIAMETER PACKAGE.
- •GENERAL PURPOSE LEADS.
- •RELIABLE AND RUGGED.
- •LONG LIFE SOLID STATE RELIABILITY.
- •AVAILABLE ON TAPE AND REEL.
- ●RoHS COMPLIANT.

Description

The Blue source color devices are made with GaN on SiC Light Emitting Diode.

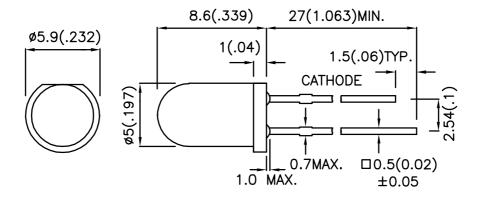
Static electricity and surge damage the LEDS.

It is recommended to use a wrist band or

anti-electrostatic glove when handling the LEDs.

All devices, equipment and machinery must be electrically grounded.

Package Dimensions



Notes:

- All dimensions are in millimeters (inches).
- 2. Tolerance is $\pm 0.25(0.01")$ unless otherwise noted.
- Lead spacing is measured where the leads emerge from the package.
- 4. Specifications are subject to change without notice.

 SPEC NO: DSAF2410
 REV NO: V.1
 DATE: APR/19/2005
 PAGE: 1 OF4

 APPROVED: J. Lu
 CHECKED: Allen Liu
 DRAWN: Y.W.WANG
 ERP:1101005103

Kingbright

Selection Guide

Part No.	Dice	Lens Type	lv (mcd) @ 20 mA		Viewing Angle
			Min.	Тур.	201/2
WP7113MBD	BLUE (GaN)	BLUE DIFFUSED	36	60	20°

Note

Electrical / Optical Characteristics at Ta=25°C

Symbol	Parameter	Device	Тур.	Max.	Units	Test Conditions
λpeak	Peak Wavelength	Blue	430		nm	I _F =20mA
λD	Dominant Wavelength	Blue	466		nm	I _F =20mA
Δλ1/2	Spectral Line Half-width	Blue	60		nm	I _F =20mA
С	Capacitance	Blue	100		pF	V _F =0V;f=1MHz
V _F	Forward Voltage	Blue	3.8	4.5	V	I _F =20mA
I _R	Reverse Current	Blue		10	uA	$V_R = 5V$

Absolute Maximum Ratings at Ta=25°C

Parameter	Blue	Units	
Power dissipation	105	mW	
DC Forward Current	30	mA	
Peak Forward Current [1]	150	mA	
Reverse Voltage	5	V	
Operating / Storage Temperature	-40°C To +85°C		
Lead Solder Temperature [2]	260°C For 3 Seconds		
Lead Solder Temperature [3]	260°C For 5 Seconds		

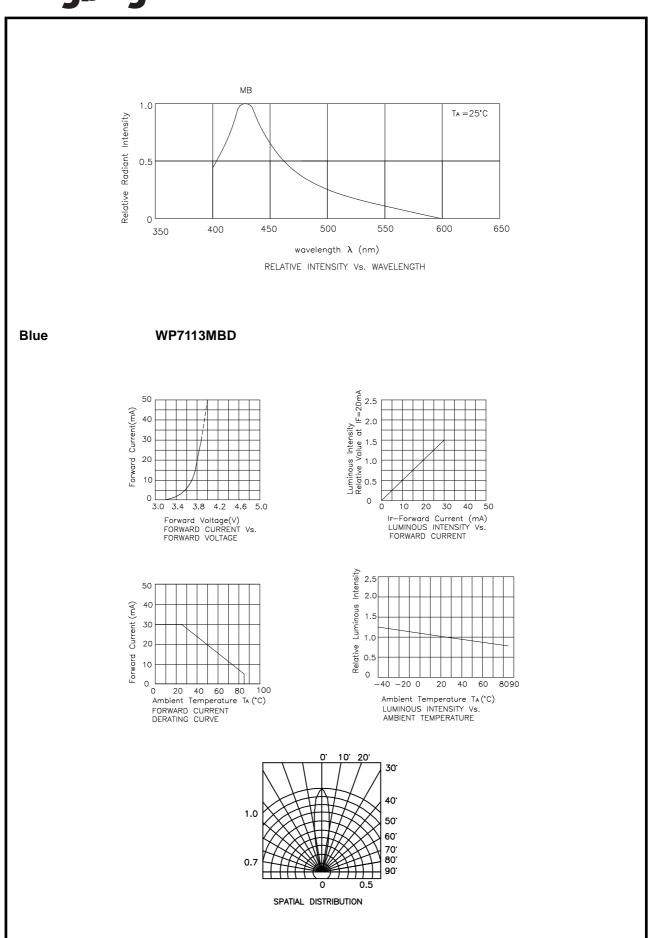
Notes:

- 1. 1/10 Duty Cycle, 0.1ms Pulse Width.
- 2. 2mm below package base.
- 3. 5mm below package base.

SPEC NO: DSAF2410 REV NO: V.1 DATE: APR/19/2005 PAGE: 2 OF4
APPROVED: J. Lu CHECKED: Allen Liu DRAWN: Y.W.WANG ERP:1101005103

 $^{1.\,\}theta1/2$ is the angle from optical centerline where the luminous intensity is 1/2 the optical centerline value.

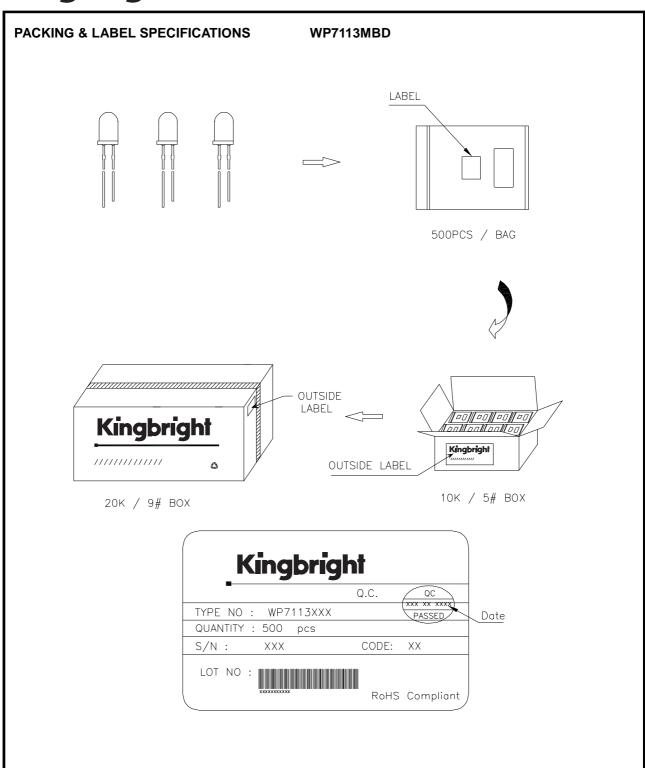
Kingbright



 SPEC NO: DSAF2410
 REV NO: V.1
 DATE: APR/19/2005
 PAGE: 3 OF4

 APPROVED: J. Lu
 CHECKED: Allen Liu
 DRAWN: Y.W.WANG
 ERP:1101005103

Kingbright



Remarks:

If special sorting is required (e.g. binning based on forward voltage, luminous intensity, or wavelength), the typical accuracy of the sorting process is as follows:

- 1. Wavelength: +/-1nm
- 2. Luminous Intensity: +/-15%
- 3. Forward Voltage: +/-0.1V

Note: Accuracy may depend on the sorting parameters.

 SPEC NO: DSAF2410
 REV NO: V.1
 DATE: APR/19/2005
 PAGE: 4 OF4

 APPROVED: J. Lu
 CHECKED: Allen Liu
 DRAWN: Y.W.WANG
 ERP:1101005103