SanRex_®

TRIAC For High Power

TG40E60

 $I_{T(RMS)} = 40A$, $V_{DRM} = 600V$

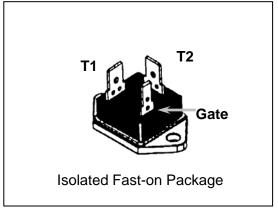
SanRex Triac **TG40E60** is specially designed use for high power AC switching application. Thanks to SanRex's new isolated diffusion technology, the Triac **TG40E60** features high dv/dt, dv/dt/c and very low on-state voltage. These benefits make this design an extremely reliable and efficient device for use in wide variety of applications.

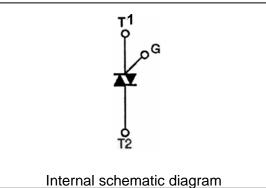
Features

- * High Power
- * High Surge Current
- * Low On-State Voltage
- * High Commutation Performance
- * UL registered E76102

Typical Applications

- * Home Appliances
- * Water Heaters
- * Heater Controls
- * Lighting Controls
- * Temperature Controls





< Maximum Ratings> (Ti = 25°C unless otherwise noted)

< waximun	n Ratings>		(1) = 25 C unless other	erwise notea)
Symbol	Item	Conditions	Ratings	Unit
V_{DRM}	Repetitive Peak Off-state Voltage		600	V
I _{T(RMS)}	R.M.S. On-state Current	T _C = 64°C	40	Α
I _{TSM}	Surge On-state Current	One cycle, 60Hz, Peak, non-repetitive	420	А
l ² t	I ² t (for fusing)	Value for one cycle surge current	730	A ² s
P _{GM}	Peak Gate Power Dissipation		10	W
P _{G(AV)}	Average Gate Power Dissipation		1	W
I _{GM}	Peak Gate Current		3	А
V _{G M}	Peak Gate Voltage		10	V
di/dt	Critical Rate of Rise of On-State Current	I_G =100mA, V_D =1/2 V_{DRM} , di_G /dt=1A/ μ s	50	A/Fs
Tj	Operation Junction Temperature		-40 to +125	°C
T _{stg}	Storage Temperature		-40 to +150	°C
V _{ISO}	Isolation Breakdown Voltage	R.M.S., A.C. 1 minute	2500	V
	Mounting Torque (M4)	Recommended value 1.0 – 1.4 N*m	1.5	N*m
	Mass	Typical Value	23	g

SanRex®

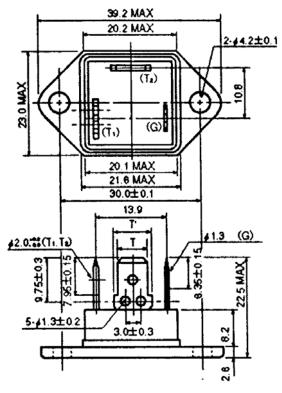
TRIAC for High Power

TG40E60

< Electrical Characteristics >

/T:	00		- 41	:	noted)
/	751	IINIACC	OTDAN	MICA	notani

Symbol	Item	Conditions	Ratings			Unit	
	пеш		Conditions	Min.	Тур.	Max.	Offic
I _{DRM}	Repetitive Peak Off-state Current		$T_{j} = 125^{\circ}C, V_{D} = V_{DRM,}$			5	mA
V_{TM}	Peak On-State Voltage		I _T =60A, Instant measurement			1.4	V
I _{GT} 1 ⁺	QI	- Gate Trigger Current	$V_D = 6V$, $I_T = 1A$			50	mA
I _{GT} 1	QII					50	mA
I _{GT} 3 ⁺	QIV					-	mA
I _{GT} 3⁻	QIII					50	mA
$V_{GT}1^{+}$	QI		V _D = 6V, I _T =1A			1.5	V
eet4lVcor1-	QII	Gate Trigger Voltage				1.5	V
$V_{GT}3^{+}$	QIV					-	V
V _{G T} 3 ⁻	QIII					1.5	V
V_{GD}	Non-Trigger Gate Voltage		$Tj = 125^{\circ}C, V_{D}=1/2V_{DRM}$	0.2			V
dv/dt	Critical Rate of Rise of Off-State Voltage		Tj = 125°C, V _D =1/2V _{DRM} , Exponential wave	500			V/Fs
(dv/dt)c	Critical Rate of Rise of Commutation Voltage		$Tj = 125^{\circ}C$, $V_D = 2/3V_{DRM}$, $(di/dt)c = 10 A/ms$	6			V/Fs
I _H	Holding Current				30		mA
Rth(j-c)	Thermal Resistance		Junction to case			1.3	°C/W



T₁: TAB250 (T=6.35, T=8.25, t=0.8) T₂: TAB250 (T=6.35, T=8.25, t=0.8) G: TAB187 (T=4.75, T'=5.7, t=0.8)

^{*} Dimensions in millimeters