TOSHIBA CMOS Digital Integrated Circuit Silicon Monolithic

# TC4028BP, TC4028BF

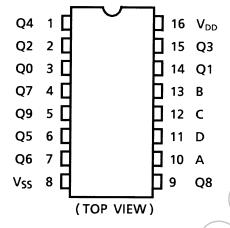
#### TC4028B BCD-to-Decimal Decoder

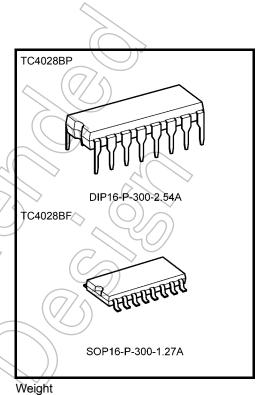
TC4028B is a BCD-to-DECIMAL decoder which converts BCD signal into DECIMAL signal.

Of ten outputs from Q0 through Q9, one output corresponding to input BCD code goes to the "H" level and all the others remain at the "L" level.

When D is used as inhibit input by use of three input lines from A to C, this decoder can be served as a BINARY-to-OCTAL decoder.

#### **Pin Assignment**





DIP16-P-300-2.54A SOP16-P-300-1.27A

: 1.00 g (typ.) : 0.18 g (typ.)

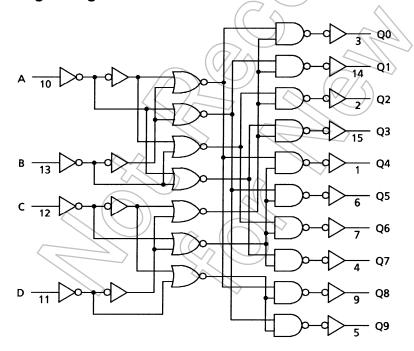
### **Truth Table**

	Inp	uts		Outputs									
D	С	В	Α	Q0	Q1	Q2	Q3	Q4	Q5	Q6	Q7	Q8	Q9
L	L	L	L	Н	L	L	L	L	L	L	L	L	L
L	L	L	Н	L	Н	L	L	L	L	L	L	7	L
L	L	Н	L	L	L	Н	L	L	L	L	L	1	L
L	L	Н	Н	L	L	L	Н	L	L	L	L		1
L	Н	L	L	L	L	L	L	Н	L	L	L	4	
L	Н	L	Н	L	L	L	L	L	Н	4	4(	/ <u>L</u>	L
L	Н	Н	L	L	L	L	L	L	L	Н		)	L
L	Н	Н	Н	L	L	L	L	L	L	L (	H	> L	L
Н	L	L	L	L	L	L	L	L	L	4(	))	Н	L
Н	L	L	Н	L	L	L	L	L	L <	<u>_</u>	$\nearrow$	L	H
Н	L	Н	L	L	L	L	L	L	1		L	L	\ZL\
Н	L	Н	Н	L	L	L	L	L	(Ĺ//		L $_{ } \!$	, L(	
Н	Н	L	L	L	L	L	L				L	4	74/
Н	Н	L	Н	L	L	L	L	¥	7	L	L/		70
Н	Н	Н	L	L	L	L	L <		$\searrow$	L	L		L
Н	Н	Н	Н	L	L	L	F		L	L		\\\\\\	L

H = High level

 $L = Low \ level$ 

# **Logic Diagram**



2 2014-03-01

#### **Absolute Maximum Ratings (Note)**

Characteristics	Symbol	Rating	Unit
DC supply voltage	$V_{DD}$	$V_{SS}$ – 0.5 to $V_{SS}$ + 20	V
Input voltage	V <sub>IN</sub>	$V_{SS} - 0.5$ to $V_{DD} + 0.5$	٧
Output voltage	V <sub>OUT</sub>	$V_{SS} - 0.5$ to $V_{DD} + 0.5$	V
DC input current	I <sub>IN</sub>	±10	mA
Power dissipation	PD	300 (DIP)/180 (SOP)	mW
Operating temperature range	T <sub>opr</sub>	-40 to 85	δ
Storage temperature range	T <sub>stg</sub>	-65 to 150	<b>0</b> 0

Note: Exceeding any of the absolute maximum ratings, even briefly, lead to deterioration in IC performance or even destruction.

Using continuously under heavy loads (e.g. the application of high temperature/current/voltage and the significant change in temperature, etc.) may cause this product to decrease in the reliability significantly even if the operating conditions (i.e. operating temperature/current/voltage, etc.) are within the absolute maximum ratings and the operating ranges.

Please design the appropriate reliability upon reviewing the Toshiba Semiconductor Reliability Handbook ("Handling Precautions"/"Derating Concept and Methods") and individual reliability data (i.e. reliability test report and estimated failure rate, etc).

### Operating Ranges (V<sub>SS</sub> = 0 V) (Note)

Characteristics	Symbol	Test Condition	Min	Тур.	Max	Unit
DC supply voltage	V <sub>DD</sub>		3	_	18	V
Input voltage	VIN	-\//	0	_	$V_{DD}$	V

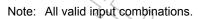
Note: The operating ranges must be maintained to ensure the normal operation of the device. Unused inputs must be tied to either  $V_{DD}$  or  $V_{SS}$ .



# Static Electrical Characteristics ( $V_{SS} = 0 V$ )

		Sym-	Test Condition		-40°C		25°C			85		
Charac	teristics	bol		V <sub>DD</sub> (V)	Min	Max	Min	Тур.	Max	Min	Max	Unit
			I <sub>OUT</sub>   < 1 μA	5	4.95	_	4.95	5.00	_	4.95		
High-level voltage	output	V <sub>OH</sub>	$V_{IN} = V_{SS}, V_{DD}$	10	9.95	_	9.95	10.00 <	_	9.95	_	V
ŭ			VIN – VSS, VDD	15	14.95		14.95	15.00		14.95		
			  I <sub>OUT</sub>   < 1 μA	5	_	0.05	_	0.00	0.05	7	0.05	
Low-level voltage	output	V <sub>OL</sub>	$V_{IN} = V_{SS}, V_{DD}$	10	_	0.05	_	0.00	0.05	/_	0.05	V
ŭ			VIN - VSS, VDD	15	_	0.05	$\prec$	0.00/	0.05	_	0.05	
			V <sub>OH</sub> = 4.6 V	5	-0.61	_	-0.51	-1.0		-0.42	_	
			V <sub>OH</sub> = 2.5 V	5	-2.50	_	-2.10	-4.0	> —	-1.70	_	
Output hig	h current	IoH	V <sub>OH</sub> = 9.5 V	10	-1.50	_	-1.30	-2.2	_	-1.10	_	mA
			V <sub>OH</sub> = 13.5 V	15	-4.00	- <	3.40	9.0	_	-2.80	7	
			$V_{IN} = V_{SS}, V_{DD}$							2	,	
		la.	V <sub>OL</sub> = 0.4 V	5	0.61	(4//	0.51	1.2	-((	0.42	<u></u>	mA
Output low	/ current		V <sub>OL</sub> = 0.5 V	10	1.50		1.30	3.2	(+)	(4.10)	<i>)</i> —	
Output low	Current	loL	V <sub>OL</sub> = 1.5 V	15	4.00		3.40	12.0	>-//	2.80	_	ША
			$V_{IN} = V_{SS}, V_{DD}$		40							
			V <sub>OUT</sub> = 0.5 V, 4.5 V	5	3.5	\ <u>\</u>	3.5	2.75		3.5	_	
Input high	voltago	V <sub>IH</sub>	V <sub>OUT</sub> = 1.0 V, 9.0 V	10	7.0	_	7.0	5.50	) —	7.0	_	V
input nign	voltage	VIH	V <sub>OUT</sub> = 1.5 V, 13.5 V	15	11,0	-//	11.0	8.25	_	11.0	_	V
			I <sub>OUT</sub>   < 1 μA				Ì	))				
			V <sub>OUT</sub> = 0.5 V, 4.5 V	5	_	1.5		2.25	1.5	_	1.5	
Input low v	voltago	VIL	V <sub>OUT</sub> = 1.0 V, 9.0 V	_10	_	3.0		4.50	3.0	_	3.0	V
input low \	/oilage	VIL	V <sub>OUT</sub> = 1.5 V, 13.5 V	15		4.0	_	6.75	4.0	_	4.0	V
			I <sub>OUT</sub>   < 1 μA		_	167,						
Input	"H" level	lін	V <sub>IH</sub> = 18 V	18	/ (	0.1		10 <sup>-5</sup>	0.1		1.0	μА
current	"L" level	/IL/	V <sub>IL</sub> = 0 V	18	(7/	<u>\</u> -0.1	_	$-10^{-5}$	-0.1	_	-1.0	μΑ
				5		5	_	0.005	5	_	150	_
Quiescent current	supply	I <sub>DD</sub>	$V_{IN} = V_{SS}, V_{DD}$ (Note)	10	1	10	_	0.010	10	_	300	μΑ
		_	(Ivole)	15		20	_	0.015	20		600	

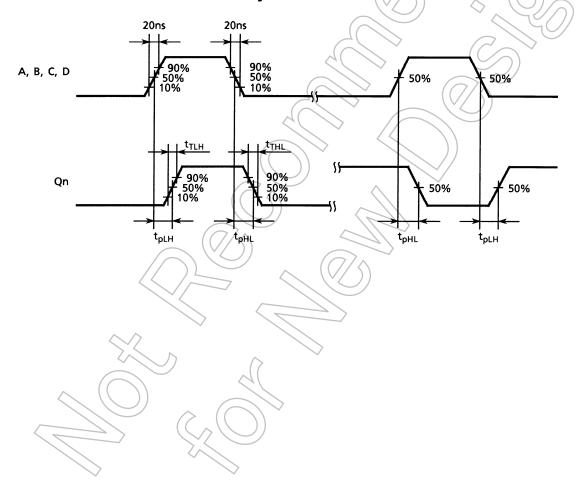
4



# Dynamic Electrical Characteristics (Ta = 25°C, $V_{SS}$ = 0 V, $C_L$ = 50 pF)

Characteristics	Symbol	Test Condition	V <sub>DD</sub> (V)	Min	Тур.	Max	Unit
Output transition time	tтьн	_	5 10	_	70 35	200 100	ns
(low to high)	TLH		15	7	30	80	110
Output transition time (high to low)	t <sub>THL</sub>	-	5 10 15		70 35 30	200 100 80	ns
Propagation delay time	t <sub>pLH</sub>	- (	5 10 15	<i>)</i> - -	110 55 40	350 160 120	ns
Input capacitance	C <sub>IN</sub>	- 1		_	5	7.5	pF

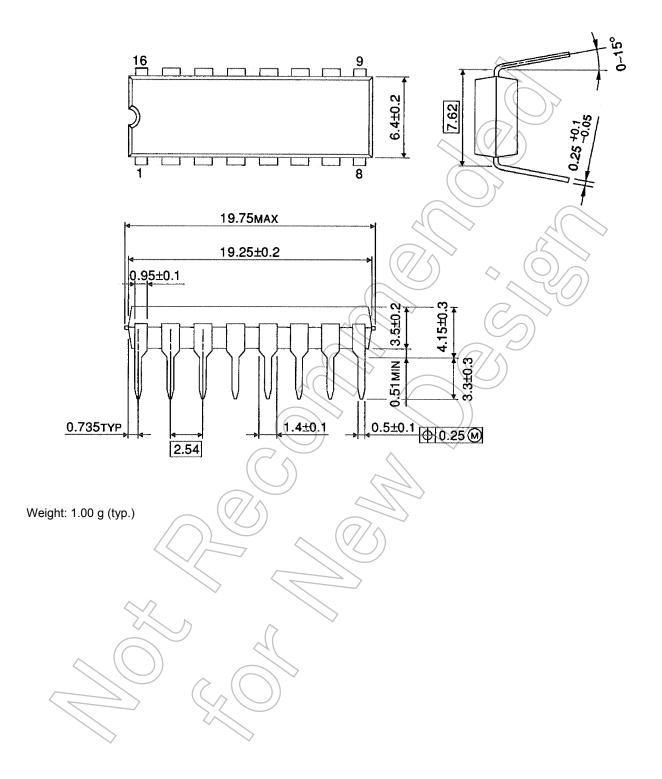
# **Waveform for Measurement of Dynamic Characteristics**



5 2014-03-01

### **Package Dimensions**

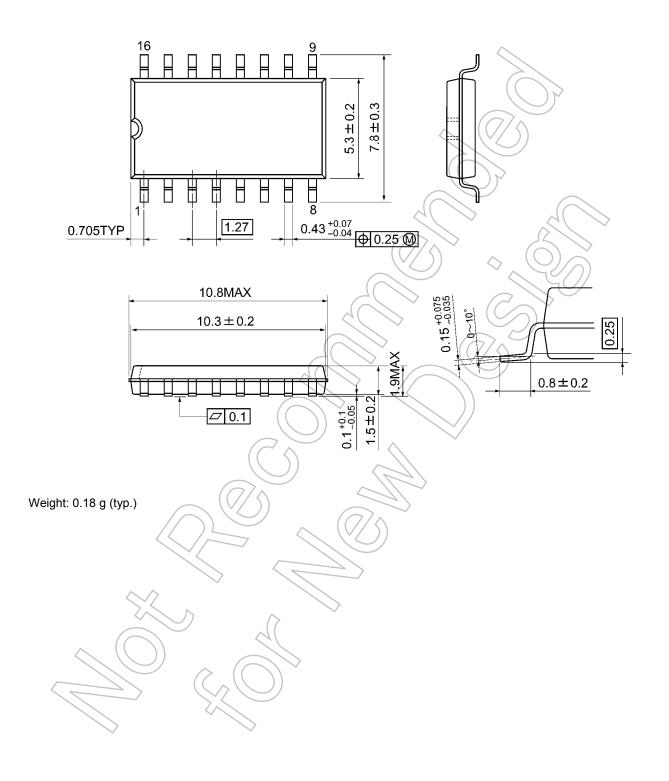
DIP16-P-300-2.54A Unit: mm



6 2014-03-01

### **Package Dimensions**

SOP16-P-300-1.27A Unit: mm



7

#### RESTRICTIONS ON PRODUCT USE

- Toshiba Corporation, and its subsidiaries and affiliates (collectively "TOSHIBA"), reserve the right to make changes to the information in this document, and related hardware, software and systems (collectively "Product") without notice.
- This document and any information herein may not be reproduced without prior written permission from TOSHIBA. Even with TOSHIBA's written permission, reproduction is permissible only if reproduction is without alteration/omission.
- Though TOSHIBA works continually to improve Product's quality and reliability, Product can malfunction or fail. Customers are responsible for complying with safety standards and for providing adequate designs and safeguards for their hardware, software and systems which minimize risk and avoid situations in which a malfunction or failure of Product could cause loss of human life, bodily injury or damage to property, including data loss or corruption. Before customers use the Product, create designs including the Product, or incorporate the Product into their own applications, customers must also refer to and comply with (a) the latest versions of all relevant TOSHIBA information, including without limitation, this document, the specifications, the data sheets and application notes for Product and the precautions and conditions set forth in the "TOSHIBA Semiconductor Reliability Handbook" and (b) the instructions for the application with which the Product will be used with or for. Customers are solely responsible for all aspects of their own product design or applications, including but not limited to (a) determining the appropriateness of the use of this Product in such design or applications; (b) evaluating and determining the applicability of any information contained in this document, or in charts, diagrams, programs, algorithms, sample application circuits, or any other referenced documents; and (c) validating all operating parameters for such designs and applications. TOSHIBA ASSUMES NO LIABILITY FOR CUSTOMERS' PRODUCT DESIGN OR APPLICATIONS.
- PRODUCT IS NEITHER INTENDED NOR WARRANTED FOR USE IN EQUIPMENTS OR SYSTEMS THAT REQUIRE
  EXTRAORDINARILY HIGH LEVELS OF QUALITY AND/OR RELIABILITY, AND/OR A MALFUNCTION OR FAILURE OF WHICH
  MAY CAUSE LOSS OF HUMAN LIFE, BODILY INJURY, SERIOUS PROPERTY DAMAGE AND/OR SERIOUS PUBLIC IMPACT
  ("UNINTENDED USE"). Except for specific applications as expressly stated in this document, Unintended Use includes, without
  limitation, equipment used in nuclear facilities, equipment used in the aerospace industry, medical equipment, equipment used for
  automobiles, trains, ships and other transportation, traffic signaling equipment, equipment used to control combustions or explosions,
  safety devices, elevators and escalators, devices related to electric power, and equipment used in finance-related fields. IF YOU USE
  PRODUCT FOR UNINTENDED USE, TOSHIBA ASSUMES NO LIABILITY FOR PRODUCT. For details, please contact your
  TOSHIBA sales representative.
- Do not disassemble, analyze, reverse-engineer, alter, modify, translate or copy Product, whether in whole or in part.
- Product shall not be used for or incorporated into any products or systems whose manufacture, use, or sale is prohibited under any
  applicable laws or regulations.
- The information contained herein is presented only as guidance for Product use. No responsibility is assumed by TOSHIBA for any infringement of patents or any other intellectual property rights of third parties that may result from the use of Product. No license to any intellectual property right is granted by this document, whether express or implied, by estoppel or otherwise.
- ABSENT A WRITTEN SIGNED AGREEMENT, EXCEPT AS PROVIDED IN THE RELEVANT TERMS AND CONDITIONS OF SALE
  FOR PRODUCT, AND TO THE MAXIMUM EXTENT ALLOWABLE BY LAW, TOSHIBA (1) ASSUMES NO LIABILITY
  WHATSOEVER, INCLUDING WITHOUT LIMITATION, INDIRECT, CONSEQUENTIAL, SPECIAL, OR INCIDENTAL DAMAGES OR
  LOSS, INCLUDING WITHOUT LIMITATION, LOSS OF PROFITS, LOSS OF OPPORTUNITIES, BUSINESS INTERRUPTION AND
  LOSS OF DATA, AND (2) DISCLAIMS ANY AND ALL EXPRESS OR IMPLIED WARRANTIES AND CONDITIONS RELATED TO
  SALE, USE OF PRODUCT, OR INFORMATION, INCLUDING WARRANTIES OR CONDITIONS OF MERCHANTABILITY, FITNESS
  FOR A PARTICULAR PURPOSE, ACCURACY OF INFORMATION, OR NONINFRINGEMENT.
- Do not use or otherwise make available Product or related software or technology for any military purposes, including without limitation, for the design, development, use, stockpiling or manufacturing of nuclear, chemical, or biological weapons or missile technology products (mass destruction weapons). Product and related software and technology may be controlled under the applicable export laws and regulations including, without limitation, the Japanese Foreign Exchange and Foreign Trade Law and the U.S. Export Administration Regulations. Export and re-export of Product or related software or technology are strictly prohibited except in compliance with all applicable export laws and regulations.
- Please contact your TOSHIBA sales representative for details as to environmental matters such as the RoHS compatibility of Product.
  Please use Product in compliance with all applicable laws and regulations that regulate the inclusion or use of controlled substances, including without limitation, the EU ROHS Directive. TOSHIBA ASSUMES NO LIABILITY FOR DAMAGES OR LOSSES
  OCCURRING AS A RESULT OF NONCOMPLIANCE WITH APPLICABLE LAWS AND REGULATIONS.

8