

DESCRIPTION

The SP1938 is a step-up DC/DC converter for white LED driver with over voltage protection. The device can driver one to four LEDs in series from a single cell Lithium Ion battery.

Internal functions include current limiting; thermal shutdown; OVP and soft-start to prevent damage operate status. The SP1938 operates at 0.8MHz apply to Lithium-Ion powered systems. A low 95mV reference voltage minimizes power loss in the current setting resistor for better efficiency.

The SP1938 is available in small package SOT-23-6L.

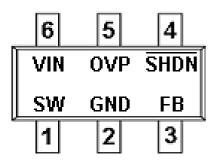
APPLICATIONS

- Battery Power Equipment
- Notebook Computers
- PDA
- Cellular Phone

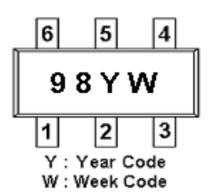
FEATURES

- Current Source with Over Voltage Protection
- Fast 0.8MHz Switching Frequency
- High Efficiency up to 87%
- Drives up to Four LEDs From 3.2V Supply
- Drives up to Six LEDs From a 5V Supply
- Low Quiescent Current
- Disconnects LEDs in Shutdown Mode
- Internal Over Temperature and Current Limiting Shutdown Function
- Internal Soft-Start Circuit
- 26V Rugged Bipolar Switch
- ◆ Available in a Small SOT-23-6L Package

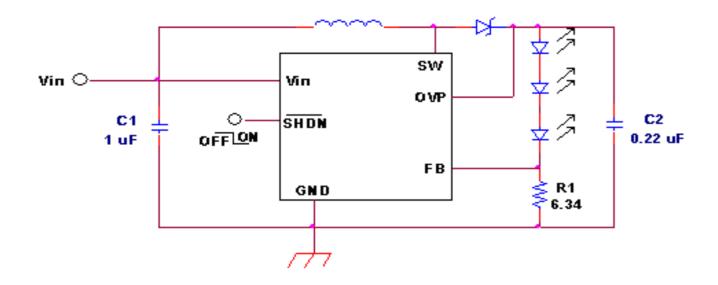
PIN CONFIGURATION(SOT-23-6L)



PARTMARKING



TYPICAL APPLCATION CIRCUIT



PIN DESCRIPTION

Pin	Symbol	Description
1	SW	Connect inductor/diode here
2	GND	Ground Pin
3	FB	Connect cathode of lowest LED and resistor here
4	SHDN	Combined active low enable and PWM control pin for LED dimming
5	OVP	Over voltage Protection and Connect to the output capacitor of the Converter
6	VIN	Supply Voltage Input

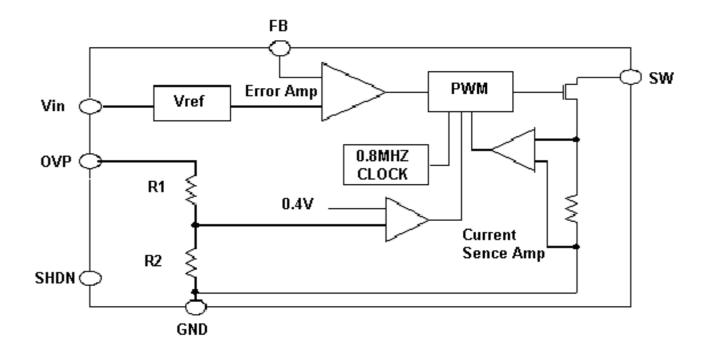
ORDERINGINFORMATION

Part Number	Package	Part Marking
SP1938S26RGB	SOT-23-6L	98

% Week Code : A ~ Z(1 ~ 26); a ~ z(27 ~ 52)

※ SP1938S26RGB : Tape Reel ; Pb − Free ; Halogen -Free

BLOCK DIAGRAM



ABSOULTE MAXIMUM RATINGS

(TA=25°C Unless otherwise specified)

Parameter	Symbol	Value	Unit
DC Supply Voltage	VIN	10	V
SW Voltage	Vsw	26	V
FB Voltage	VFB	10	V
SHDN Voltage	Vshdn	10	V
Operating Temperature	Topr	-40~85	$^{\circ}\mathbb{C}$
Maximum Junction Temperature	TJ(Max)	125	$^{\circ}\mathbb{C}$
Storage Temperature	Ts	-65~150	$^{\circ}\mathbb{C}$

The IC has a protection circuit against static electricity. Do not apply high static electricity or high voltage that exceeds the performance of the protection circuit to the IC.

2020/07/08 **Ver 6** Page 3



ELECTRICAL CHARACTERISTICS

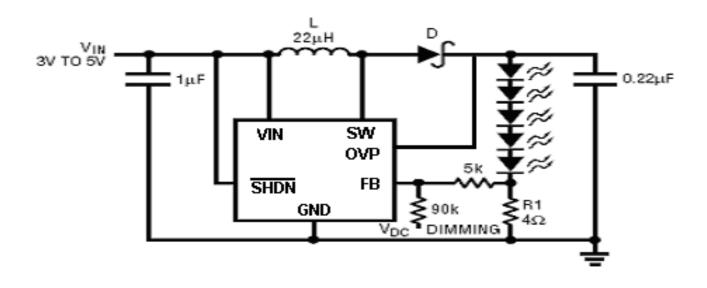
 $(TA=25^{\circ}C, VN=3V, VSHDN=3V, Unless otherwise specified)$

Parameter	Conditions	Min.	Typ.	Max.	Unit
Operating Voltage		2.5		9	V
Feedback Voltage	Isw=100mA, Duty Cycle = 66%	86		110	mV
FB Pin Bias Current				150	nA
Supply Current			2.8	3.5	mA
Supply Current	Vshdn = $0V$		0.05	1.0	μΑ
Switching Frequency		0.8	1.2	1.6	MHz
Maximum Duty Cycle			85		%
Switch Current Limit			320		mA
Switch Leakage Current	Vsw = 5V		0.01	5	μΑ
Switch Saturation Voltage	Isw = 200mA		150		mV
SHDN Voltage High		1.5			V
SHDN Voltage Low				0.4	V
SHDN Pin Current			90		uA
Over Voltage Protection	Vout rising	18.4			V



APPLICATION CIRCUIT

Li-Ion to Five White LEDs



Information provided is alleged to be exact and consistent. SYNC Power Corporation presumes no responsibility for the penalties of use of such information or for any violation of patents or other rights of third parties which may result from its use. No license is granted by allegation or otherwise under any patent or patent rights of SYNC Power Corporation. Conditions mentioned in this publication are subject to change without notice. This publication surpasses and replaces all information previously supplied. SYNC Power Corporation products are not authorized for use as critical components in life support devices or systems without express written approval of SYNC Power Corporation.

© The SYNC Power logo is a registered trademark of SYNC Power Corporation
© 2020 SYNC Power Corporation – Printed in Taiwan – All Rights Reserved
SYNC Power Corporation
7F-2, No.3-1, Park Street
NanKang District (NKSP), Taipei, Taiwan 115
Phone: 886-2-2655-8178
Fax: 886-2-2655-8468

Fax: 886-2-2655-8468 http://www.syncpower.com