60 KILOWATT TVS COMPONENTS

RTCA DO-160G COMPLIANT PRODUCT



DESCRIPTION

The SM10KWxxA/CA Series are high-powered surface mount transient voltage suppression components designed to protect equipment and systems from the damaging effects of high voltage spikes. The DFN-2-KW surface mount package configuration provides a lower profile at a reduce cost.

These devices provide 60 kilowatts of peak pulse power dissipation for an $8/20\mu s$ waveform. Applications include relay drive protection module and secondary lightning protection.

FEATURES

• RTCA DO-160G COMPLIANT PRODUCT

- Compatible with IEC 61000-4-2 (ESD): Air ±15kV, Contact ±8kV
- Compatible with IEC 61000-4-4 (EFT): 40A, 5/50ns
- Compatible with IEC 61000-4-5 (Surge): 60kW, 8/20μs
- 60 kilowatts Peak Pulse Power per Line (tp = 8/20μs)
- 8.5 kilowatts Peak Pulse Power per Line (tp = 10/1000μs)
- Unidirectional & Bidirectional Configurations
- Easy Mounting to Printed Circuit Board
- Bull 6
- RoHS Compliant
- REACH Compliant

MECHANICAL CHARACTERISTICS

- Molded DFN-2-KW
- Approximate Weight: 2.5 grams
- Lead-Free Silver Plating
- Solder Reflow Temperature: 260-270°C
- Flammability Rating UL 94V-0

APPLICATIONS

- Relay Drives
- Motor (Start/Stop) Back EMF Protection
- Module Lightning Protection
- Secondary Lightning Protection

CIRCUIT DIAGRAMS





TYPICAL DEVICE CHARACTERISTICS

RTCA DO-160G COMPLIANT PRODUCT

MAXIMUM RATINGS @ 25°C Unless Otherwise Specified						
PARAMETER	SYMBOL	VALUE	UNITS			
Peak Pulse Power (tp = 8/20μs) - See Figure 1	P _{pp}	60	kilowatts			
Peak Pulse Power (tp = 10/1000μs) - See Figure 1	P _{PP}	8.5	kilowatts			
Storage Temperature	T _{stg}	-55 to +150	°C			
Operating Temperature	T _L	-55 to +150	°C			

ELECTRICAL CHARACTERISTICS PER LINE @ 25°C Unless Otherwise Specified							
PART NUMBER (Note 1)	MARKING CODE (Note 2)	RATED STAND-OFF VOLTAGE	BREAK	MUM DOWN FAGE	MAXIMUM LEAKAGE CURRENT	MAXIMUM CLAMPING VOLTAGE	
		V _{wm} VOLTS	MIN V _(BR) VOLTS	@І _т mA	@V _{wм} Ι _D μΑ	(Fig. 2) @ 8/20μS V _c @ Ι _{թթ}	
SM10KW10A	10U10	10	11.1	5	15	20.0V @ 3000A	
SM10KW12A	10U12	12	13.4	5	8	24.0V @ 2500A	
SM10KW15A	10U15	15	16.5	5	8	30.0V @ 2000A	
SM10KW22A	10U22	22	24.4	5	8	40.2V @ 1492A	
SM10KW24A	10U24	24	26.8	5	8	48.3V @ 1242A	
SM10KW28A	10U28	28	31.2	5	8	56.1V @ 1069A	
SM10KW30A	10U30	30	33.5	5	8	60.3V @ 995A	
SM10KW33A	10U33	33	36.8	5	8	66.0 @ 909A	
SM10KW36A	10U36	36	40.0	5	8	72.3V @ 829A	
SM10KW48A	10U48	48	53.0	5	8	125.0V @ 480A	

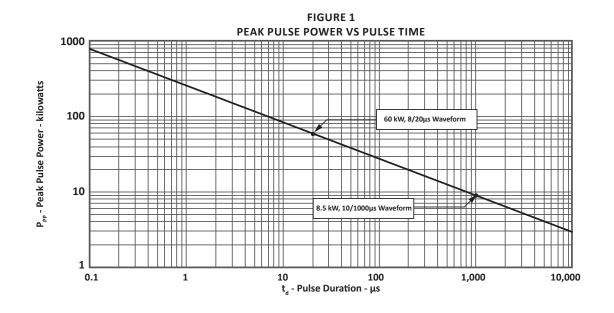
NOTES

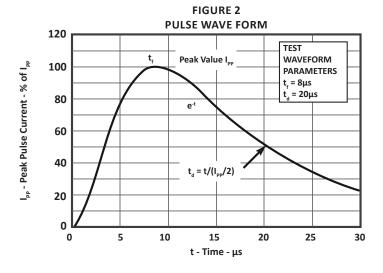
^{1.} Part numbers shown are unidirectional devices. Add a "CA" suffix to specify bidirectional devices, such as SM10KW24<u>CA</u>.

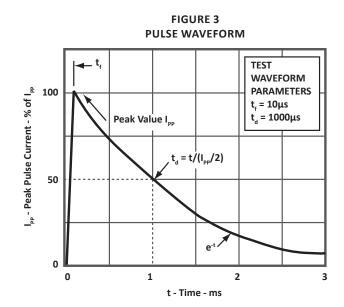
^{2.} Part marking shown are for unidirectional devices. Replace the "U" with a "B", such as 10B33 for the SM10KW33CA.

TYPICAL DEVICE CHARACTERISTICS

RTCA DO-160G COMPLIANT PRODUCT









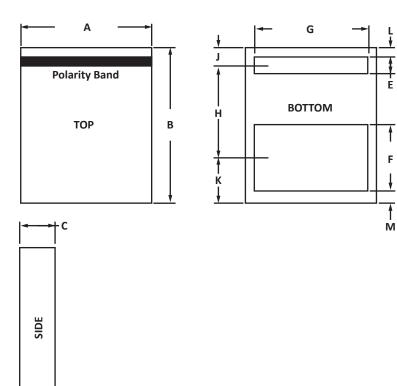
DFN-2-5KW PACKAGE INFORMATION

RTCA DO-160G COMPLIANT PRODUCT

OUTLINE DIMENSIONS							
DIM	MILLIN	IETERS	INCHES				
DIM	MIN	MAX	MIN	MAX			
Α	6.53	6.68	0.257	0.263			
В	7.54	7.70	0.297	0.303			
С	1.32	1.48	1.48 0.052				
E	0.69	0.84	0.027	0.033			
F	3.05	3.30	0.120	0.130			
G	5.08	5.33	0.200	0.210			
Н	4.70	4.88	0.185	0.192			
J	0.72	0.80	0.028	0.032			
K	2.00	2.10	0.079	0.083			
L	0.33	0.43	0.013	0.017			
М	0.45	0.55	0.018	0.022			

NOTES

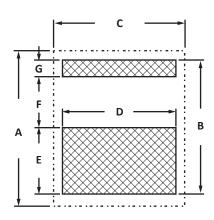
- 1. Dimensioning and tolerances per ANSI Y14.M, 1985.
- 2. Controlling dimension: millimeters.
- 3. Dimensions are exclusive of mold flash and metal burrs.



PAD LAYOUT					
DIM	MILLIMETERS	INCHES			
DIIVI	NOMINAL	NOMINAL			
Α	7.62	0.300			
В	6.99	0.275			
С	6.60	0.260			
D	5.33	0.210			
Е	3.35	0.132			
F	2.62	0.103			
G	1.02	0.040			

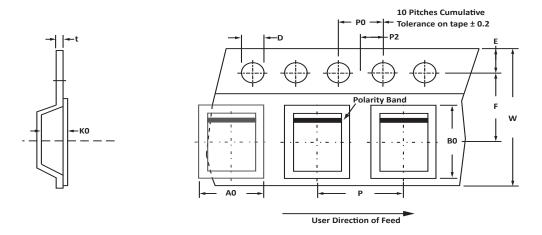
NOTES

1. Controlling dimension: millimeters.



TAPE AND REEL

RTCA DO-160G COMPLIANT PRODUCT



SPECIFICATIONS												
REEL DIA.	TAPE WIDTH	A0	В0	ко	D	E	F	w	P0	P2	Р	tmax
330mm (13")	16mm	6.98 ± 0.10	8.00 ± 0.10	1.66 ± 0.10	1.50 ± 0.10	1.75 ± 0.10	3.50±0.05	16.00 ± 0.30	4.00 ± 0.10	2.00 ± 0.05	8.00 ± 0.10	0.25

NOTES

- 1. Dimensions are in millimeters.
- 2. Surface mount product is taped and reeled in accordance with EIA-481.
- 3. Suffix T13 = 13" Reel 2,500 pieces per 16mm tape.
- 4. Marking on Part marking code (see page 2), date code, logo and polarity band.

ORDERING INFORMATION							
BASE PART NUMBER (xx = Voltage)	LEADFREE SUFFIX	TAPE SUFFIX	REEL SIZE	TUBE QTY			
SM10KWxxA/CA	n/a	-T13	2,500	13"	n/a		
This device is only available in a Lead-Free configuration.							

05468.R8 7/18 Page 5 <u>www.protekdevices.com</u>

COMPANY INFORMATION

RTCA DO-160G COMPLIANT PRODUCT

COMPANY PROFILE

In business more than 20 years, ProTek Devices™ is a privately held semiconductor company. The company offers a product line of overvoltage protection and overcurrent protection components. These include transient voltage suppressor array (TVS arrays) avalanche breakdown diode, steering diode TVS array and electronics SMD chip fuses. These components deliver circuit protection in electronic systems from numerous overvoltage and overcurrent events. They include lightning; electrostatic discharge (ESD); nuclear electromagnetic pulses (NEMP); inductive switching; and electromagnetic interference (EMI) / radio frequency interference (RFI). ProTek Devices also offers LED wafer die for ESD protection and related high frequency products.

CONTACT US

Corporate Headquarters

2929 South Fair Lane Tempe, Arizona 85282 USA

By Telephone

General: 602-431-8101

Sales: & Marketing: 602-414-5109 Customer Service: 602-414-5114 Product Technical Support: 602-414-5107

Bv Fax

General: 602-431-2288

By E-mail:

Asia Sales: <u>asiasales@protekdevices.com</u>
Europe Sales: <u>europesales@protekdevices.com</u>
U.S. Sales: <u>ussales@protekdevices.com</u>
Distributor Sales: <u>distysales@protekdevices.com</u>

Distributor Sales: distributor Sales: distysales@protekdevices.com
Customer Service: service@protekdevices.com
Technical Support: support@protekdevices.com

ProTek Devices (Asia Pacific) Pte. Ltd.

8 Ubi Road 2, #06-19

Zervex

Singapore - 408538 Tel: +65-67488312 Fax: +65-67488313

Web

www.protekdevices.com

COPYRIGHT © ProTek Devices 2014 - This literature is subject to all applicable copyright laws and is not for resale in any manner.

SPECIFICATIONS: ProTek reserves the right to change the electrical and or mechanical characteristics described herein without notice

DESIGN CHANGES: ProTek reserves the right to discontinue product lines without notice and that the final judgement concerning selection and specifications is the buyer's and that in furnishing engineering and technical assistance. ProTek assumes no responsibility with respect to the selection or specifications of such products. ProTek makes no warranty, representation or guarantee regarding the suitability of its products for any particular purpose, nor does ProTek assume any liability arising out of the application or use of any product or circuit and specifically disclaims any and all liability without limitation special, consequential or incidental damages.

LIFE SUPPORT POLICY: ProTek Devices products are not authorized for use in life support systems without written consent from the factory.