

Power Bridge Rectifiers

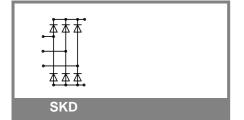
SKD 33

Features

- Glass passivated silicon chips
- Low thermal impedance through use of direct copper bonded aluminum substrate (DCB) base plate
- Blocking voltage up to 1800 V
- Suitable for PCB mounting and wave soldering
- For applications with high vibrations we recommend to fasten the bridge to the pcb with 4 selftapping screw

Typical Applications

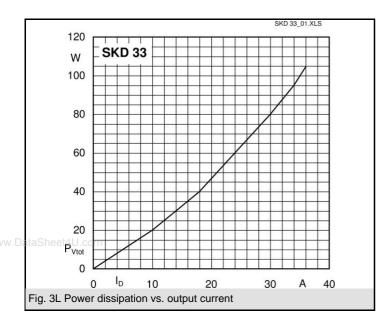
- Three phase rectifiers for power supplies
- Input rectifiers for variable frequency drives
- Rectifiers for DC motor field supplies
- · Battery charger rectifiers
- Freely suspended or mounted on an insulator
- 2) Mounted on a painted metal sheet of min. 250 x 250 x 1 mm
- 3) $T_{solder} = 250 \pm 10 \, ^{\circ}C (10 \, s)$

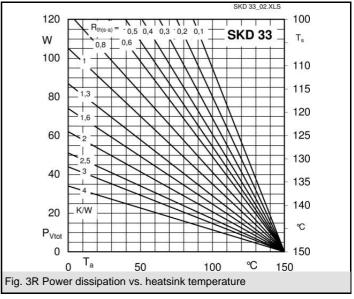


V _{RSM}	V_{RRM}, V_{DRM}	I _D = 33 A (full conduction)
V	V	(T _s = 110 °C)
500	400	SKD 33/04
900	800	SKD 33/08
1300	1200	SKD 33/12
1700	1600	SKD 33/16
1900	1800	SKD 33/18

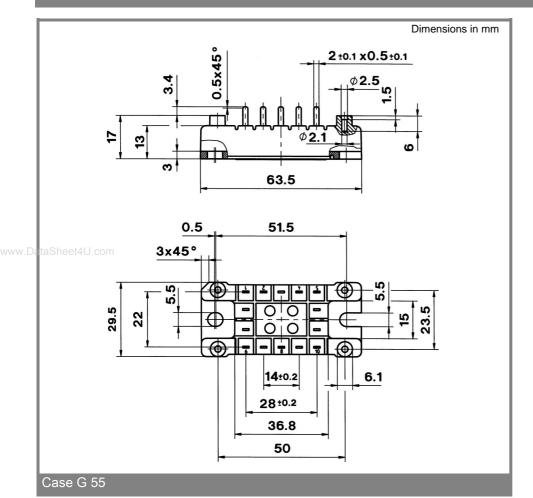
Symbol	Conditions	Values	Units
I _D	T _s = 106 °C	36	Α
_	T _a = 45 °C; isolated ¹⁾	4	Α
	T _a = 45 °C; chassis ²⁾	16	Α
	T _a = 45 °C; P5A/100 (R4A/120)	24 (25)	Α
	T _a = 35 °C; P1A/120F	50	Α
I _{FSM}	T _{vi} = 25 °C; 10 ms	300	Α
	T _{vi} = 150 °C; 10 ms	240	Α
i²t	T _{vi} = 25 °C; 8,3 10 ms	450	A²s
	T _{vj} = 150 °C; 8,3 10 ms	290	A²s
V _F	T _{vi} = 25 °C; I _F = 50 A	max. 1,6	V
$V_{(TO)}$	T _{vi} = 150 °C	max. 0,8	V
r _T	T _{vi} = 150 °C	max. 18	mΩ
I_{RD}	T_{vj}^{3} = 25 °C; V_{DD} = V_{DRM} ; V_{RD} = V_{RRM}	max. 0,2	mA
	$T_{vj} = 150 ^{\circ}\text{C}; V_{RD} = V_{RRM}$	4	mA
R	per diode	2,5	K/W
$R_{th(j-s)}$	total	0,417	K/W
$R_{th(j-a)}$	isolated 1)	15,02	K/W
tn(j-a)	chassis ²⁾	3,02	K/W
T_{vi}		- 40 + 150	°C
T _{stg}		- 40 + 125 ³⁾	°C
V _{isol}	a. c. 50 Hz; r.m.s.; 1 s / 1 min.	3600 (3000)	V
M _s	to heatsink	2 ± 15 %	Nm
Mt			
а		5 * 9,81	m/s²
m		30	g
Case		G 55	

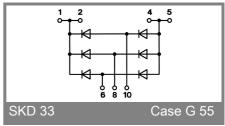
SKD 33





SKD 33





This technical information specifies semiconductor devices but promises no characteristics. No warranty or guarantee expressed or implied is made regarding delivery, performance or suitability.