

RJK2508DPK

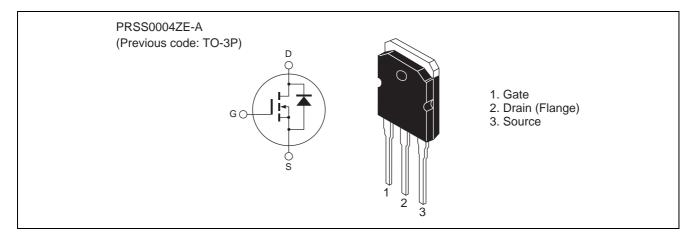
Silicon N Channel MOS FET High Speed Power Switching

REJ03G0508-0200 Rev.2.00 Feb.10.2005

Features

- Low on-resistance
- Low leakage current
- High speed switching

Outline



Absolute Maximum Ratings

 $(Ta = 25^{\circ}C)$

			(1a = 23)
. DataSheet4LL.com. Item	Symbol	Ratings	Unit
Drain to Source voltage	V _{DSS}	250	V
Gate to Source voltage	V _{GSS}	±30	V
Drain current	I _D	50	Α
Drain peak current	I _{D (pulse)} Note1	100	A
Body-Drain diode reverse Drain current	I _{DR}	50	A
Body-Drain diode reverse Drain peak current	I _{DR (pulse)} Note1	100	A
Avalanche current	I _{AP} Note3	17	Α
Avalanche energy	E _{AR} Note3	18.0	mJ
Channel dissipation	Pch Note2	150	W
Channel to case thermal impedance	θch-c	0.833	°C/W
Channel temperature	Tch	150	°C
Storage temperature	Tstg	-55 to +150	°C

Notes: 1. PW \leq 10 μ s, duty cycle \leq 1%

2. Value at $Tc = 25^{\circ}C$

3. STch = 25° C, Tch $\leq 150^{\circ}$ C

Electrical Characteristics

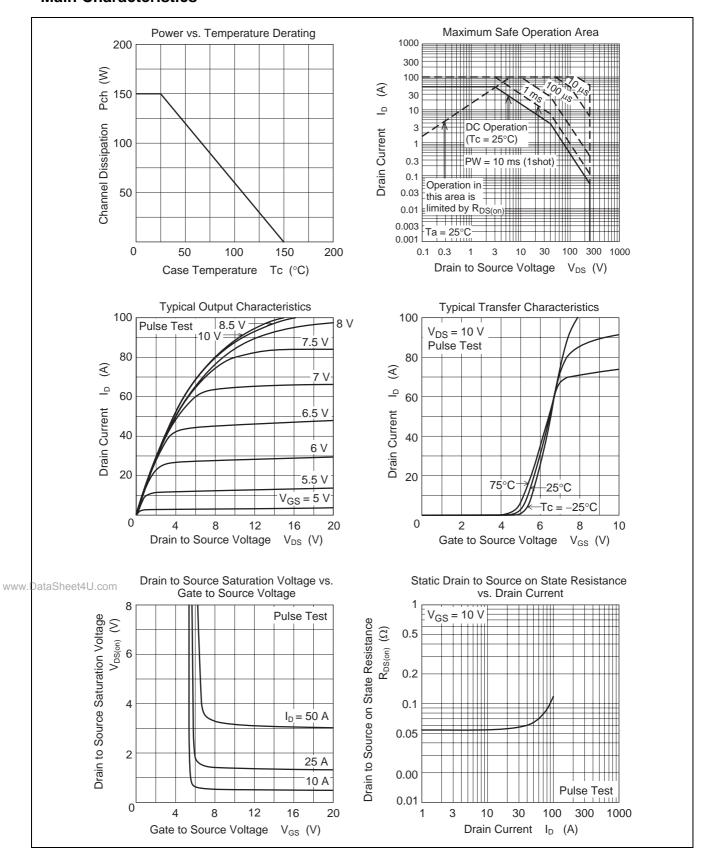
 $(Ta = 25^{\circ}C)$

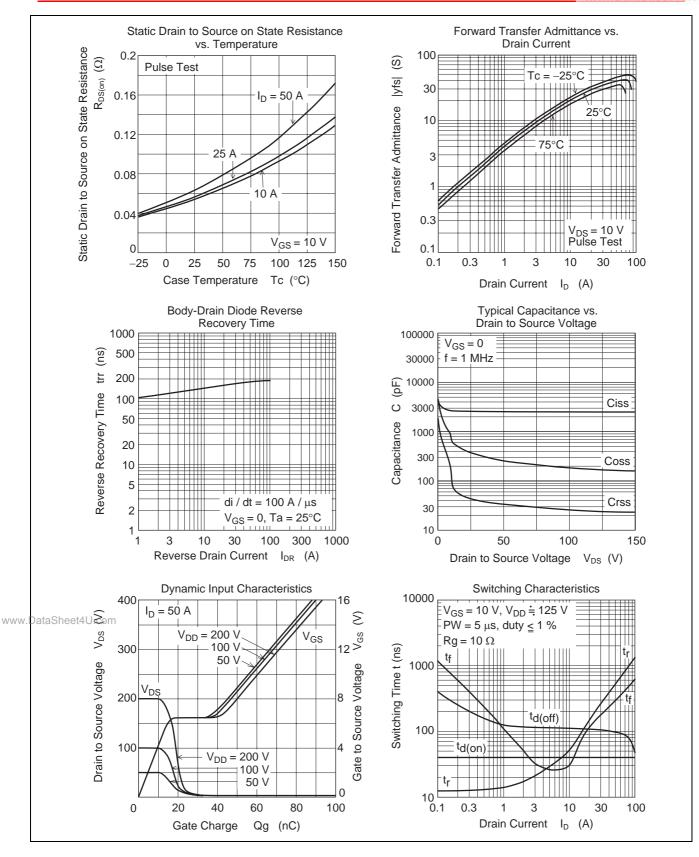
Item	Symbol	Min	Тур	Max	Unit	Test conditions
Drain to Source breakdown voltage	$V_{(BR)DSS}$	250		_	V	$I_D = 10 \text{ mA}, V_{GS} = 0$
Zero Gate voltage Drain current	I _{DSS}	_	_	1	μΑ	$V_{DS} = 250 \text{ V}, V_{GS} = 0$
Gate to Source leak current	I _{GSS}	_	_	±0.1	μΑ	$V_{GS} = \pm 30 \text{ V}, V_{DS} = 0$
Gate to Source cutoff voltage	$V_{GS(off)}$	3.0	_	4.5	V	$V_{DS} = 10 \text{ V}, I_{D} = 1 \text{ mA}$
Forward transfer admittance	yfs	19	32	_	S	$I_D = 25 \text{ A}, V_{DS} = 10 \text{ V}^{\text{Note4}}$
Static Drain to Source on state resistance	R _{DS(on)}	_	0.056	0.064	Ω	$I_D = 25 \text{ A}, V_{GS} = 10 \text{ V}^{Note4}$
Input capacitance	Ciss		2600		pF	V _{DS} = 25 V
· · · ·						
Output capacitance	Coss		370	_	pF	$V_{GS} = 0$
Reverse transfer capacitance	Crss	_	43	_	pF	f = 1 MHz
Turn-on delay time	t _{d(on)}	_	40	_	ns	I _D = 25 A
Rise time	t _r	_	210	_	ns	V _{GS} = 10 V
Turn-off delay time	$t_{d(off)}$	_	110	_	ns	$R_L = 5 \Omega$
Fall time	t _f	_	145	_	ns	$Rg = 10 \Omega$
Total Gate charge	Qg	_	60	_	nC	V _{DD} = 200 V
Gate to Source charge	Qgs	_	15	_	nC	V _{GS} = 10 V
Gate to Drain charge	Qgd	_	26	_	nC	I _D = 50 A
Body-Drain diode forward voltage	V_{DF}	_	1.0	1.5	V	$I_F = 50 \text{ A}, V_{GS} = 0^{\text{Note4}}$
Body-Drain diode reverse recovery time	trr	_	180	_	ns	$I_F = 50 \text{ A}, V_{GS} = 0$
Body-Drain diode reverse recovery charge	Qrr	_	1.2	_	μС	diF/dt = 100 A/μs

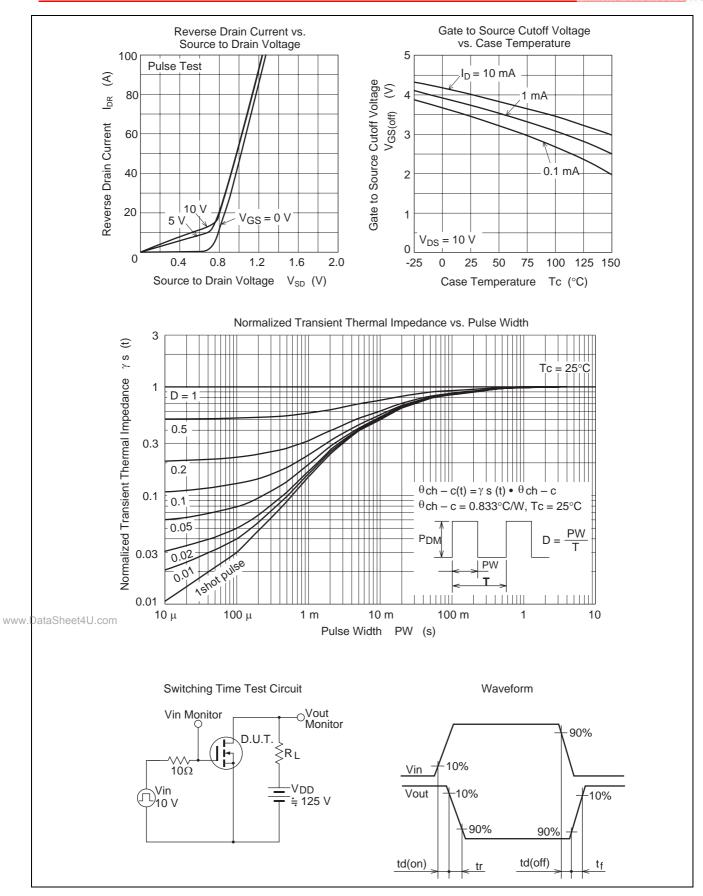
Notes: 4. Pulse test

www.DataSheet4U.com

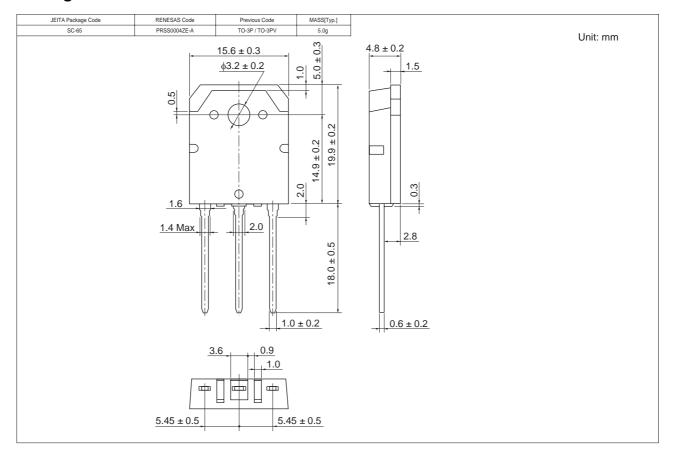
Main Characteristics







Package Dimensions



Ordering Information

Part Name	Quantity	Shipping Container
RJK2508DPK-E	30 pcs	Plastic magazine

Note: For some grades, production may be terminated. Please contact the Renesas sales office to check the state of production before ordering the product.

www.DataSheet4U.com

Renesas Technology Corp. Sales Strategic Planning Div. Nippon Bldg., 2-6-2, Ohte-machi, Chiyoda-ku, Tokyo 100-0004, Japan

Keep safety first in your circuit designs!

eep safety first in your circuit designs:

Renesas Technology Corp. puts the maximum effort into making semiconductor products better and more reliable, but there is always the possibility that trouble may occur with them. Trouble with semiconductors may lead to personal injury, fire or property damage.

Remember to give due consideration to safety when making your circuit designs, with appropriate measures such as (i) placement of substitutive, auxiliary circuits, (ii) use of nonflammable material or (iii) prevention against any malfunction or mishap.

- (ii) use of nontrammaple material of (iii) prevention against any maintention or misnap.

 Notes regarding these materials are intended as a reference to assist our customers in the selection of the Renesas Technology Corp. product best suited to the customer's application; they do not convey any license under any intellectual property rights, or any other rights, belonging to Renesas Technology Corp. or a third party.

 Renesas Technology Corp. assumes no responsibility for any damage, or infringement of any third-party's rights, originating in the use of any product data, diagrams, charts, programs, algorithms, or circuit application examples contained in these materials.

 All information contained in these materials, including product data, diagrams, charts, programs and algorithms represents information on products at the time of publication of these materials, and are subject to change by Renesas Technology Corp. without notice due to product improvements or other reasons. It is therefore recommended that customers contact Renesas Technology Corp. or an authorized Renesas Technology Corp. product distributor for the latest product information before purchasing a product listed herein.

 The information described here may contain technical inaccuracies or typographical errors.

 Renesas Technology Corp. assumes no responsibility for any damage, liability, or other loss rising from these inaccuracies or errors.

 Please also pay attention to information published by Renesas Technology Corp. by various means, including the Renesas Technology Corp. Semiconductor home page (http://www.renesas.com).

 4. When using any or all of the information contained in these materials, including product data, diagrams, charts, programs, and algorithms, please be sure to evaluate all information as a total system before making a final decision on the applicability of the information and products. Renesas Technology Corp. assumes no responsibility for any damage, liability or other loss resulting from the information contained here

- use.

 6. The prior written approval of Renesas Technology Corp. is necessary to reprint or reproduce in whole or in part these materials.

 7. If these products or technologies are subject to the Japanese export control restrictions, they must be exported under a license from the Japanese government and cannot be imported into a country other than the approved destination.

 Any diversion or reexport contrary to the export control laws and regulations of Japan and/or the country of destination is prohibited.

 8. Please contact Renesas Technology Corp. for further details on these materials or the products contained therein.

www.DataSheet4U.com



http://www.renesas.com

Refer to "http://www.renesas.com/en/network" for the latest and detailed information.

RENESAS SALES OFFICES

Renesas Technology America, Inc. 450 Holger Way, San Jose, CA 95134-1368, U.S.A Tel: <1> (408) 382-7500, Fax: <1> (408) 382-7501

Renesas Technology Europe Limited
Dukes Meadow, Millboard Road, Bourne End, Buckinghamshire, SL8 5FH, U.K. Tel: <44> (1628) 585-100, Fax: <44> (1628) 585-900

Renesas Technology Hong Kong Ltd.
7th Floor, North Tower, World Finance Centre, Harbour City, 1 Canton Road, Tsimshatsui, Kowloon, Hong Kong Tel: <852> 2265-6688, Fax: <852> 2730-6071

Renesas Technology Taiwan Co., Ltd. 10th Floor, No.99, Fushing North Road, Taipei, Taiwan Tel: <886> (2) 2715-2888, Fax: <886> (2) 2713-2999

Renesas Technology (Shanghai) Co., Ltd. Unit2607 Ruijing Building, No.205 Maoming Road (S), Shanghai 200020, China Tel: <86> (21) 6472-1001, Fax: <86> (21) 6415-2952

Renesas Technology Singapore Pte. Ltd.

1 Harbour Front Avenue, #06-10, Keppel Bay Tower, Singapore 098632
Tel: <65> 6213-0200, Fax: <65> 6278-8001