

www.vishay.com

Vishay Sfernice

Precision Linear Transducers, Conductive Plastic, up to 450 mm



The 110 L is a compact, robust, easily mounted precision industrial motion transducer.

FEATURES

- Large measurement range
- High accuracy ± 1 % down to ± 0.05 %



- Essentially infinite resolution
- · Easy mounting
- Material categorization: for definitions of compliance please see <u>www.vishay.com/doc?99912</u>

QUICK REFERENCE DATA					
Sensor type LINEAR, conductive plastic					
Output type	Connector				
Market appliance	Industrial				
Dimensions	$L \times 18 \text{ mm} \times 41 \text{ mm} \text{ (with } L = TET + 47 \text{ mm)}$				

ELECTRICAL SPECIFICATIONS					
Theoretical electrical travel (TET) = E	25 mm to 450 mm in increments of 25 mm				
Independent linearity (over TET) on request	\leq ± 1 % \leq ± 0.1 % \leq ± 0.05 % for E \geq 100 mm				
Actual electrical travel (AET)	See electrical connections table 1				
Repeatability	≤ 0.01 %				
Ohmic values (R _T)	From 400 Ω/cm to 2 kΩ/cm				
Resistance tolerance at 20 °C	± 20 %				
Maximum power rating	0.05 W/cm at 70 °C, 0 W at 125 °C				
Wiper current	Recommended: a few µA - 1 mA max. (continuous)				
Load resistance	Minimum 10 ³ x R _T				
Insulation resistance	\geq 1000 M Ω , 500 V _{DC}				
Dielectric strength	≥ 750 V _{RMS} , 50 Hz				

MECHANICAL SPECIFICATIONS						
Mechanical travel	TET + 6 mm min.					
Housing	Anodized aluminum					
Operating force	5 N typical					
Shaft (free rotation)	Stainless steel					
Termination on request	Connector: 723 series by cable					
Wiper	Precious metal multifinger					
Mounting	Movable brackets					

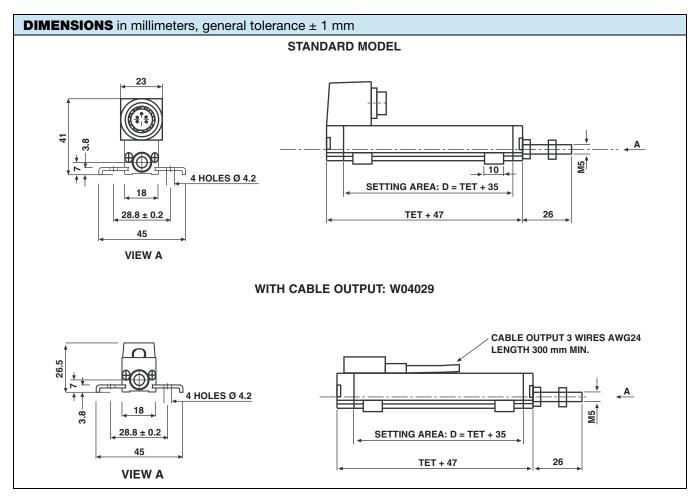
PERFORMANCE					
Operating life	40 million cycles typical/1 Hz/T° = 20 °C ± 5 °C/80 % TET				
Temperature range	-55 °C to +125 °C				
Mechanical shocks on 3 axes	50 g - 11 ms - half sine				
Sine vibration on 3 axes	1.5 mm peak to peak or 15 g - 10 Hz - 2000 Hz				
Speed (max.)	8 m/s for f < 2 Hz; 3 m/s for f < 5 Hz				

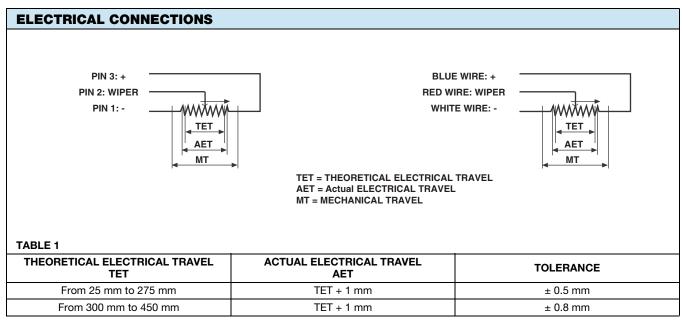
Note

• Nothing stated herein shall be construed as a guarantee of quality or durability.









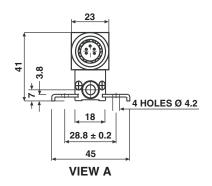


www.vishay.com

Vishay Sfernice

OPTION: SPRING LOADED SHAFT DIMENSIONS in millimeters, general tolerance ± 1 mm

110L WITH SPRING LOADED SHAFT: W04030



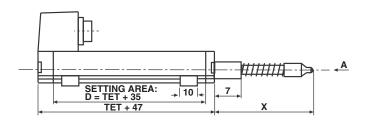
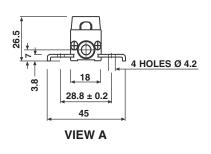
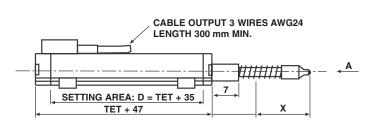


TABLE 2

MODEL	Х
110 L1	75
110 L2	112
110 L3	150
110 L4	188

110L WITH CABLE OUTPUT AND SPRING LOADED SHAFT: W04031





Vishay Sfernice

1) FEMALE CONNECTOR Vishay's Reference: 328870 2) SPECIAL BALL JOINT Vishay's reference: 323654 RADIAL CLEARANCE IN X AND Y ± 1.2 mm ANGULAR CLEARANCE ± 15° ANGULAR CLEARANCE ± 15° CLEARANCE 3

ORDERING INFORMATION/DESCRIPTION							
REC	110	L	3	D	103	W	e.
SERIES	MODEL	NUMBER OF TRACKS	THEORETICAL ELECTRICAL TRAVEL	LINEARITY	OHMIC VALUE	MODIFICATIONS	LEAD FINISH
		L = 1 track	Times 25 mm	A: ± 1 % D: ± 0.1 % E: ± 0.05 %	First 2 digits are significant numbers 3 rd digit indicates number of zeros	Special feature code number	

SAP PART NUMBERING GUIDELINES						
RE	110 L	3	D	103	W	
SERIES	MODEL	TET	LINEARITY	OHMIC VALUE	SPECIAL FEATURES	



Legal Disclaimer Notice

Vishay

Disclaimer

ALL PRODUCT, PRODUCT SPECIFICATIONS AND DATA ARE SUBJECT TO CHANGE WITHOUT NOTICE TO IMPROVE RELIABILITY, FUNCTION OR DESIGN OR OTHERWISE.

Vishay Intertechnology, Inc., its affiliates, agents, and employees, and all persons acting on its or their behalf (collectively, "Vishay"), disclaim any and all liability for any errors, inaccuracies or incompleteness contained in any datasheet or in any other disclosure relating to any product.

Vishay makes no warranty, representation or guarantee regarding the suitability of the products for any particular purpose or the continuing production of any product. To the maximum extent permitted by applicable law, Vishay disclaims (i) any and all liability arising out of the application or use of any product, (ii) any and all liability, including without limitation special, consequential or incidental damages, and (iii) any and all implied warranties, including warranties of fitness for particular purpose, non-infringement and merchantability.

Statements regarding the suitability of products for certain types of applications are based on Vishay's knowledge of typical requirements that are often placed on Vishay products in generic applications. Such statements are not binding statements about the suitability of products for a particular application. It is the customer's responsibility to validate that a particular product with the properties described in the product specification is suitable for use in a particular application. Parameters provided in datasheets and / or specifications may vary in different applications and performance may vary over time. All operating parameters, including typical parameters, must be validated for each customer application by the customer's technical experts. Product specifications do not expand or otherwise modify Vishay's terms and conditions of purchase, including but not limited to the warranty expressed therein.

Except as expressly indicated in writing, Vishay products are not designed for use in medical, life-saving, or life-sustaining applications or for any other application in which the failure of the Vishay product could result in personal injury or death. Customers using or selling Vishay products not expressly indicated for use in such applications do so at their own risk. Please contact authorized Vishay personnel to obtain written terms and conditions regarding products designed for such applications.

No license, express or implied, by estoppel or otherwise, to any intellectual property rights is granted by this document or by any conduct of Vishay. Product names and markings noted herein may be trademarks of their respective owners.