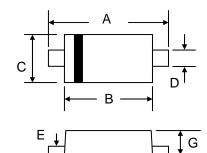


## SURFACE MOUNT SCHOTTKY BARRIER DIODE



### **Features**

- Low Turn-On Voltage
- Fast Switching Speed
- PN Junction Guard Ring for Transient and ESD Protection
- For General Purpose Switching Applications
- Plastic Material UL Recognition Flammability Classification 94V-0



SOD-523				
Dim	Min	Max		
Α	1.50	1.70		
В	1.10	1.30		
С	0.70	0.90		
D	0.30 Typical			
E	0.10 Typical			
G	0.50	0.70		
L	0.15 0.25			
All Dimensions in mm				

## **Mechanical Data**

Case: SOD-523, Molded Plastic

 Terminals: Plated Leads Solderable per MIL-STD-202, Method 208

Polarity: Cathode Band

Weight: 0.002 grams (approx.)

Marking: B

Lead Free: For RoHS / Lead Free Version,
Add "-LF" Suffix to Part Number, See Page 4

## Maximum Ratings @TA=25°C unless otherwise specified

Characteristic	Symbol	Value	Unit
Peak Repetitive Reverse Voltage Working Peak Reverse Voltage DC Blocking Voltage	VRRM VRWM VR	30	V
Average Rectified Output Current	lo	200	mA
Non-Repetitive Peak Forward Surge Current, 60Hz	IFSM	1.0	Α
Operating and Storage Temperature Range	ТЈ, Тѕтс	-40 to +125	°C

### **Thermal Characteristics**

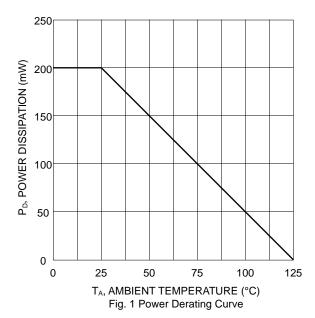
Characteristic	Symbol	Value	Unit
Power Dissipation (Note 1)	PD	200	mW
Thermal Resistance, Junction to Ambient (Note 1)	R JA	635	°C/W

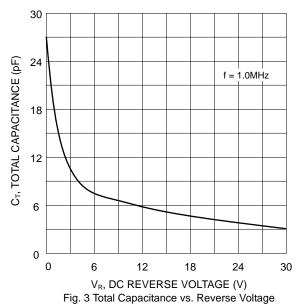
Note: 1. Mounted on FR-4 PC board with minimum recommended pad layout.

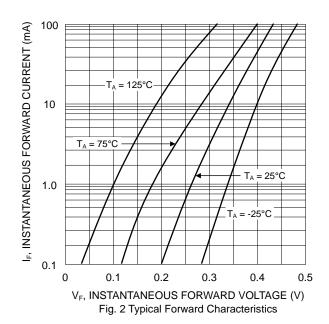


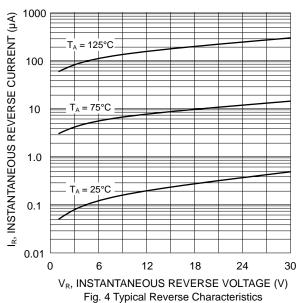
# $\textbf{Electrical Characteristics} \ @\textit{T}_{A} = 25 ^{\circ} \textit{C unless otherwise specified}$

Characteristic		Symbol	Min.	Тур.	Max.	Unit
Forward Voltage Drop	@ IF = 200mA	VF			0.6	V
Reverse Leakage Current	@ VR = 10V	lr			1.0	μA





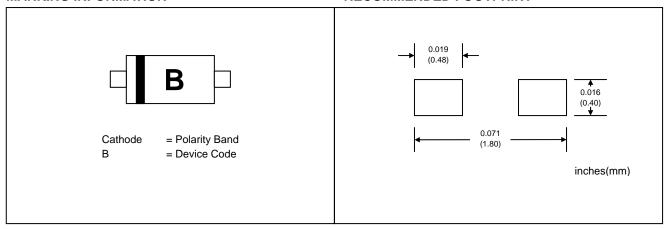






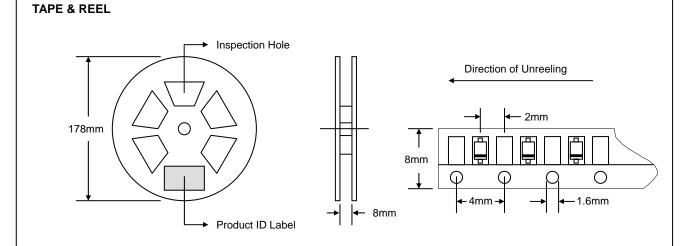
## **MARKING INFORMATION**

## RECOMMENDED FOOTPRINT



### **PACKAGING INFORMATION**





Reel Diameter (mm)	Quantity (PCS)	Inner Box Size L x W x H (mm)	Quantity (PCS)	Carton Size L x W x H (mm)	Quantity (PCS)	Approx. Gross Weight (KG)
178	3,000	187 x 187 x 65	15,000	390 x 240 x 420	150,000	7.0

Note: 1. Anti-static plastic reel, white, water clear or blue color. Inspection hole might be varied in different alignment.

- 2. Components are packed in accordance with EIA standard 481-1 and 481-2.
- 3. Components are dispensed in every other cavity of the tape.



#### **ORDERING INFORMATION**

Product No. Package Type		Shipping Quantity		
RB520S-30-T1	SOD-523	3000/Tape & Reel		

- Shipping quantity given is for minimum packing quantity only. For minimum order quantity, please consult the Sales Department.
- To order RoHS / Lead Free version (with Lead Free finish), add "-LF" suffix to part number above. For example, RB520S-30-T1-LF.

WON-TOP ELECTRONICS and are registered trademarks of Won-Top Electronics Co., Ltd (WTE). WTE has checked all information carefully and believes it to be correct and accurate. However, WTE cannot assume any responsibility for inaccuracies. Furthermore, this information does not give the purchaser of semiconductor devices any license under patent rights to manufacturer. WTE reserves the right to change any or all information herein without further notice.

**WARNING**: DO NOT USE IN LIFE SUPPORT EQUIPMENT. WTE power semiconductor products are not authorized for use as critical components in life support devices or systems without the express written approval.

Won-Top Electronics Co., Ltd. No. 44 Yu Kang North 3rd Road,

Chine Chen Dist., Kaohsiung 806, Taiwan **Phone:** 886-7-822-5408 or 886-7-822-5410

Fax: 886-7-822-5417 Email: sales@wontop.com Internet: http://www.wontop.com

We power your everyday.