Note: This datasheet may be out of date.

Please download the latest datasheet of PTGL07BD6R8N2B51B0 from the official website of Murata

Manufacturing Co., Ltd.

https://www.murata.com/en-eu/products/productdetail?partno=PTGL07BD6R8N2B51B0

PTGL07BD6R8N2B51B0



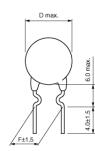


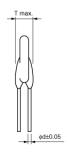




Appearance & Shape











Applications

Limited Usage

Consumer Grade



Packaging Information

Packaging	Specifications	Minimum Order Quantity
В0	Bulk(Bag)	500



Features

- 1. Best suited to meet the requirements of the short-circuit test. Quick response compared with current fuse and resistor and error-free operation are assured.
- 2. Small size save board space. Capable of being mounted anywhere because replacement is not required.
- 3. Actuates by excessive current during the short-circuit test to restrain abnormal heat generation in other circuit components and printed boards.

This state will be maintained until the abnormal state is removed or power is turned off to reset the "POSISTOR" to the original state. Surface temperature of "POSISTOR" is kept low, below a certain value, during the actuation.

4. Non-contact design leads to long life and no noise.

Durable and strong against mechanical vibration and shock because it is a solid element.

1 of 3

Attention

1. This datasheet is downloaded from the website of Murata Manufacturing Co., Ltd. Therefore, it's specifications are subject to change or our products in it may be discontinued without advance notice. Please check with our sales representatives or product engineers before ordering.

2. This datasheet has only typical specifications because there is no space for detailed specifications.

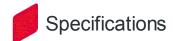
Therefore, please review our product specifications or consult the approval sheet for product specifications before ordering



URL: https://www.murata.com/

Last updated : 2019/04/21

PTGL07BD6R8N2B51B0



Max. Voltage	24V
Hold Current	90mA
Measure Condition of Hold Current	(at +60°C)
Hold Current (2)	139mA
Measure Condition of Hold Current (2)	(at +25°C)
Trip Current	296mA
Measure Condition of Trip Current	(at +25°C)
Trip Current(2)	370mA
Measure Condition of Trip Current(2)	(at -10°C)
Max. Current	2A
Resistance (25°C)	6.8Ω
Resistance Value Tolerance (at 25°C)	±30%
Power Consumption(typ)	1W
Operating Temperature Range	-10°C to 60°C
D: Outer Dimension	7.4mm
Thickness	4mm
F: Lead Space	5mm

d: Lead Diameter	0.6mm
Shape	Lead
Mass	0.3g

2 of 3

Attention

1. This datasheet is downloaded from the website of Murata Manufacturing Co., Ltd. Therefore, it's specifications are subject to change or our products in it may be discontinued without advance notice. Please check with our sales representatives or product engineers before ordering. 2.This datasheet has only typical specifications because there is no space for detailed specifications.

Therefore, please review our product specifications or consult the approval sheet for product specifications before ordering

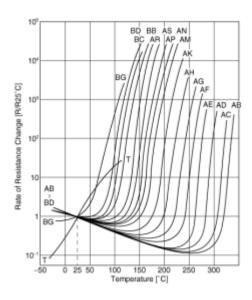


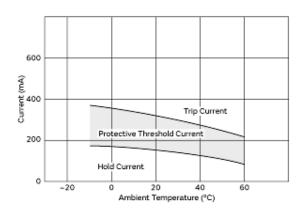
URL: https://www.murata.com/

Last updated : 2019/04/21

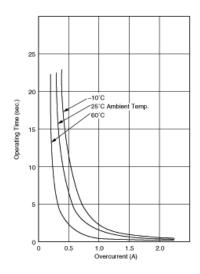
PTGL07BD6R8N2B51B0







Resistance-Temperature Charac.



Protective Threshold Current Range

Operating Time (Typical Curve)

3 of 3

Attention

1. This datasheet is downloaded from the website of Murata Manufacturing Co., Ltd. Therefore, it's specifications are subject to change or our products in it may be discontinued without advance notice. Please check with our sales representatives or product engineers before ordering. 2.This datasheet has only typical specifications because there is no space for detailed specifications.

Therefore, please review our product specifications or consult the approval sheet for product specifications before ordering

