ULTRA LOW CAPACITANCE TVS ARRAY



DESCRIPTION

The PLR3311 is an ultra low capacitance transient voltage suppressor array, designed to protect computing applications from the damaging effects of Electrostatic Discharge and Electrical Fast Transients.

The PLR3311 meets IEC 61000-4-2 (ESD) and IEC 61000-4-4 (EFT) requirements. At higher operating frequencies or faster edge rates, insertion loss and signal integrity are a major concern. This device offers an ultra low capacitance and low leakage current in a miniature DFN-2-0402 package.

FEATURES

- Compatible with IEC 61000-4-2 (ESD): Air 15kV, Contact 8kV
- Compatible with IEC 61000-4-4 (EFT)
- Compatible with IEC 61000-4-5 (Surge)
- 40 Watts Peak Pulse Power per Line (tp = 8/20μs)
- ESD Protection
- Low Clamping Voltage
- · Protects One Bidirectional Line
- Ultra Low Capacitance: 5pF (Typical)
- · RoHS Compliant
- REACH Compliant

MECHANICAL CHARACTERISTICS

- Molded JEDEC DFN-2-0402 Package
- Approximate Weight: 2 milligrams
- Lead-Free Pure-Tin Plating (Annealed)
- Solder Reflow Temperature:
 - Pure-Tin Sn, 100: 260-270°C
- 8mm Tape and Reel Per EIA Standard 481
- Flammability Rating UL 94V-0

APPLICATIONS

- Ethernet 10/100Base T
- FireWire
- Keypads
- · Dektops and Laptops
- Portable Electronics
- Moblie Phones & Accessories

PIN CONFIGURATION

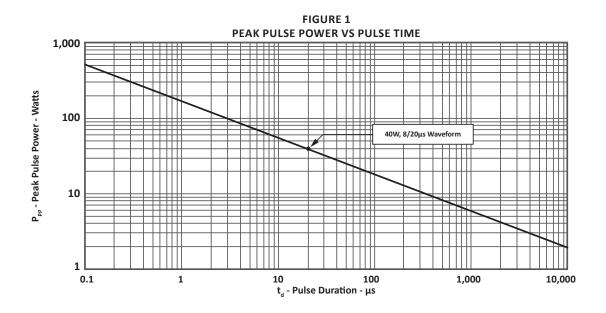


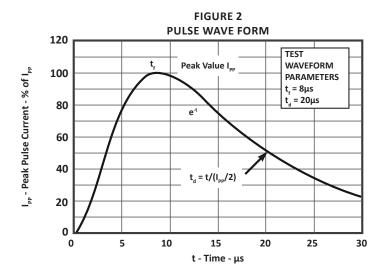
TYPICAL DEVICE CHARACTERISTICS

MAXIMUM RATINGS @ 25°C Unless Otherwise Specified								
PARAMETER	SYMBOL	VALUE	UNITS					
Peak Pulse Power (tp = 8/20μs) - See Figure 1	P _{pp}	40	Watts					
Operating Temperature	T _A	-55 to 150	°C					
Storage Temperature	T _{stg}	-55 to 150	°C					

ELECTRICAL CHARACTERISTICS PER LINE @ 25°C Unless Otherwise Specified										
PART NUMBER	DEVICE MARKING	RATED STAND-OFF VOLTAGE	MAXIMUM BREAKDOWN VOLTAGE	MINIMUM SNAP-BACK VOLTAGE	MAXIMUM CLAMPING VOLTAGE (Fig. 2)	MAXIMUM CLAMPING VOLTAGE (Fig. 2)	MAXIMUM LEAKAGE CURRENT	TYPICAL CAPACITANCE		
		V _{wM} VOLTS	@ 50mA V _(BR) VOLTS	@ 50mA V _{SB} VOLTS	@I _p = 1A V _c VOLTS	@ 8/20μS V _c @ Ι _թ ,	@V _{wм} Ι _D μΑ	@0V, 1MHz C _, pF		
PLR3311	3	3.3	4.5	3.3	6.54	8.0V @ 5.0A	0.05	5		

TYPICAL DEVICE CHARACTERISTICS





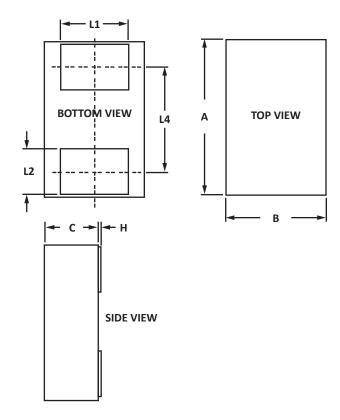


DFN-2-0402 PACKAGE INFORMATION

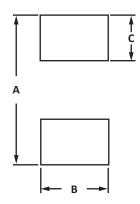
OUTLINE DIMENSIONS								
DIM	MILLIN	IETERS	INCHES					
	MIN	MAX	MIN	MAX				
А	0.914	1.06	0.036	0.042				
В	0.533	0.660	0.021	0.026				
С	0.553	0.635	0.021	0.025				
Н	0~0.10	0~0.10	0~0.004	0~0.004				
L1	0.254	0.355	0.010	0.014				
L2	0.279	0.406	0.011	0.016				
L4	0.660) BSC	0.026	5 BSC				

NOTES

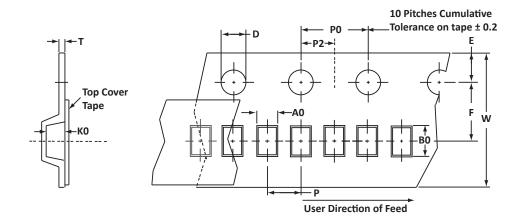
- 1. Dimensioning and tolerances per ANSI Y14.M, 1985.
- 2. Controlling dimension: inches.
- 3. Dimensions are exclusive of mold flash and metal burrs.



PAD LAYOUT DIMENSIONS								
DINA	MILLIN	IETERS	INCHES					
DIM	MIN	MAX	MIN	MAX				
Α	1.39	1.60	0.055	0.063				
В	0.457	0.558	0.018	0.022				
С	0.558 0.660		0.022	0.026				
NOTES								



TAPE AND REEL



SPECIFICATIONS												
REEL DIA.	TAPE WIDTH	A0	В0	ко	D	E	F	w	P0	P2	Р	tmax
178mm (7")	8mm	0.70 ± 0.05	1.15 ± 0.10	0.56 ± 0.05	1.55 ± 0.10	1.75 ± 0.10	3.50 ± 0.05	8.00 ± 0.30	4.00 ± 0.10	2.00 ± 0.05	2.00 ± 0.05	0.25

NOTES

- 1. Dimensions are in millimeters.
- 2. Surface mount product is taped and reeled in accordance with EIA-481.
- 3. Suffix T710 = 7" Reel 10,000 pieces per 8mm tape.
- 4. Marking on Part marking code (see page 2).

ORDERING INFORMATION									
BASE PART NUMBER	LEADFREE SUFFIX	QTY/REEL	REEL SIZE	TUBE QTY					
PLR3311	n/a	-T710	10,000	7"	n/a				
This device is only available in a Lead-Free configuration.									



COMPANY INFORMATION

COMPANY PROFILE

In business more than 25 years, ProTek Devices™ is a privately held semiconductor company. The company offers a product line of overvoltage protection and overcurrent protection components. These include transient voltage suppressor array (TVS arrays) avalanche breakdown diode, steering diode TVS array and electronics SMD chip fuses. These components deliver circuit protection in electronic systems from numerous overvoltage and overcurrent events. They include lightning; electrostatic discharge (ESD); nuclear electromagnetic pulses (NEMP); inductive switching; and electromagnetic interference (EMI) / radio frequency interference (RFI). ProTek Devices also offers LED wafer die for ESD protection and related high frequency products. ProTek Devices is ISO 9001:2015 certified.

CONTACT US

Corporate Headquarters

2929 South Fair Lane Tempe, Arizona 85282 USA

By Telephone

General: 602-431-8101

Sales: & Marketing: 602-414-5109 Customer Service: 602-414-5114

Product Technical Support: 602-414-5107

By Fax

General: 602-431-2288

By E-mail:

Asia Sales: asiasales@protekdevices.com
Europe Sales: europesales@protekdevices.com
U.S. Sales: ussales@protekdevices.com

Distributor Sales: distysales@protekdevices.com
Customer Service: service@protekdevices.com
Technical Support: support@protekdevices.com

ProTek Devices (Asia Pacific) Pte. Ltd.

8 Ubi Road 2, #06-19

Zervex

Singapore - 408538 Tel: +65-67488312 Fax: +65-67488313

Web

www.protekdevices.com

COPYRIGHT © ProTek Devices 2013 - This literature is subject to all applicable copyright laws and is not for resale in any manner.

SPECIFICATIONS: ProTek reserves the right to change the electrical and or mechanical characteristics described herein without notice

DESIGN CHANGES: ProTek reserves the right to discontinue product lines without notice and that the final judgement concerning selection and specifications is the buyer's and that in furnishing engineering and technical assistance. ProTek assumes no responsibility with respect to the selection or specifications of such products. ProTek makes no warranty, representation or guarantee regarding the suitability of its products for any particular purpose, nor does ProTek assume any liability arising out of the application or use of any product or circuit and specifically disclaims any and all liability without limitation special, consequential or incidental damages.

LIFE SUPPORT POLICY: ProTek Devices products are not authorized for use in life support systems without written consent from the factory.