

Microminiature Surface Mount Signal Relay

PC303S



FEATURES

- Microminiature design
- .200 inch DIL spacing
- 7.5 millimeter width
- Meets FCC part 68 voltage surge
- Bifurcated contacts for high sensitivity

File # E86876

- Single coil latching available
- Sealed, immersion cleanable
- us

UL/CSA RATINGS

Contact Form	2 Form C DPDT (bifurcated contacts)		
Rated Load	2A at 30 VDC		
Max. Operating Voltage	220 VDC		
Max. Switching Power	60 W		
Minimum Permissible Load	10 micro A, 10 mVDC		

CONTACT DATA

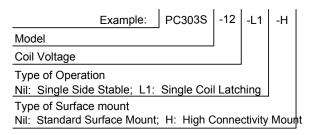
Material		AgPd + Au (Silver Palladium + Gold Plate)	
Initial Contact Resistance		70 mOhm max @ 1mA, 20mV	
Service Life	Mechanical	1 X 10 ⁵ Operations	
	Electrical	1 X 10 ⁸ Operations	

COIL DATA

Туре	Coil Voltage	Resistance ohms <u>+</u> 10%	Must Operate Voltage Max. (VDC)	Release Voltage Or Reset Voltage	Maximum Voltage	Coil Power Consumption mW
Single Side Stable .140 W	3	64.3	2.25	0.3	4.5	140
	5	178	3.75	0.5	7.5	140
	6	257	4.50	0.6	9.0	140
	9	579	6.75	0.9	13.5	140
	12	1028	9.00	1.2	18.0	140
	24	2880	18.0	2.4	36.0	200
Single Coil Latching .100 W	3	90	2.25	-2.25	4.5	100
	5	250	3.75	-3.75	7.5	100
	6	360	4.50	-4.5	9.0	100
	9	810	6.75	-6.75	13.5	100
	12	1440	9.00	-9.00	18.0	100
	24	3840	18.0	-18.0	36.0	150

Note: Custom coil voltages within the ranges shown are available on special order.

ORDERING INFORMATION





3220 Commander Drive, Suite 102, Carrollton, Texas 75006

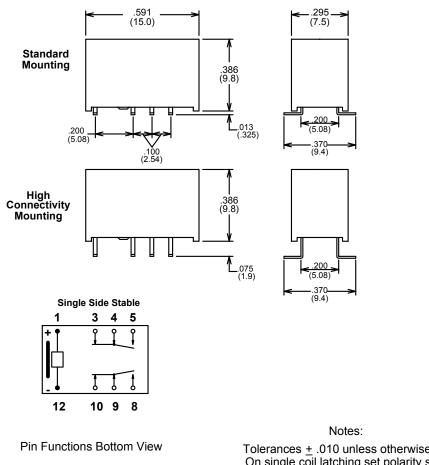
PC303S Rev B 4-6-04

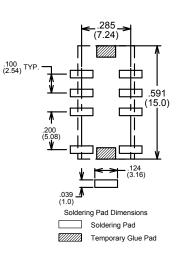
www.DataSheet4U.com Sales: Call Toll Free (888)997-3933 Fax (818) 342-5296 email: pickerwest@sbcglobal.net URL: pickercomponents.com

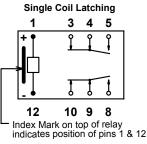
PC303S

Туре	Single Side stable	Single Coil Latching		
Operate Time	Less than 4 ms at nominal coil voltage	N/A		
Set Time	N/A	Less than 4 ms at nominal coil voltage		
Release Time	Less than 4 ms at nominal coil voltage	N/A		
Reset Time	N/A	Less than 4 ms at nominal coil voltage.		
Insulation Resistance	1000 Mmegohms min. at 500 VDC, 50% RH			
Dielectric Strength	2000 V rms, 1 min. between coil and contacts and between adjacent parts 1000 V rms, 1 min. between open contacts			
Surge Strength	2500 V, between coil and contacts (FCC Part 68)			
Capacitance	0.4 pf max. between contacts; 0.2 pf max. between adjacent poles; 0.9 pf max. between coil and contacts			
Shock Resistance	Min 750 m/s ² (75 G)			
Vibration Resistance	10 - 55 Hz; 3.3 mm DA			
Allowable Max. Power Consumption at 20 C	0.4 W			
Ambient Temperature	-40 degrees C to 85 degrees C			
Power Consumption	0.1 to 0.14 W			
Weight	2 grams approx.			

Dimensions in Inches (millimeters) Drawings are 2X actual size







PC303S

Tolerances + .010 unless otherwise noted On single coil latching set polarity shown

Pin Functions Bottom View



3220 Commander Drive, Suite 102, Carrollton, Texas 75006

www.DataSheet4U.com Sales: Call Toll Free (888) 997-3933 Fax (818) 342-5296 email: pickerwest@sbcglobal.net URL: pickercomponents.com

PAGE 2