

LASER DIODE NX7335 Series

1 310 nm InGaAsP MQW-FP LASER DIODE COAXIAL MODULE WITH MONITOR PD FOR OTDR APPLICATION

DESCRIPTION

The NX7335 Series is a 1 310 nm Multiple Quantum Well (MQW) structured Fabry-Perot (FP) laser diode coaxial module with single mode fiber. This module is specified to operate under pulsed condition and designed for light source of Optical Time Domain Reflectometer (OTDR).

FEATURES

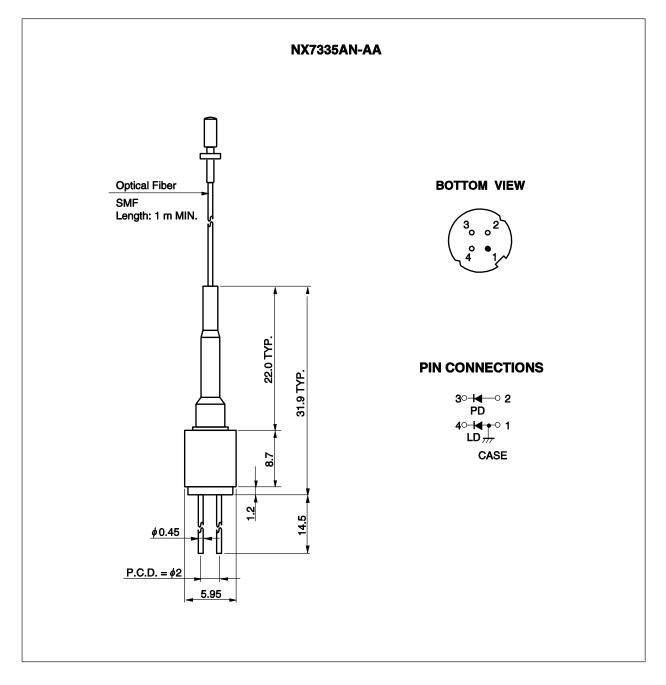
- · High output power
- $P_f = 40 \text{ mW} @ I_{FP} = 200 \text{ mA}^{*1}$ $\lambda c = 1.310 \text{ nm}$
- Long wavelength
- Built-in monitor PD
 - *1 Pulse Conditions: Pulse width (PW) = 10 μ s, Duty = 1%

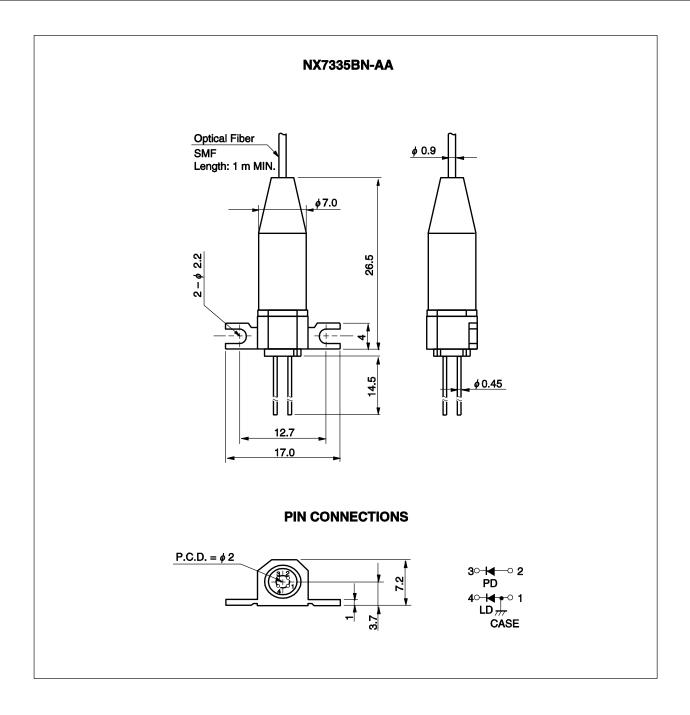


The information in this document is subject to change without notice. Before using this document, please confirm that this is the latest version.



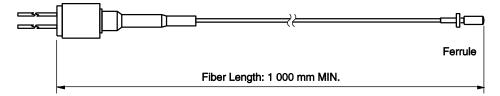
PACKAGE DIMENSIONS (UNIT: mm)





OPTICAL FIBER CHARACTERISTICS

Parameter	Specification	Unit
Mode Field Diameter	9.5±1	μm
Cladding Diameter	125±2	μm
Maximum Cladding Noncircularity	2	%
Maximum Core/Cladding Concentricity	1.6	%
Outer Diameter	0.9±0.1	mm
Cut-off Wavelength	1 140 to 1 280	nm
Minimum Fiber Bending Radius	30	mm
Fiber Length	1 000 MIN.	mm



ORDERING INFORMATION

Part Number	Flange Type		
NX7335AN-AA	without flange		
NX7335BN-AA	flat mount flange		

ABSOLUTE MAXIMUM RATINGS

Parameter	Symbol	Ratings	Unit
Pulsed Forward Current ^{*1}	IFP	300	mA
Reverse Voltage	VR	2.0	V
Reverse Voltage (monitor PD)	Vrm	10	V
Reverse Current (monitor PD)	IFPM	2.0	mA
Operating Case Temperature	Tc	0 to +60	°C
Storage Temperature	Tstg	-40 to +85	°C
Lead Soldering Temperature	Tsld	350 (3 sec.)	°C
Relative Humidity (noncondensing)	RH	85	%

*1 Pulse Condition: Pulse Width (PW) = 10 μ s, Duty = 1%

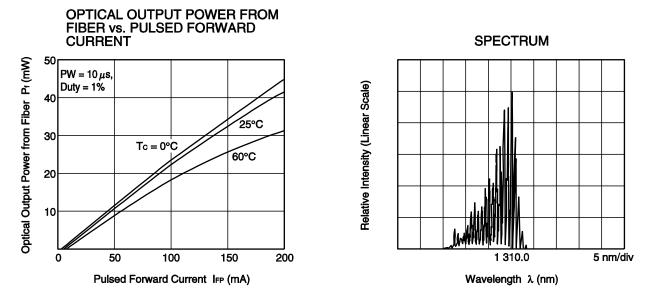
ELECTRO-OPTICAL CHARACTERISTICS (Tc = 25°C)

Parameter	Symbol	Conditions	MIN.	TYP.	MAX.	Unit
Forward Voltage	Vfp	I _{FP} = 200 mA, PW = 10 μs, Duty = 1%			3.5	V
Threshold Current	Ith			8	30	mA
Optical Output Power from Fiber	Pf	IFP = 200 mA, PW = 10 μs, Duty = 1%	20	40		mW
Center Wavelength	λς	RMS (–20 dB), I _{FP} = 200 mA, PW = 10 μs, Duty = 1%	1 290	1 310	1 330	nm
Spectral Width	σ	RMS (–20 dB), IFP = 200 mA, PW = 10 μs, Duty = 1%			10.0	nm
Rise Time	tr	10-90%		0.5	2.0	ns
Fall Time	tr	90-10%		0.5	2.0	ns
Forward Current (CW)	Ifcw	P _{fcw} = 2 mW		15		mA
Monitor Current	Im	$P_{fcw} = 2 \text{ mW}, \text{ V}_{RM} = 2 \text{ V}$	0.05		2	mA

ELECTRO-OPTICAL CHARACTERISTICS (Tc = 0 to +60°C)

Parameter	Symbol	Conditions	MIN.	TYP.	MAX.	Unit
Optical Output Power from Fiber	Pf	IFP = 200 mA, PW = 10 μs, Duty = 1%	10			mW
Center Wavelength	λς	RMS (−20 dB), IFP = 200 mA, PW = 10 µs, Duty = 1%	1 280		1 352	nm
Spectral Width	σ	RMS (-20 dB), IFP = 200 mA, PW = 10 <i>µ</i> s, Duty = 1%			10	nm

TYPICAL CHARACTERISTICS (Tc = 25°C, unless otherwise specified)



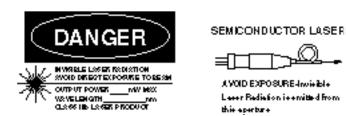
Remark The graphs indicate nominal characteristics.

REFERENCE

Document Name	Document No.
Opto-Electronics Devices Pamphlet	PX10160E

SAFETY INFORMATION ON THIS PRODUCT

Ŋ



Warning Laser Beam	A laser beam is emitted from this diode during operation. The laser beam, visible or invisible, directly or indirectly, may cause injury to the eye or loss of
	eyesight.
	Do not look directly into the laser beam.
	 Avoid exposure to the laser beam, any reflected or collimated beam.
Caution GaAs Products	This product uses gallium arsenide (GaAs). GaAs vapor and powder are hazardous to human health if inhaled or ingested, so please observe the following points.
	• Follow related laws and ordinances when disposing of the product. If there are no applicable laws and/or ordinances, dispose of the product as recommended below.
	 Commission a disposal company able to (with a license to) collect, transport and dispose of materials that contain arsenic and other such industrial waste materials.
	Exclude the product from general industrial waste and household garbage, and ensure that the product is controlled (as industrial waste subject to special control) up until final disposal.
	Do not burn, destroy, cut, crush, or chemically dissolve the product.
	• Do not lick the product or in any way allow it to enter the mouth.
Caution Optical Fiber	A glass-fiber is attached on the product. Handle with care.
Caution Optical Fiber	 When the fiber is broken or damaged, handle carefully to avoid injury from the damaged part or fragments.