

**Green Products** 

# **MURS120 ULTRAFAST RECTIFIERS**

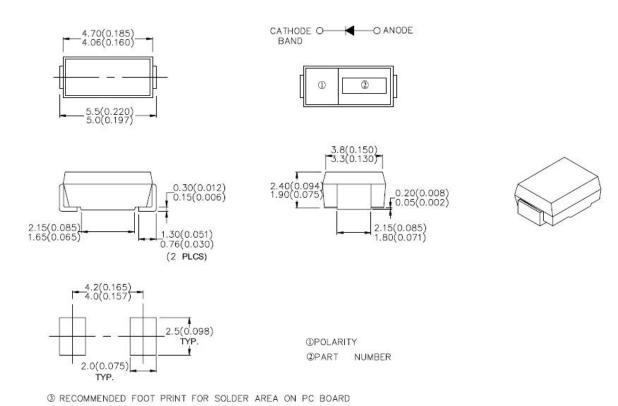
# **Applications:**

- Switching Power Supply
- Power Switching Circuits
- General Purpose

#### Features:

- Ultra-Fast Switching
- High Current Capability
- Low Reverse Leakage Current
- High Surge Current Capability
- Plastic Material has UL Flammability Classification 94V-O
- This is a Pb Free Device
- All SMC parts are traceable to the wafer lot
- · Additional testing can be offered upon request

### Mechanical Dimensions (In mm / Inches) and Marking:

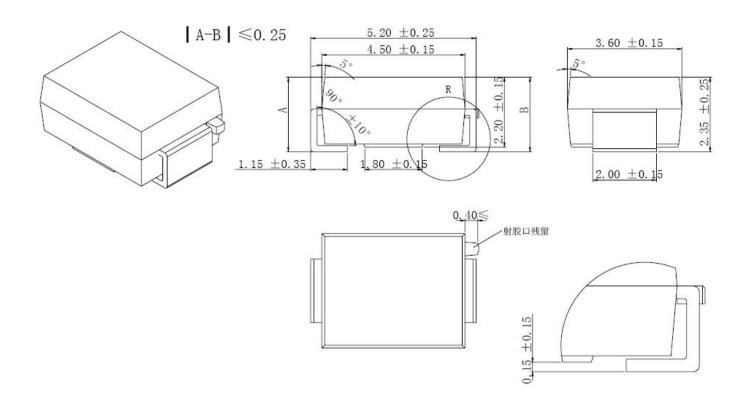


#### **OPTION 1**

- China Germany Korea Singapore United States
  - http://www.smc-diodes.com
    sales@ smc-diodes.com



**Green Products** 



OPTION 2(JK)

**SMB** 

<sup>•</sup> http://www.smc-diodes.com - sales@ smc-diodes.com •



#### **Green Products**

## **Marking Diagram:**



Cautions: Molding resin Epoxy resin UL:94V-0 Where XXXXX is YYWWL

U = Device Type

1 = Forward Current (1A) 20 = Reverse Voltage (200V)

B = Package type

YY = Year WW = Week L = Lot Number

**Ordering Information:** 

Device	Package	Shipping
MURS120	SMB (Pb-Free)	3000pcs/reel

For information on tape and reel specifications, including part orientation and tape sizes, please refer to our Tape and Reel Packaging Specification.

## Maximum Ratings and Electrical Characteristics @T<sub>A</sub>=25°C unless otherwise specified

Single Phase, half wave, 60Hz, resistive or inductive load. For capacitive load, derate current by 20%.

Characteristic	Symbol	MURS120	Unit
Peak Repetitive Reverse Voltage Working Peak Reverse Voltage DC Blocking Voltage	V <sub>RRM</sub> V <sub>RWM</sub> V <sub>R</sub>	200	V
Average Rectified Output Current @T <sub>L</sub> = 75°C	lo	1.0	Α
Non-Repetitive Peak Forward Surge Current 8.3ms Single half sine-wave superimposed on rated load (JEDEC Method)	I <sub>FSM</sub>	40	А
Forward Voltage (Note 1) @I <sub>F</sub> = 1.0A, T <sub>J</sub> =25°C	V <sub>FM1</sub>	0.9	V
Peak Reverse Current @T <sub>A</sub> = 25°C At Rated DC Blocking Voltage @T <sub>A</sub> = 100°C	I <sub>R</sub>	2.0 50	μA
Typical Thermal Resistance Junction to Ambient	R <sub>0JA</sub>	80	K/W
Maximum Reverse Recovery Time (Note 2)	Trr1	25	ns
Operating and Storage Temperature Range	$T_J$ , $T_{STG}$	-55 to +150	°C
Approximate Weight	wt	0.09	g
Case Style	SMB		

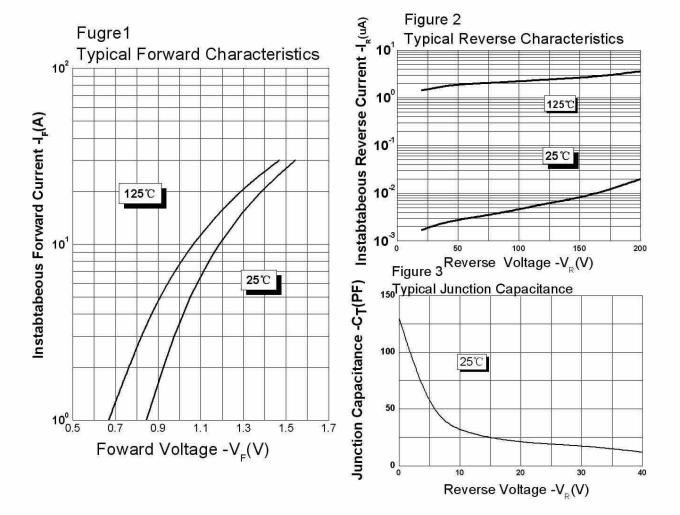
Note: 1. Mounted on P.C. Board with 14mm<sup>2</sup> (0.13mm thick) copper pad.

2. Measured with  $I_F=0.5A$ ;  $I_R=1.0A$ ;  $I_{RR}=0.25A$ 

- China Germany Korea Singapore United States
  - http://www.smc-diodes.com
    sales@ smc-diodes.com







<sup>•</sup> China - Germany - Korea - Singapore - United States •

<sup>•</sup> http://www.smc-diodes.com - sales@ smc-diodes.com •





**Green Products** 

#### DISCLAIMER:

- 1- The information given herein, including the specifications and dimensions, is subject to change without prior notice to improve product characteristics. Before ordering, purchasers are advised to contact the SMC Sangdest Microelectronics (Nanjing) Co., Ltd sales department for the latest version of the datasheet(s).
- 2- In cases where extremely high reliability is required (such as use in nuclear power control, aerospace and aviation, traffic equipment, medical equipment, and safety equipment), safety should be ensured by using semiconductor devices that feature assured safety or by means of users' fail-safe precautions or other arrangement.
- 3- In no event shall SMC Sangdest Microelectronics (Nanjing) Co., Ltd be liable for any damages that may result from an accident or any other cause during operation of the user's units according to the datasheet(s). SMC Sangdest Microelectronics (Nanjing) Co., Ltd assumes no responsibility for any intellectual property claims or any other problems that may result from applications of information, products or circuits described in the datasheets.
- 4- In no event shall SMC Sangdest Microelectronics (Nanjing) Co., Ltd be liable for any failure in a semiconductor device or any secondary damage resulting from use at a value exceeding the absolute maximum rating.
- 5- No license is granted by the datasheet(s) under any patents or other rights of any third party or SMC Sangdest Microelectronics (Nanjing) Co., Ltd.
- 6- The datasheet(s) may not be reproduced or duplicated, in any form, in whole or part, without the expressed written permission of SMC Sangdest Microelectronics (Nanjing) Co., Ltd.
- 7- The products (technologies) described in the datasheet(s) are not to be provided to any party whose purpose in their application will hinder maintenance of international peace and safety nor are they to be applied to that purpose by their direct purchasers or any third party. When exporting these products (technologies), the necessary procedures are to be taken in accordance with related laws and regulations..