

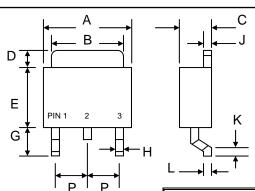
MURD820CT - MURD860CT

8.0A SURFACE MOUNT GLASS PASSIVATED DUAL SUPERFAST RECTIFIER



Features

- Glass Passivated Die Construction
- Ideally Suited for Automatic Assembly
- Low Profile Package
- High Surge Current Capability
- Low Power Loss, High Efficiency
- Super-Fast Recovery Time
- Ideally Suited for Use in High Frequency SMPS, Inverters and As Free Wheeling Diodes



Mechanical Data

Case: DPAK/TO-252, Molded Plastic

Terminals: Plated Leads Solderable per

MIL-STD-202, Method 208

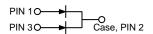
Polarity: See Diagram

Weight: 0.3 grams (approx.)

Mounting Position: Any

Marking: Device Code, See Page 3

Lead Free: For RoHS / Lead Free Version, Add "-LF" Suffix to Part Number, See Page 4



DPAK/TO-252				
Dim	Min	Max		
Α	6.05	6.65		
В	5.05	5.55		
С	2.25	2.40		
D	1.05	1.25		
E	5.48	6.08		
G	2.55	3.00		
Н	0.55	0.90		
J	0.49	0.55		
K	0.95	1.25		
L	0.49	0.55		
Р	P 2.30 Typical			
All Dimensions in mm				

Maximum Ratings and Electrical Characteristics @TA=25°C unless otherwise specified

Single Phase, half wave, 60Hz, resistive or inductive load. For capacitive load, derate current by 20%.

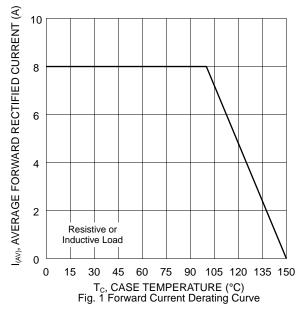
Characteristic		Symbol	MURD820CT	MURD830CT	MURD840CT	MURD860CT	Unit
Peak Repetitive Reverse Voltage Working Peak Reverse Voltage DC Blocking Voltage		VRRM VRWM VR	200	300	400	600	V
RMS Reverse Voltage		VR(RMS)	140	210	280	420	V
Average Rectified Output Current @T _C = 100°C	Total Device Per Diode	lo	8.0 4.0			Α	
Non-Repetitive Peak Forward Surge 8.3ms Single Half Sine-Wave Super Rated Load (JEDEC Method)		IFSM		10	00		Α
Forward Voltage per diode	@I _F = 4.0A	VFM	0.95	1	.3	1.7	V
Peak Reverse Current At Rated DC Blocking Voltage	@T _C = 25°C @T _C = 100°C	lкм		-	0		μΑ
Reverse Recovery Time (Note 1)		t _{rr}	35		50		nS
Typical Junction Capacitance (Note	2)	Сл	85		50		pF
Thermal Resistance Junction to Ambient (Note 3) Thermal Resistance Junction to Lead (Note 3)		R JA R JC	80 6.5			°C/W	
Operating and Storage Temperature Range		TJ, TSTG	-55 to +150		°C		

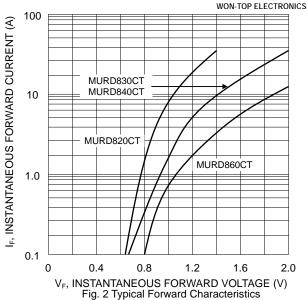
Note: 1. Measured with $I_F = 0.5A$, $I_R = 1.0A$, $I_{RR} = 0.25A$. 2. Measured at 1.0 MHz and applied reverse voltage of 4.0 V DC. 3. Mounted on PCB with minimum recommended pad sizes per diode.

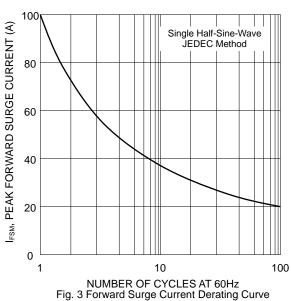
© Won-Top Electronics Co., Ltd. Revision: September, 2012

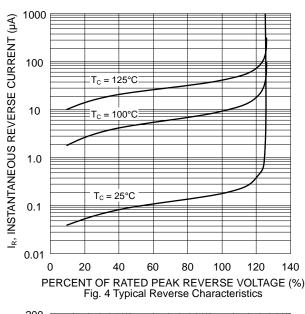
MURD820CT - MURD860CT

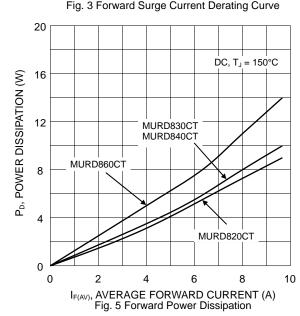


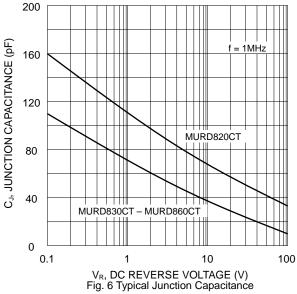








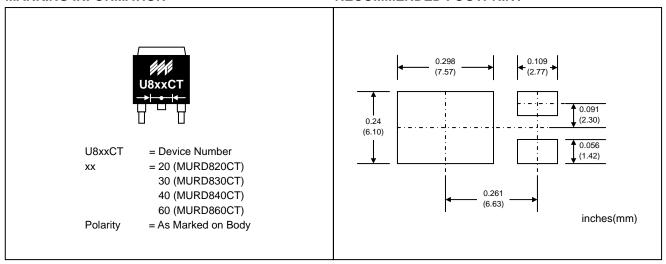




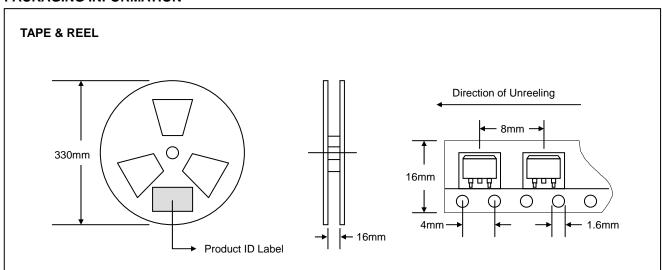


MARKING INFORMATION

RECOMMENDED FOOTPRINT



PACKAGING INFORMATION



Reel Diameter (mm)	Quantity (PCS)	Inner Box Size L x W x H (mm)	Quantity (PCS)	Carton Size L x W x H (mm)	Quantity (PCS)	Approx. Gross Weight (KG)
330	2,500	340 x 337 x 45	5,000	370 x 370 x 420	40,000	18.0

Note: 1. Paper reel, white or gray color.

2. Components are packed in accordance with EIA standard 481-1 and 481-2.

© Won-Top Electronics Co., Ltd. Revision: September, 2012 www.wontop.com



ORDERING INFORMATION

Product No.	Package Type	Shipping Quantity
MURD820CT-T3	DPAK	2500/Tape & Reel
MURD830CT-T3	DPAK	2500/Tape & Reel
MURD840CT-T3	DPAK	2500/Tape & Reel
MURD860CT-T3	DPAK	2500/Tape & Reel

- Shipping quantity given is for minimum packing quantity only. For minimum order quantity, please consult the Sales Department.
- To order RoHS / Lead Free version (with Lead Free finish), add "-LF" suffix to part number above. For example, MURD820CT-T3-LF.

WON-TOP ELECTRONICS and are registered trademarks of Won-Top Electronics Co., Ltd (WTE). WTE has checked all information carefully and believes it to be correct and accurate. However, WTE cannot assume any responsibility for inaccuracies. Furthermore, this information does not give the purchaser of semiconductor devices any license under patent rights to manufacturer. WTE reserves the right to change any or all information herein without further notice.

WARNING: DO NOT USE IN LIFE SUPPORT EQUIPMENT. WTE power semiconductor products are not authorized for use as critical components in life support devices or systems without the express written approval.

Won-Top Electronics Co., Ltd. No. 44 Yu Kang North 3rd Road,

Chine Chen Dist., Kaohsiung 806, Taiwan **Phone:** 886-7-822-5408 or 886-7-822-5410

Fax: 886-7-822-5417 Email: sales@wontop.com Internet: http://www.wontop.com

We power your everyday.