

High-reliability discrete products and engineering services since 1977

MBR3035WT-MBR3045WT

30 A SCHOTTKY RECTIFIERS

FEATURES

- Available as "HR" (high reliability) screened per MIL-PRF-19500, JANTX level. Add "HR" suffix to base part number.
- Available as non-RoHS (Sn/Pb plating), standard, and as RoHS by adding "-PBF" suffix.

MAXIMUM RATINGS

Rating	Symbol	MBR		11-14
		3035WT	3045WT	Unit
Peak repetitive reverse voltage	V_{RRM}			
Working peak reverse voltage	V_{RWM}	35	45	V
DC blocking voltage	V_R			
Average rectified forward current (Rated V_{R})	I _{F(AV)}	30 @ T _C	= 105°C	А
Peak repetitive forward current (Rated V _R , square wave, 20 kHz)	I _{FRM}	30		Α
Peak repetitive reverse surge current (2.0μs, 1.0 kHz)	I _{RRM}	2		А
Non-repetitive peak surge current		20	20	^
(surge applied at rated load conditions, halfwave, single phase, 60Hz)	I _{FSM}	20	JO	Α
Operating junction temperature range	Tı	-65 to +150		°C
Storage junction temperature range	T_{stg}	-65 to +175		°C
Peak surge junction temperature (forward current applied)	T _{J(pk)}	175		°C
Voltage rate of change (Rated V _R)	dv/dt	10		V/ns
Maximum thermal resistance				
Junction to case	R _{eJC}	1.	.4	°C/W
Junction to ambient	$R_{\Theta JA}$	40		

ELECTRICAL CHARACTERISTICS (T_A = 25°C unless otherwise specified)

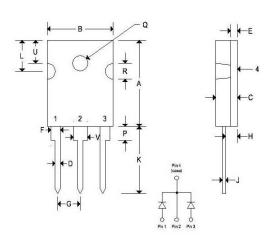
Parameter	Symbol	MBR		Unit
raiametei		3035WT	3045WT	Oilit
Maximum instantaneous forward voltage (1)				
$(I_F = 20A, T_C = 125^{\circ}C)$	V _F	0.6 0.72 0.76		V
$(I_F = 30A, T_C = 125^{\circ}C)$	V _F			
$(I_F = 30A, T_C = 25^{\circ}C)$				
Maximum instantaneous reverse current (1)				
(Rated dc voltage, T _C = 125°C)	I _R	10	00	mA
(Rated dc voltage, T _c = 25°C)		1.	0	



High-reliability discrete products and engineering services since 1977

MECHANICAL CHARACTERISTICS

Case	TO-247	
Marking	Alpha-numeric	
Pin out	See below	



	TO-247				
	Inches		Millimeters		
	Min	Max	Min	Max	
Α	0.803	0.823	20.400	20.900	
В	0.608	0.628	15.440	15.950	
С	0.185	0.205	4.700	5.210	
D	0.043	0.051	1.090	1,300	
E	0.059	0.064	1.500	1.630	
F	0.071	0.086	1.800	2.180	
G	0.215 BSC		5.450 BSC		
J	0.019	0.027	0.480	0.680	
K	0.613	0.633	15.570	16.080	
L	0.286	0.295	7.260	7.500	
Р	0.122	0.133	3.100	3.380	
Q	0.138	0.145	3.500	3.700	
R	0.130	0.150	3.300	3.800	
U	0.209 BSC		5.300 BSC		
٧	0.120	0.134	3.050	3.400	

MBR3035WT-MBR3045WT

30 A SCHOTTKY RECTIFIERS



High-reliability discrete products and engineering services since 1977

MBR3035WT-MBR3045WT

30 A SCHOTTKY RECTIFIERS

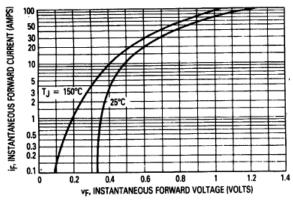


Figure 1. Typical Forward Voltage

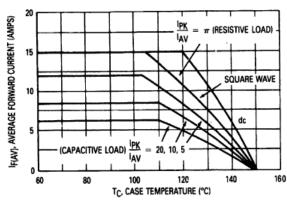


Figure 3. Current Derating (Per Leg)

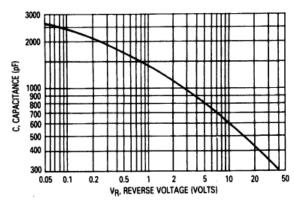


Figure 5. Capacitance

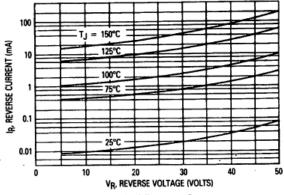


Figure 2. Typical Reverse Current

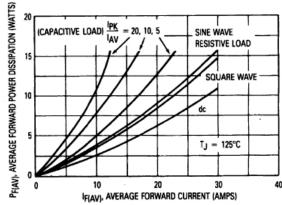


Figure 4. Forward Power Dissipation (Per Leg)

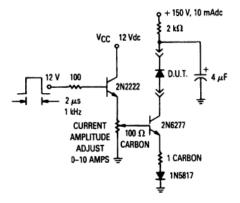


Figure 6. Test Circuit For Repetitive Reverse Current