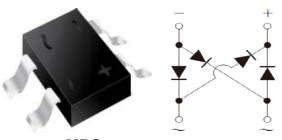




## Surface Mount Glass Passivated Bridge Rectifier



#### **MBS**

#### **Features**

- · Glass Passivated Die Construction
- Low leakage
- · Ideal for printed circuit board
- Surge overload rating-25A peak
- · Designed for Surface Mount Application
- Plastic Material-UL Flammability 94V-0

Primary Characteristics				
I <sub>F</sub>	0.5	Α		
$V_{RRM}$	50~1000	V		
I <sub>FSM</sub>	25	Α		
V <sub>F</sub>	1	V		
T <sub>J</sub> max	150	°C		

#### **Mechanical Data**

- Case:Reliable low cost construction utilizing molded plastic technique
- Terminals:Plated Leads Solderable per MIL-STD-STD-202,Method208
- Polarity: As Marked on Case
- · Mounting Position:Any
- · Marking:Type Number

Ordering Information						
Part No.	Remark	Package	Packing			
MB05SN THRU MB10SN	General	MBS	3000 / Tape & Reel			
MB05SN THRU MB10SN-H	Halogen Free	IVIDO	3000 / Tape & Neel			

Maximum Ratings (TA=25°C unless otherwise noted)										
Parameter		Symbol	MB 05SN	MB 1SN	MB 2SN	MB 4SN	MB 6SN	MB 8SN	MB 10SN	Units
Peak Repetitive Reverse Voltage		$V_{RRM}$								
Working Peak Reverse Voltage		$V_{RWM}$	50	100	200	400	600	800	1000	V
DC Blocking Voltage		$V_{DC}$								
RMS Reverse Voltage		$V_{RMS}$	35	70	140	280	420	560	700	V
Average Rectified Output Current	@Tc=100°C	<b>I</b> F(AV)	0.5					Α		
Non-Repetitive Peak Forward Surge Single half sine-wave superimposed (JEDEC Method)		I <sub>FSM</sub>	25					А		
I <sup>2</sup> tRating for fusing (t<8.3ms)		l <sup>2</sup> t				2.594				A <sup>3s</sup>
Forward Voltage per element	@I <sub>F</sub> =0.5A	$V_{FM}$	1.0					V		
Peak Reverse Current At Rated DC Blocking Voltage	@ TA=25°C @ TA=125°C	I <sub>R</sub>	5.0 200					uA		
Typical Junction Capacitance per leg		Сл	13				pF			
Typical Thermal Resistance per leg		$R_{\theta JA}$	60						°C/W	
		$R_{ heta JL}$	16							
Operating and Storage Temperature	Range	$T_{J,}T_{STG}$	<sub>G</sub> -55~+150				°C			
Marking Code			MB 05SN	MB 1SN	MB 2SN	MB 4SN	MB 6SN	MB 8SN	MB 10SN	

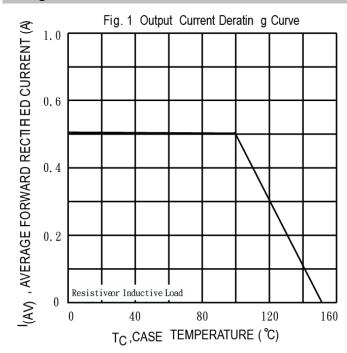
Note:1.Measured at 1.0 MHz and applied reverse voltage of 4.0V D.C.

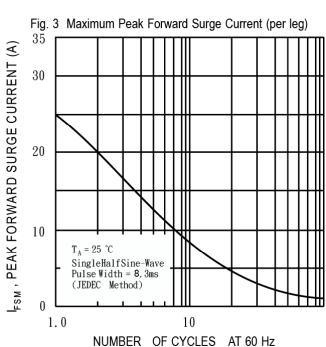


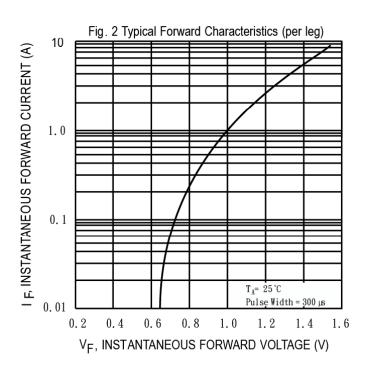


## Surface Mount Glass Passivated Bridge Rectifier

#### **Rating and Characteristics Curvers**







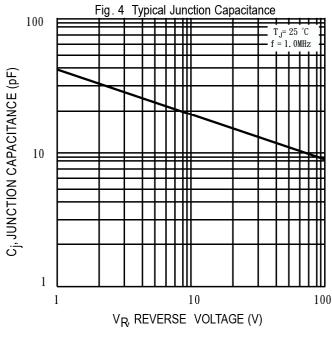


FIG.6 MOUNTING PAD LAYOUT

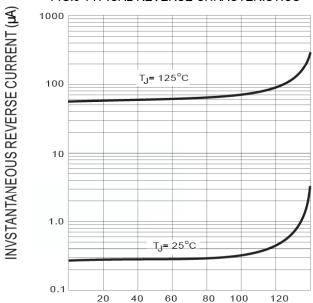




## Surface Mount Glass Passivated Bridge Rectifier

#### **Rating and Characteristics Curvers**





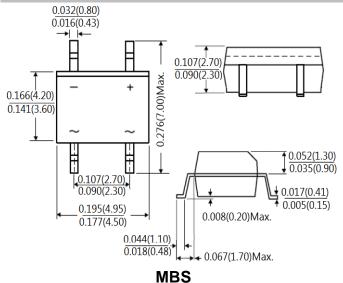
PERCENT OF RATED PEAK INVERSE VOLTGE(V)





## Surface Mount Glass Passivated Bridge Rectifier

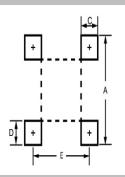
#### **Package Outline Dimensions**



Dimensions in inches and (millimeters)

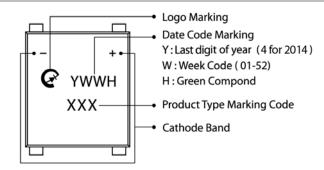
#### **Suggested Pad Layout**

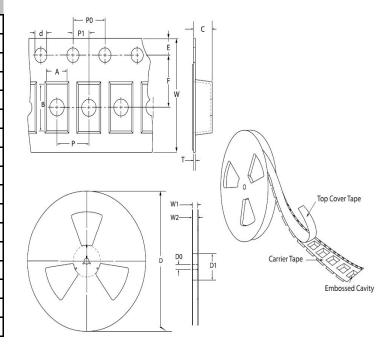
Outline Dimension	MBS (mm)
А	6.91
С	0.90
D	1.50
E	2.67



Tap & Reel Specification				
ITEM	SYMBOL	MBS(mm)		
Carrier width	Α	4.90±0.01		
Carrier length	В	7.24±0.1		
Carrier depth	С			
Sprocket hole	d	1.55±0.05		
Reel outside diameter	D	330±2.0		
Feed hole diameter	D0	13.0±0.2		
Reel inner diameter	D1	50(min)		
Sprocket hole position	Е	1.75±0.1		
Punch hole position	F	5.5±0.05		
Sprocket hole pitch	Р			
Sprocket hole pitch	Po	_		
Embossment center	P1	2.0±0.05		
Overall tape thickness	T	0.30		
Tape width	W	12.0±0.3		
Reel width	W2	14.4(max)		
Reel width	W1	_		

#### **Marking Information**









## Surface Mount Glass Passivated Bridge Rectifier

#### **LEGAL DISCLAIMER**

- The product is provided "AS IS" without any guarantees or warranty. In association with the product, Eris Technology Corporation, its affiliates, and their directors, officers, employees, agents, successors and assigns (collectively, the "Eris") makes no warranties of any kind, either express or implied, including but not limited to warranties of merchantability, fitness for a particular purpose, of title, or of non-infringement of third party rights.
- The information in this document and any product described herein are subject to change without notice and should not be construed as a commitment by Eris. Eris assumes no responsibility for any errors that may appear in this document.
- Eris does not assume any liability arising out of the application or use of this document or any product described herein, any Customer or user of this document or products described herein in such applications shall assume all risks of such use and will agree to hold Eris and all the companies whose products are represented on Eris website, harmless against all damages.
- No license, express or implied, by estoppels or otherwise, to any intellectual property is granted by this document or by any conduct of Eris. Product name and markings notes herein may be trademarks of their respective owners.
- Eris does not warrant or accept any liability whatsoever in respect of any products purchased through unauthorized sales channel.
- Should Customers purchase or use Eris products for any unintended or unauthorized application, Customers shall indemnify and hold Eris and its representatives harmless against all claims, damages, expenses, and attorney fees arising out of, directly or indirectly, any claim of personal injury or death associated with such unintended or unauthorized application.
- The official text is written in English and the English version of this document is the only version endorsed by Eris. Any discrepancies or differences created in the translations are not binding and have no legal effect on Eris for compliance or enforcement purposes.