

LA5000 Series

2 to 5V 60mA Low Saturation Voltage Regulators

Overview

The LA5002, 5003, 5004, 5005 are voltage regulators having a small input-output voltage drop (0.2V typ). They are especially suited for use in battery-powered low voltage equipment and commercial or industrial equipment having a large voltage regulation.

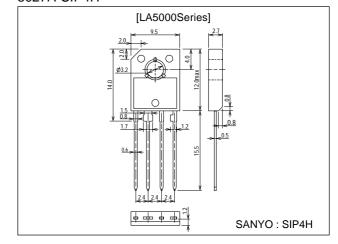
Features

- \bullet Small input-output voltage drop (0.2V/ $_{IOUT}$ =20mA typ).
- Minimum number of external parts required.
- Highly resistant against load short.
- Radio noise (radiation) control pin.

Package Dimensions

unit:mm

3027A-SIP4H



Specifications

Maximum Ratings at Ta = 25°C

Parameter	Symbol	Conditions	Ratings	Unit
Input supply voltage	V _{IN} max		12	V
Output current	I _{OUT} max		60	mA
Allowable power dissipation	Pd max	Ta=80°C	560	mW
Operating temperature	Topr		-20 to +80	°C
Storage temperature	Tstg		-30 to +125	°C

$\label{eq:local_continuous_con$

Parameter	Symbol	Conditions	Ratings			Unit
			min	typ	max	Offic
Output voltage	Vo	LA5002	1.85	2.0	2.15	V
		LA5003	2.8	3.0	3.2	V
		LA5004	3.75	4.0	4.25	V
		LA5005	4.75	5.0	5.25	V
Line regulation	V _O line	LA5002 : 2.5V <v<sub>IN<8V</v<sub>			50	mV
		LA5003 : 3.5V <v<sub>IN<9V</v<sub>			50	mV
		LA5004 : 4.5V <v<sub>IN<10V</v<sub>			50	mV
		LA5005 : 5.5V <v<sub>IN<11V</v<sub>			50	mV
Load regulation	V _O load	1mA <i@<40ma< td=""><td></td><td></td><td>20</td><td>mV</td></i@<40ma<>			20	mV
		1mA <iqut<50ma< td=""><td></td><td></td><td>25</td><td>mV</td></iqut<50ma<>			25	mV

Continued on next page.

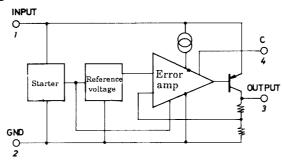
- Any and all SANYO products described or contained herein do not have specifications that can handle applications that require extremely high levels of reliability, such as life-support systems, aircraft's control systems, or other applications whose failure can be reasonably expected to result in serious physical and/or material damage. Consult with your SANYO representative nearest you before using any SANYO products described or contained herein in such applications.
- SANYO assumes no responsibility for equipment failures that result from using products at values that exceed, even momentarily, rated values (such as maximum ratings, operating condition ranges,or other parameters) listed in products specifications of any and all SANYO products described or contained herein.

LA5000Series

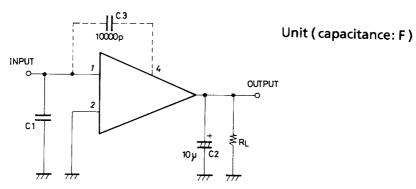
Continued from preceding page.

Parameter	Symbol	Conditions	Ratings			Unit
			min	typ	max	Offic
Quiescent current	Icco	LA5002		1.2	2.0	mA
		LA5003		1.4	2.0	mA
		LA5004		1.5	2.3	mA
		LA5005		1.7	2.5	mA
Ripple voltage	R _r	LA5002, LA5004, LA5005 : f=120Hz	40			dB
		LA5003 : f=120Hz	43			dB
Input/output voltage drop	V _{drop}			0.2	0.3	V
Temperature coefficient of output voltage	Κ∆ν ₀ /ΔΤ		-1		+1	mV/°C
Output noise voltage	٧N	10Hz <f<100khz< td=""><td></td><td>30</td><td></td><td>μV</td></f<100khz<>		30		μV

Equivalent Circuit Block Diagram

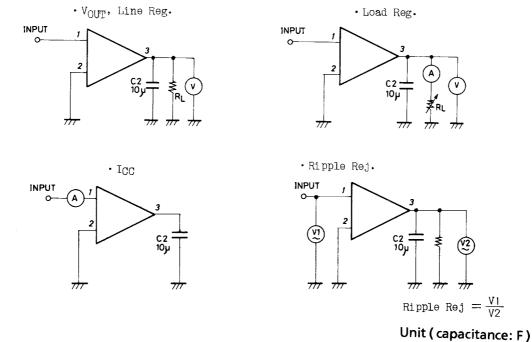


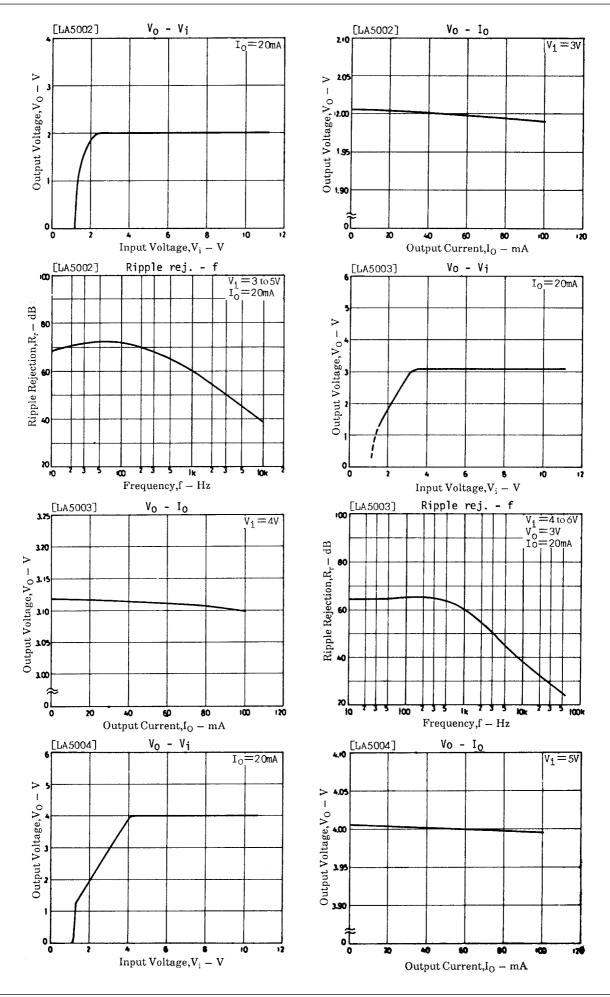
Sample Application Circuit



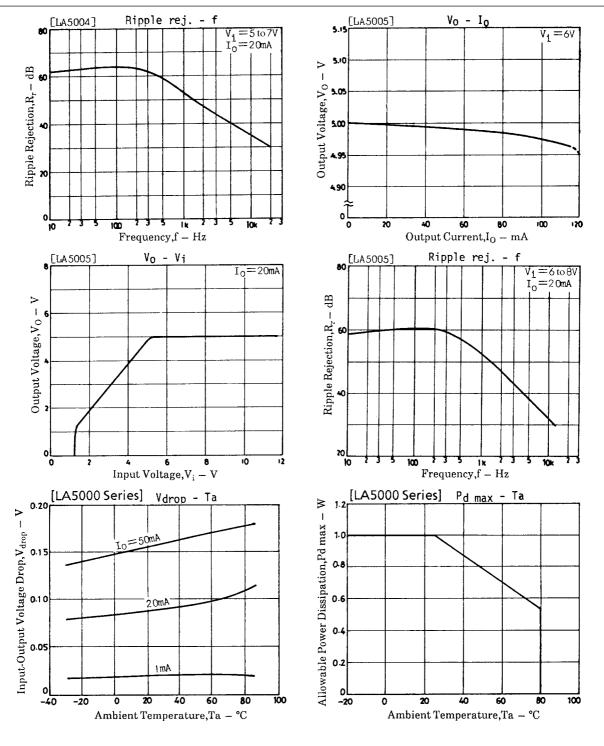
Note: Capacitor C3 is not required unless radio noise is a problem.

Test Circuits





LA5000Series



LA5000Series

- Specifications of any and all SANYO products described or contained herein stipulate the performance, characteristics, and functions of the described products in the independent state, and are not guarantees of the performance, characteristics, and functions of the described products as mounted in the customer's products or equipment. To verify symptoms and states that cannot be evaluated in an independent device, the customer should always evaluate and test devices mounted in the customer's products or equipment.
- SANYO Electric Co., Ltd. strives to supply high-quality high-reliability products. However, any and all semiconductor products fail with some probability. It is possible that these probabilistic failures could give rise to accidents or events that could endanger human lives, that could give rise to smoke or fire, or that could cause damage to other property. When designing equipment, adopt safety measures so that these kinds of accidents or events cannot occur. Such measures include but are not limited to protective circuits and error prevention circuits for safe design, redundant design, and structural design.
- In the event that any or all SANYO products(including technical data, services) described or contained herein are controlled under any of applicable local export control laws and regulations, such products must not be exported without obtaining the export license from the authorities concerned in accordance with the above law.
- No part of this publication may be reproduced or transmitted in any form or by any means, electronic or mechanical, including photocopying and recording, or any information storage or retrieval system, or otherwise, without the prior written permission of SANYO Electric Co., Ltd.
- Any and all information described or contained herein are subject to change without notice due to product/technology improvement, etc. When designing equipment, refer to the "Delivery Specification" for the SANYO product that you intend to use.
- Information (including circuit diagrams and circuit parameters) herein is for example only; it is not guaranteed for volume production. SANYO believes information herein is accurate and reliable, but no guarantees are made or implied regarding its use or any infringements of intellectual property rights or other rights of third parties.

This catalog provides information as of April, 2000. Specifications and information herein are subject to change without notice.