Frequency Synthesizer

KSN-2170A-219+

50Ω 2110 to 2170 MHz

The Big Deal

- · Low phase noise and spurious
- · Robust design and construction
- Small size 0.80" x 0.58" x 0.15"



CASE STYLE: DK801

Product Overview


The KSN-2170A-219+ is a Frequency Synthesizer, designed to operate from 2110 to 2170 MHz for UMTS application. The KSN-2170A-219+ is packaged in a metal case (size of 0.80" x 0.58" x 0.15") to shield against unwanted signals and noise.

Key Features

Feature	Advantages
Low phase noise and spurious: • Phase Noise: -101 dBc/Hz typ. @ 10 kHz offset • Comparison Spurious: -89 dBc typ. • Reference Spurious: -97 dBc typ.	Low phase noise and spurious improve system EVM (Error Vector Magnitude).
Robust design and construction	To enhance the robustness of KSN-2170A-219+, each internal component is secured to the substrate with chip bonder, thereby eliminating the risk of tombstoning during subsequent solder reflow operations by the customer.
Small size, 0.80" x 0.58" x 0.15"	The small size enables the KSN-2170A-219+ to be used in compact designs.







Frequency Synthesizer

KSN-2170A-219+

50Ω 2110 to 2170 MHz

Features

- Integrated VCO + PLL
- · Low phase noise and spurious
- · Robust design and construction
- Low operating voltage (VCC VCO=+5V, VCC PLL=+5V)
- Small size 0.80" x 0.58" x 0.15"



CASE STYLE: DK801 PRICE: \$29.95 ea. QTY (1-9)

+ RoHS compliant in accordance with EU Directive (2002/95/EC)

The +Suffix has been added in order to identify RoHS Compliance. See our web site for RoHS Compliance methodologies and qualifications.

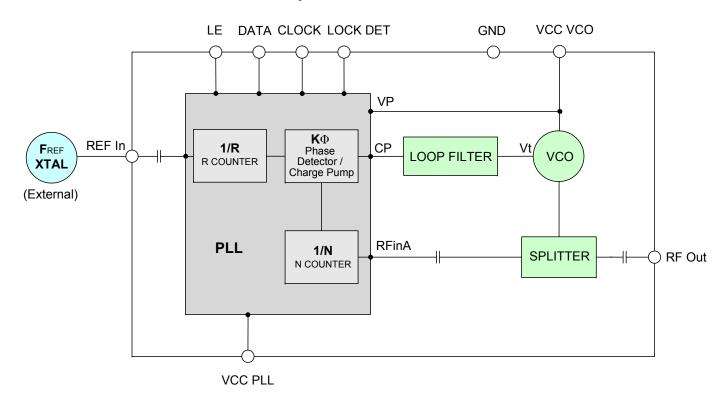
Applications

UMTS

General Description

The KSN-2170A-219+ is a Frequency Synthesizer, designed to operate from 2110 to 2170 MHz for UMTS application. The KSN-2170A-219+ is packaged in a metal case (size of 0.80" x 0.58" x 0.15") to shield against unwanted signals and noise. To enhance the robustness of KSN-2170A-219+, each internal component is secured to the substrate with chip bonder, thereby eliminating the risk of tombstoning during subsequent solder reflow operations by the customer.

Simplified Schematic





IF/RF MICROWAVE COMPONENTS • ISO 9001 ISO 14001 AS 9100 CERTIFIED O RoHS compliant
P.O. Box 350166, Brooklyn, New York 11235-0003 (718) 934-4500 Fax (718) 332-4661
The Design Engineers Search Engine finds the model you need, Instantly • For detailed performance specs & shopping online see





Electrical Specifications (over operating temperature -35°C to +85°C)

Parameters		Test Conditions	Min.	Тур.	Max.	Units			
Frequency Range		-	2110	-	2170	MHz			
Step Size		-	-	40	-	kHz			
Settling Time		Within ± 1 kHz	-	8	-	mSec			
Output Power		-	0	+2.5	+5.0	dBm			
		@ 100 Hz offset	-	-68	-				
		@ 1 kHz offset	-	-73	-68				
SSB Phase Noise		@ 10 kHz offset	-	-101	-96	dBc/Hz			
		@ 100 kHz offset	-	-125	-121	1			
		@ 1 MHz offset	-	-145	-140	1			
Reference Spurious Suppres	sion	Ref. Freq. 15.84 MHz	-	-97	-73				
Comparison Spurious Suppre	ession	Step Size 40 kHz	-	-89	-60	40.			
Non - Harmonic Spurious Su	ppression	-	-	-90	-	dBc			
Harmonic Suppression		-	-	-39	-25	1			
VCO Supply Voltage		5.00	4.75	5.00	5.25	V			
PLL Supply Voltage		5.00	4.75	5.00	5.25] '			
VCO Supply Current	-	-	27	35	0				
PLL Supply Current		-	-	23	30	- mA			
	Frequency	15.84 (square wave)	-	15.84	-	MHz			
Reference Input	Amplitude	1	-	1	-	V _{P-P}			
(External)	Input impedance	-	-	100	-	ΚΩ			
	Phase Noise @ 1 kHz offset	-	-	-135	-	dBc/Hz			
RF Output port Impedance		-	-	50	-	Ω			
lanut Lagia Laval	Input high voltage	-	2.85	-	-	V			
Input Logic Level	Input low voltage	-	-	-	0.60	V			
Digital Look Datast	Locked	-	2.80	-	3.55	V			
Digital Lock Detect	Unlocked	-	-	-	0.60	V			
Frequency Synthesizer PLL	-	ADF4106							
PLL Programming		-	3-wire serial 3.3V CMOS						
<u> </u>	F_Register	-	(MSB) 1001111111000000010010011 (LSB)						
Register Map @ 2170 MHz	N_Register	-	(MSB) 000001101001111100101001 (LSB)						
	R_Register	-	(MSB) 000	(MSB) 00010000000011000110000 (LSB)					

Absolute Maximum Ratings

Parameters	Ratings
VCO Supply Voltage	5.8V
PLL Supply Voltage	5.3V
VCO Supply Voltage to PLL Supply Voltage	-0.3V to +5.8V
Reference Frequency Voltage	-0.3Vmin, +3.5Vmax
Data, Clock, LE Levels	-0.3Vmin, +3.5Vmax
Operating Temperature	-40°C to +85°C
Storage Temperature	-55°C to +100°C

Permanent damage may occur if any of these limits are exceeded



IF/RF MICROWAVE COMPONENTS • ISO 9001 ISO 14001 AS 9100 CERTIFIED ORONGIANT P.O. Box 350166, Brooklyn, New York 11235-0003 (718) 934-4500 Fax (718) 332-4661

P.O. Box 350166, Brooklyn, New York 11235-0003 (718) 934-4500 Fax (718) 332-4661

The Design Engineers Search Engine finds the model you need, Instantly • For detailed performance specs & shopping online see



Typical Performance Data

FREQUENCY	PO	POWER OUTPUT			OWER OUTPUT VCO CURRENT			PLL CURENT		
(MHz)		(dBm)			(mA)			(mA)		
	-40°C	+25°C	+85°C	-40°C	+25°C	+85°C	-40°C	+25°C	+85°C	
2110	2.72	2.58	2.17	26.19	27.48	28.41	22.26	23.67	24.96	
2120	2.71	2.57	2.15	26.13	27.43	28.37	22.27	23.68	24.97	
2130	2.71	2.56	2.13	26.07	27.38	28.34	22.27	23.68	24.98	
2140	2.74	2.58	2.14	26.00	27.32	28.30	22.27	23.69	24.99	
2150	2.81	2.65	2.19	25.95	27.27	28.26	22.28	23.69	24.99	
2160	2.80	2.65	2.17	25.90	27.23	28.23	22.28	23.69	24.99	
2170	2.77	2.62	2.14	25.85	27.19	28.20	22.28	23.69	24.99	

FREQUENCY			HARMON	ICS (dBc)		
(MHz)		F2			F3	
, ,	-40°C	+25°C	+85°C	-40°C	+25°C	+85°C
2110	-51.50	-57.50	-47.07	-36.71	-38.14	-41.62
2120	-52.99	-56.90	-46.96	-35.59	-35.83	-40.10
2130	-56.20	-52.42	-46.54	-35.22	-36.66	-40.82
2140	-57.82	-51.01	-46.13	-33.11	-35.18	-40.45
2150	-54.57	-51.04	-46.46	-34.61	-37.21	-41.20
2160	-51.21	-53.34	-47.75	-35.01	-38.27	-42.80
2170	-50.26	-57.75	-49.23	-35.73	-39.62	-43.62

FREQUENCY	PHASE NOISE (dBc/Hz) @OFFSETS									
(MHz)		+25°C								
	100Hz	1kHz	10kHz	100kHz	1MHz					
2110	-67.92	-74.99	-101.09	-125.68	-145.94					
2120	-67.74	-74.28	-100.93	-125.77	-144.67					
2130	-74.87	-74.52	-100.99	-125.58	-145.74					
2140	-66.70	-74.87	-101.02	-125.34	-145.56					
2150	-63.84	-73.42	-101.05	-125.03	-145.36					
2160	-66.49	-72.62	-100.73	-124.82	-145.19					
2170	-74.88	-72.69	-100.91	-124.74	-145.34					

FREQUENCY (MHz)	PHASE NOISE (dBc/Hz) @OFFSETS -40°C					
	100Hz	1kHz	10kHz	100kHz	1MHz	
2110	-72.41	-73.40	-101.56	-125.69	-146.15	
2120	-73.01	-72.94	-101.10	-125.73	-145.78	
2130	-70.08	-74.77	-101.07	-125.68	-146.08	
2140	-70.54	-73.18	-100.70	-125.38	-145.65	
2150	-73.70	-74.35	-100.20	-125.30	-145.55	
2160	-72.31	-74.46	-100.32	-125.17	-145.57	
2170	-74.00	-72.55	-100.32	-125.11	-145.45	

FREQUENCY	PHASE NOISE (dBc/Hz) @OFFSETS							
(MHz)	+85°C							
, ,	100Hz	1kHz	10kHz	100kHz	1MHz			
2110	-73.24	-74.80	-100.85	-125.07	-145.16			
2120	-75.15	-75.06	-101.23	-124.76	-144.51			
2130	-68.17	-74.38	-100.64	-124.73	-145.07			
2140	-73.68	-74.06	-100.26	-124.58	-144.70			
2150	-78.09	-73.65	-100.57	-124.36	-144.48			
2160	-71.83	-75.71	-100.11	-124.16	-144.44			
2170	-71.56	-73.63	-100.52	-124.25	-144.62			



IF/RF MICROWAVE COMPONENTS • ISO 9001 ISO 14001 AS 9100 CERTIFIED O ROHS compliant P.O. Box 350166, Brooklyn, New York 11235-0003 (718) 934-4500 Fax (718) 332-4661 P.O. Box 350166, Brooklyn, New York 11235-0003 (718) 934-4500 Fax (718) 332-4661

The Design Engineers Search Engine finds the model you need, Instantly • For detailed performance specs & shopping online see



COMPARISON SPURIOUS ORDER	COMPARISON SPURIOUS @Fcarrier 2110MHz+(n*Fcomparison) (dBc) note 1			COMPARISON SPURIOUS @ Fcarrier 2140MHz+(n*Fcomparison) (dBc) note 1			COMPARISON SPURIOUS @ Fcarrier 2170MHz+(n*Fcomparison) (dBc) note 1		
n	-40°C	+25°C	+85°C	-40°C	+25°C	+85°C	-40°C	+25°C	+85°C
-5	-111.98	-101.50	-103.14	-97.21	-105.94	-109.99	-100.07	-103.64	-107.48
-4	-106.91	-103.55	-95.98	-99.54	-95.62	-96.80	-96.65	-100.64	-106.36
-3	-100.88	-99.32	-100.32	-103.95	-98.04	-99.05	-104.64	-106.53	-103.92
-2	-96.99	-97.12	-97.82	-101.63	-94.20	-93.33	-83.24	-80.77	-84.35
-1	-88.45	-88.15	-87.12	-88.56	-87.51	-83.21	-86.89	-89.50	-79.51
o ^{note 2}	-	-	-	-	-	-	-	-	-
+1	-88.22	-88.52	-81.85	-88.69	-91.24	-83.35	-88.45	-89.87	-79.67
+2	-95.98	-97.24	-95.11	-101.28	-95.56	-92.05	-82.92	-81.24	-82.76
+3	-100.13	-100.51	-101.16	-103.32	-96.42	-98.03	-105.46	-108.91	-104.34
+4	-103.38	-104.65	-93.38	-97.72	-96.62	-92.66	-99.78	-101.33	-108.76
+5	-106.96	-101.36	-100.45	-99.02	-102.54	-106.88	-102.00	-106.01	-108.98

Note 1: Comparison frequency 40 kHz

Note 2: All spurs are referenced to carrier signal (n=0).

REFERENCE SPURIOUS ORDER	REFERENCE SPURIOUS @ Fcarrier 2110MHz+(n*Freference) (dBc) note 3				REFERENCE SPURIOUS @ Fcarrier 2140MHz+(n*Freference) (dBc) note 3			REFERENCE SPURIOUS @ Fcarrier 2170MHz+(n*Freference) (dBc) note 3		
n	-40°C	+25°C	+85°C	-40°C	+25°C	+85°C	-40°C	+25°C	+85°C	
-5	-131.76	-131.25	-127.08	-122.43	-128.52	-130.08	-131.55	-130.47	-128.11	
-4	-121.21	-123.09	-121.94	-122.53	-126.14	-122.60	-115.91	-118.75	-118.98	
-3	-124.05	-130.61	-130.54	-125.04	-131.11	-130.06	-120.38	-127.63	-129.28	
-2	-120.26	-124.00	-120.29	-109.08	-109.99	-114.58	-119.67	-118.00	-121.71	
-1	-100.56	-100.51	-98.57	-101.90	-98.21	-92.15	-94.80	-94.82	-115.55	
o ^{note 4}	-	-	-	-	-	-	-	-	-	
+1	-93.78	-93.70	-91.93	-92.15	-91.11	-94.45	-110.83	-107.13	-102.39	
+2	-117.40	-120.24	-126.62	-119.58	-120.36	-121.21	-112.52	-109.80	-116.98	
+3	-112.60	-117.36	-121.38	-114.96	-120.56	-122.73	-116.11	-123.09	-127.14	
+4	-112.69	-114.06	-113.70	-112.20	-114.17	-116.34	-116.95	-116.45	-114.78	
+5	-120.00	-123.64	-122.75	-115.32	-122.42	-125.39	-126.71	-131.30	-127.36	

Note 3: Reference frequency 15.84 MHz

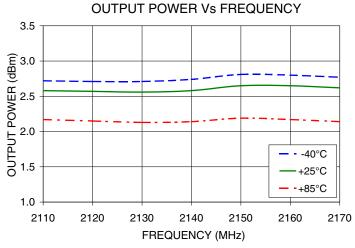
Note 4: All spurs are referenced to carrier signal (n=0).

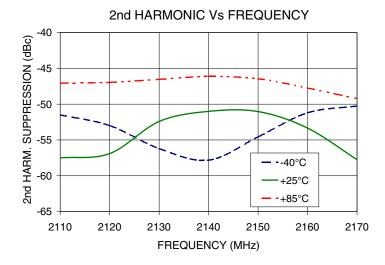


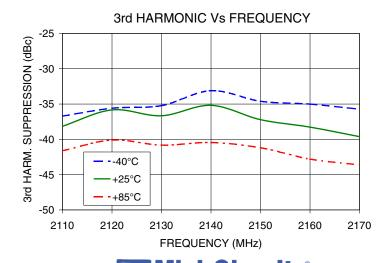




Typical Performance Curves



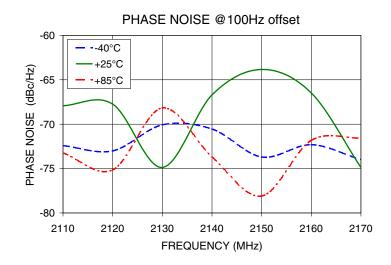


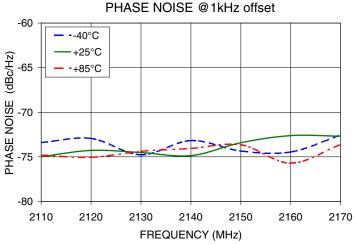


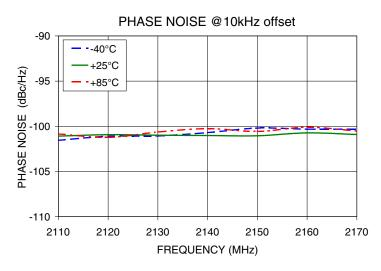
IF/RF MICROWAVE COMPONENTS • ISO 9001 ISO 14001 AS 9100 CERTIFIED © RoHS compliant P.O. Box 350166, Brooklyn, New York 11235-0003 (718) 934-4500 Fax (718) 332-4661

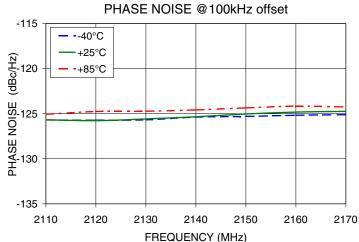
P.O. Box 35016b, Brooklyn, New York 11235-0005 (116) 934-4500 المدينة المدينة

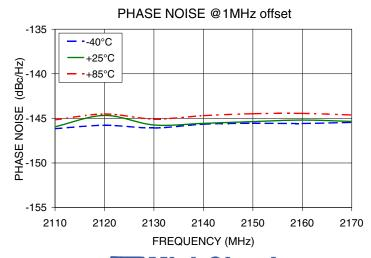
minicircuits.com









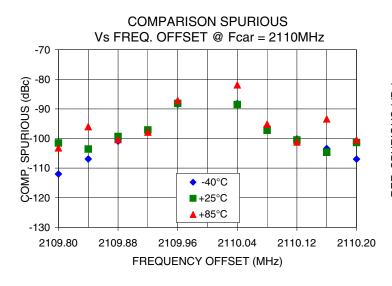


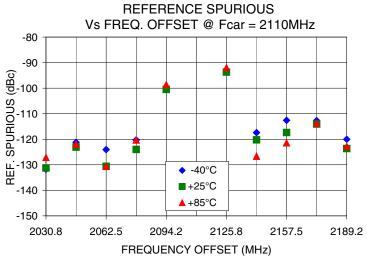
IF/RF MICROWAVE COMPONENTS • ISO 9001 ISO 14001 AS 9100 CERTIFIED OR ROHS compliant P.O. Box 350166, Brooklyn, New York 11235-0003 (718) 934-4500 Fax (718) 332-4661

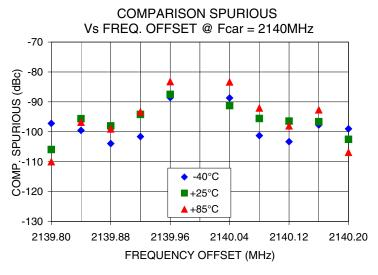
P.O. Box 350166, Brooklyn, New York 11235-0003 (718) 934-4500 Fax (718) 332-4661

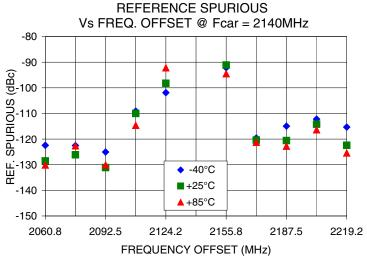
The Design Engineers Search Engine finds the model you need, Instantly • For detailed performance specs & shopping online see

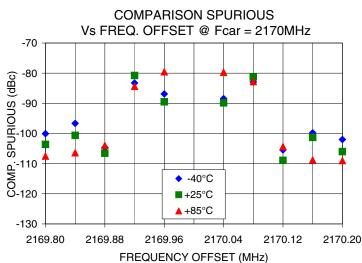


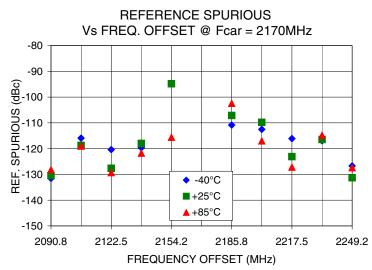












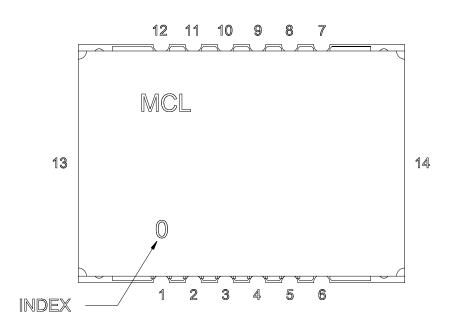
Mini-Circuits

IF/RF MICROWAVE COMPONENTS • ISO 9001 ISO 14001 AS 9100 CERTIFIED ₺ RoHS compliant P.O. Box 350166, Brooklyn, New York 11235-0003 (718) 934-4500 Fax (718) 332-4661

P.O. Box 350166, Brooklyn, New York 11235-5000 (116) 334-4000 Fax (116) 332-4001 Performance specs & shopping online see



Pin Configuration

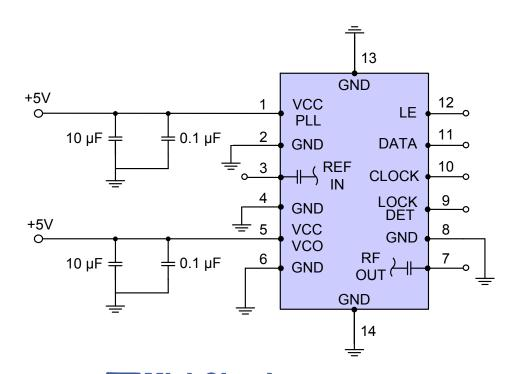


Pin Connection

Pin Number	Function
1	VCC PLL
2	GND
3	REF IN
4	GND
5	VCC VCO
6	GND
7	RF OUT
8	GND
9	LOCK DET
10	CLOCK
11	DATA
12	LE
13	GND
14	GND

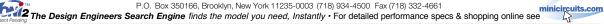
Recommended Application Circuit

Note: REF IN and RF OUT ports are internally AC coupled.



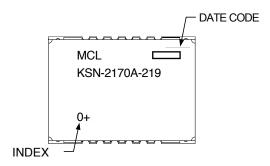


IF/RF MICROWAVE COMPONENTS • ISO 9001 ISO 14001 AS 9100 CERTIFIED ORDINAL P.O. Box 350166, Brooklyn, New York 11235-0003 (718) 934-4500 Fax (718) 332-4661





Device Marking



Additional Detailed Technical Information

Additional information is available on our web site. To access this information enter the model number on our web site home page.

Case Style: DK801

Tape & Reel: TR-F28

Suggested Layout for PCB Design: PL-249

Evaluation Board: TB-567+

Environment Ratings: ENV03T2

