

Features

- Hybrid design
- Low leakage
- Bidirectional protection
- Low capacitance
- UL Type 5 Recognized c Sus
- RoHS compliant*



GMOV[™] Series — 14 & 20 mm Hybrid Protection Component

General Information

Bourns combines its patented GDT with FLAT® technology and a Metal Oxide Varistor (MOV) to create a new and innovative GMOV™ Series Hybrid Protection Component. By combining the best features of both MOV and GDT technologies, the GMOV™ Series achieves high performance as a long life protector with low capacitance and, most importantly, very low leakage. The GMOV™ Series is ideally suited for any number of AC and DC power applications where a high level of performance is required over time.

Additional Information

Click these links for more information:











PRODUCT SELECTOR

TECHNICAL LIBRARY

HNICAL INVENTOR

CONTAC

Absolute Maximum Ratings (@ T_A = 25 °C Unless Otherwise Noted)

Parameter	Symbol	Min.	Тур.	Max.	Unit
Operating Temperature	T _{OPR}	-40	25	+85	°C
Storage Temperature	T _{STG}	-40	25	+105	°C

Electrical Characteristics (@ T_A = 25 °C Unless Otherwise Noted)

	Operating			Component Parameters		Protection							
Bourns Part No.	Operatin	ontinuous ng Voltage COV)	Max. Leakage @ MCOV	Max. Capaci- tance	MOV Voltage (±10 %)	GDT DCBD Voltage	I _{nom} UL 1449/4th.	I _{max}	Ring Wave Surge IEEE 62.41	Prote Level C Clas	Current s (1)	Tran- sition	Energy
	V _{rms}	V _{DC}	A _{rms}	1 MHz	V _{1mA}	V _{100V/s}	15 Ops.	1 Op.	200 A	Max.	Тур.	Time	8/20 μs
	V	v	μΑ	pF	v	V	Α	Α	Ops.	V _{fp}	V _c	μs	J
GMOV-14D450K	45	56			82	90 (72~108)				900	150	0.3	24
GMOV-14D500K	50	65			82	230 (184~276)		6,000	± 250	800	150		27
GMOV-14D650K	65	85			100	230 (184~276)				800	185		33
GMOV-14D950K	95	125			150	230 (184~276)				800	270		53
GMOV-14D111K	115	150			180	230 (184~276)				800	320		60
GMOV-14D131K	130	170			200	350 (280~420)				800	360		70
GMOV-14D141K	140	180	<1	4	220	350 (280~420)	3,000			950	380		78
GMOV-14D151K	150	200			240	350 (280~420)	3,000			950	420		84
GMOV-14D171K	175	225			270	350 (280~420)				950	470		99
GMOV-14D231K	230	300			360	500 (400~600)				1,300	620		130
GMOV-14D251K	250	320			390	500 (400~600)				1,300	675		140
GMOV-14D271K	275	350			430	500 (400~600)				1,300	730		155
GMOV-14D301K	300	385			470	500 (475~650)				1,300	800		175
GMOV-14D321K	320	415			510	500 (475~650)				1,300	875		180
GMOV-20D450K	45	56			82	90 (72~108)				950	150		49
GMOV-20D500K	50	65			82	230 (184~276)				900	150		56
GMOV-20D650K	65	85			100	230 (184~276)				900	185		70
GMOV-20D950K	95	125			150	230 (184~276)				900	270		106
GMOV-20D111K	115	150			180	230 (184~276)				950	320		130
GMOV-20D131K	130	170			200	350 (280~420)				950	360		140
GMOV-20D141K	140	180	< 1	4	220	350 (280~420)	5,000	10,000	± 250	950	380	0.3	155
GMOV-20D151K	150	200		-	240	350 (280~420)	3,000	10,000	1 230	950	420	0.5	168
GMOV-20D171K	175	225			270	350 (280~420)]			950	470	-	190
GMOV-20D231K	230	300			360	500 (400~600)]			1,300	620		255
GMOV-20D251K	250	320			390	500 (400~600)				1,300	675		275
GMOV-20D271K	275	350			430	500 (400~600)]			1,300	730		305
GMOV-20D301K	300	385			470	500 (475~650)]			1,300	800		350
GMOV-20D321K	320	415			510	500 (475~650)				1,300	875		360

(1) Front Level Protection (V_{tp}) defined as measured with 10 % of peak current in accordance with IEC 61051-1.



Applications

AC Line Protection

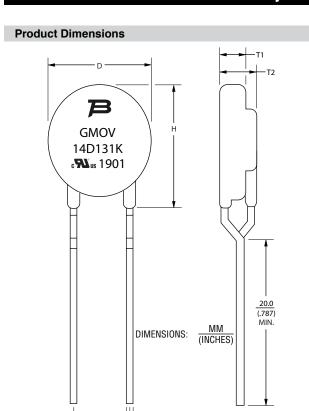
- White goods
- Power line communications
- Smoke alarm systems
- High value consumer goods
- UL1449 SPD

DC Line Protection

- Solar inverters
- Power supplies
- Distribution systems



GMOV[™] Series – 14 & 20 mm Hybrid Protection Component **BOURNS**



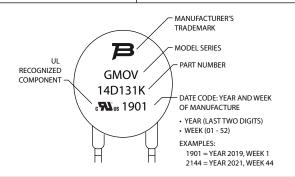
Dimension	GMOV-14DxxxK	GMOV-20DxxxK		
D (Max.)	16.5 (.649)	<u>23.0</u> (.906)		
H (Max.)	<u>20.0</u> (.787)	<u>26.0</u> (1.024)		
T1 (Max.)	<u>5.0</u> (.197)	6.0 (.236)		
T2 (Max.)	8.0 (.315)	9.0 (.354)		
d	$\frac{0.8 \pm 0.1}{(.031 \pm .004)}$	$\frac{1.0 \pm 0.1}{(.039 \pm .004)}$		
E	$\frac{7.5 \pm 1.0}{(.295 \pm .039)}$	$\frac{10.0 \pm 1.0}{(.394 \pm .039)}$		

Industry Standard Compliance

Standard	UL 1449 4th Edition
File Number	<u>E313168</u>

Typical Part Marking

Bourns Part Number	Bourns Part Marking
GMOV-14D450K	14D450K
GMOV-14D500K	14D500K
GMOV-14D650K	14D650K
GMOV-14D950K	14D950K
GMOV-14D111K	14D111K
GMOV-14D131K	14D131K
GMOV-14D141K	14D141K
GMOV-14D151K	14D151K
GMOV-14D171K	14D171K
GMOV-14D231K	14D231K
GMOV-14D251K	14D251K
GMOV-14D271K	14D271K
GMOV-14D301K	14D301K
GMOV-14D321K	14D321K
GMOV-20D450K	20D450K
GMOV-20D500K	20D500K
GMOV-20D650K	20D650K
GMOV-20D950K	20D950K
GMOV-20D111K	20D111K
GMOV-20D131K	20D131K
GMOV-20D141K	20D141K
GMOV-20D151K	20D151K
GMOV-20D171K	20D171K



20D231K

20D251K

20D271K

20D301K

20D321K

Environmental Specifications

GMOV-20D231K

GMOV-20D251K

GMOV-20D271K

GMOV-20D301K

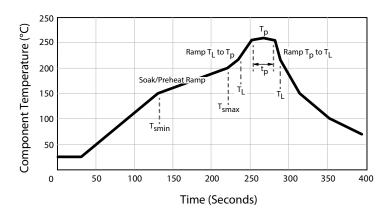
GMOV-20D321K

Moisture Sensitivity Level	1
ESD Classification (HBM)	N/A

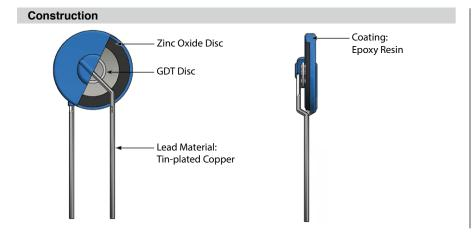
GMOV[™] Series – 14 & 20 mm Hybrid Protection Component **BOURNS**®

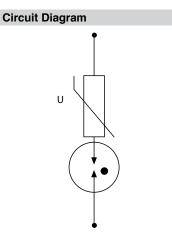
Solder Profile

Users should ensure that they do not exceed the scope of IPC/JEDEC J-STD-020 (Pb-Free) during solder assembly.



Profile Feature	Profile Limits		
Preheat temperature min. (T _{smin}) Preheat temperature max. (T _{smax}) Ramp time (T _{smax} – T _{smin})	150 °C 200 °C 60 – 120 seconds		
Ramp-up rate (T _L to T _p)	3 °C / second max.		
Liquidus temperature (T _L) Time maintained above T _L	217 °C 60 – 150 seconds		
Peak package body temperature	260 °C		
Time within 5 °C of peak temperature (T_p)	30 seconds max.		
Ramp-down rate (T _p to T _L)	6 °C / second max.		
Time from 25 °C to peak temperature	8 minutes max.		





How to Order

Blank = Bulk

Model Designator

GMOV - nnD nn (n) K
Model Designator

GMOV™ = GDT/MOV Hybrid Protection Component

Disc Diameter

14D = 14 mm

20D = 20 mm

RMS Voltage

See Electrical Characteristics Table

Multiplier of Voltage Digits

0 = No multiplier
1 = nn times 10¹

MOV Disc Voltage Tolerance

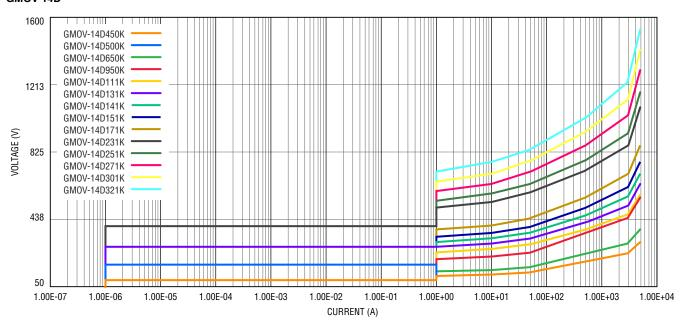
K = 10 %

Packaging

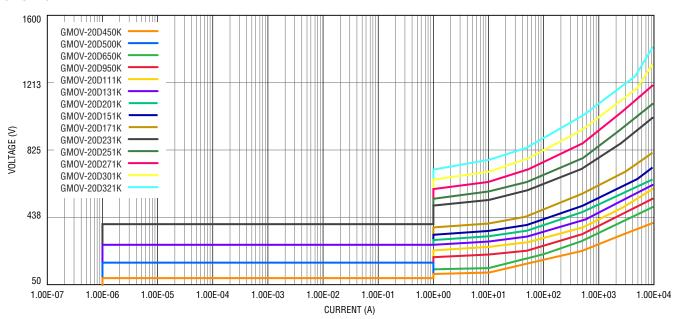
GMOV[™] Series – 14 & 20 mm Hybrid Protection Component **BOURNS**°

V-I Characteristics

GMOV-14D



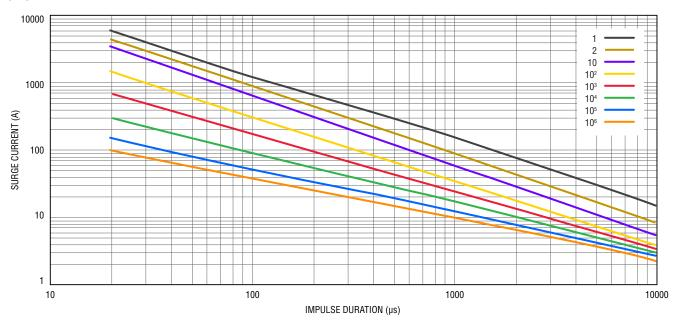
GMOV-20D



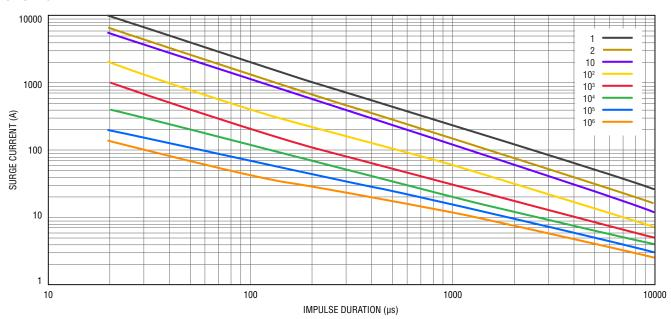
GMOV[™] Series – 14 & 20 mm Hybrid Protection Component

Pulse Rating Curves

GMOV-14D



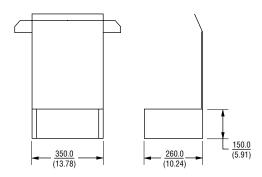
GMOV-20D



GMOV[™] Series – 14 & 20 mm Hybrid Protection Component **BOURNS**®

Packaging Information - 14 mm Disc

BULK



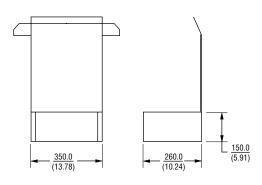
GMOV-14DxxxK: 1600 pcs. per carton

- 200 pcs. per bag;
- · 2 bags per inner box;
- · 4 inner boxes per carton

DIMENSIONS: $\frac{MM}{(INCHES)}$

Packaging Information - 20 mm Disc

BULK



GMOV-20DxxxK: 1000 pcs. per carton

- · 250 pcs. per bag;
- 1 bag per inner box;
- · 4 inner boxes per carton

DIMENSIONS: $\frac{MM}{(INCHES)}$

BOURNS®

Americas: Tel: +1 951-781-5500 • Email: americus@bourns.com

Mexico: Tel: +52-614-478-0400 • Email: mexicus@bourns.com

Asia: Tel: +886-2-2562-4117 • Email: asiacus@bourns.com

EMEA: Tel: +36 88 885 877 • Email: eurocus@bourns.com

www.bourns.com

Legal Disclaimer Notice



This legal disclaimer applies to purchasers and users of Bourns® products manufactured by or on behalf of Bourns, Inc. and its affiliates (collectively, "Bourns").

Unless otherwise expressly indicated in writing, Bourns® products and data sheets relating thereto are subject to change without notice. Users should check for and obtain the latest relevant information and verify that such information is current and complete before placing orders for Bourns® products.

The characteristics and parameters of a Bourns® product set forth in its data sheet are based on laboratory conditions, and statements regarding the suitability of products for certain types of applications are based on Bourns' knowledge of typical requirements in generic applications. The characteristics and parameters of a Bourns® product in a user application may vary from the data sheet characteristics and parameters due to (i) the combination of the Bourns® product with other components in the user's application, or (ii) the environment of the user application itself. The characteristics and parameters of a Bourns® product also can and do vary in different applications and actual performance may vary over time. Users should always verify the actual performance of the Bourns® product in their specific devices and applications, and make their own independent judgments regarding the amount of additional test margin to design into their device or application to compensate for differences between laboratory and real world conditions.

Unless Bourns has explicitly designated an individual Bourns® product as meeting the requirements of a particular industry standard (e.g., IATF 16949) or a particular qualification (e.g., UL listed or recognized), Bourns is not responsible for any failure of an individual Bourns® product to meet the requirements of such industry standard or particular qualification. Users of Bourns® products are responsible for ensuring compliance with safety-related requirements and standards applicable to their devices or applications.

Bourns® products are not recommended, authorized or intended for use in nuclear, lifesaving, life-critical or life-sustaining applications, nor in any other applications where failure or malfunction may result in personal injury, death, or severe property or environmental damage. Unless expressly and specifically approved in writing by two authorized Bourns representatives on a case-by-case basis, use of any Bourns® products in such unauthorized applications might not be safe and thus is at the user's sole risk. Life-critical applications include devices identified by the U.S. Food and Drug Administration as Class III devices and generally equivalent classifications outside of the United States.

Bourns expressly identifies those Bourns® standard products that are suitable for use in automotive applications on such products' data sheets in the section entitled "Applications." Unless expressly and specifically approved in writing by two authorized Bourns representatives on a case-by-case basis, use of any other Bourns® standard products in an automotive application might not be safe and thus is not recommended, authorized or intended and is at the user's sole risk. If Bourns expressly identifies a sub-category of automotive application in the data sheet for its standard products (such as infotainment or lighting), such identification means that Bourns has reviewed its standard product and has determined that if such Bourns® standard product is considered for potential use in automotive applications, it should only be used in such sub-category of automotive applications. Any reference to Bourns® standard product in the data sheet as compliant with the AEC-Q standard or "automotive grade" does not by itself mean that Bourns has approved such product for use in an automotive application.

Bourns® standard products are not tested to comply with United States Federal Aviation Administration standards generally or any other generally equivalent governmental organization standard applicable to products designed or manufactured for use in aircraft or space applications. Bourns expressly identifies Bourns® standard products that are suitable for use in aircraft or space applications on such products' data sheets in the section entitled "Applications." Unless expressly and specifically approved in writing by two authorized Bourns representatives on a case-by-case basis, use of any other Bourns® standard product in an aircraft or space application might not be safe and thus is not recommended, authorized or intended and is at the user's sole risk.

The use and level of testing applicable to Bourns® custom products shall be negotiated on a case-by-case basis by Bourns and the user for which such Bourns® custom products are specially designed. Absent a written agreement between Bourns and the user regarding the use and level of such testing, the above provisions applicable to Bourns® standard products shall also apply to such Bourns® custom products.

Users shall not sell, transfer, export or re-export any Bourns® products or technology for use in activities which involve the design, development, production, use or stockpiling of nuclear, chemical or biological weapons or missiles, nor shall they use Bourns® products or technology in any facility which engages in activities relating to such devices. The foregoing restrictions apply to all uses and applications that violate national or international prohibitions, including embargos or international regulations. Further, Bourns® products and Bourns technology and technical data may not under any circumstance be exported or re-exported to countries subject to international sanctions or embargoes. Bourns® products may not, without prior authorization from Bourns and/or the U.S. Government, be resold, transferred, or re-exported to any party not eligible to receive U.S. commodities, software, and technical data.

To the maximum extent permitted by applicable law, Bourns disclaims (i) any and all liability for special, punitive, consequential, incidental or indirect damages or lost revenues or lost profits, and (ii) any and all implied warranties, including implied warranties of fitness for particular purpose, non-infringement and merchantability.

For your convenience, copies of this Legal Disclaimer Notice with German, Spanish, Japanese, Traditional Chinese and Simplified Chinese bilingual versions are available at:

Web Page: http://www.bourns.com/legal/disclaimers-terms-and-policies

PDF: http://www.bourns.com/docs/Legal/disclaimer.pdf