

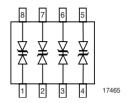
Vishay Semiconductors

Low Capacitance ESD Protection Diode Array for High-Speed **Data Interfaces**

Features

- · Transient protection for data lines as per IEC 61000-4-2 (ESD) 15 kV (air) 8 kV (contact) IEC 61000-4-5 (Lightning) 12 A (tp = $8/20 \mu s$)
- Small package for use in portable electronics
- · Protects two I/O lines
- · Low capacitance for high-speed data lines
- · Low leakage current





Mechanical Data

Case: SO-8 molded Plastic body

Molding Compound Flammability Rating:

UL 94 V-0

Terminals: High temperature soldering guaranteed:

260 °C/10 sec. at terminals

Weight: 0.5 g

Absolute Maximum Ratings

Ratings at 25 °C, ambient temperature unless otherwise specified

Parameter Test condition		Symbol	Value	Unit
Peak pulse power 8/20 μs waveform		P_PPM	300	W

Thermal Characteristics

Ratings at 25 °C, ambient temperature unless otherwise specified

Parameter	Test condition	Symbol	Value	Unit
Operation temperature		T _J	- 55 to + 125	°C
Storage temperature		T _{stg}	- 55 to + 150	°C
Lead soldering temperature (10 sec)		T _L	260	°C

Electrical Characteristics

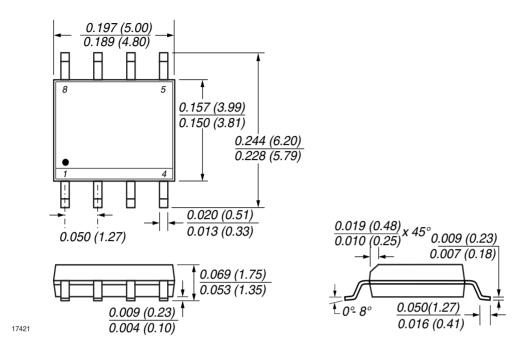
Ratings at 25 °C, ambient temperature unless otherwise specified

Parameter	Test condition	Symbol	Min	Тур.	Max	Unit
Reverse stand-off voltage		V_{RWM}			5	V
Reverse breakdown voltage	I _t = 1 mA	V_{BR}	6			V
Reverse leakage current	V _{RWM} = 5 V	I _R			20	μΑ
Clamping voltage	I _{PP} = 5 A, 8/20 μs waveform	V _C			11	V
	I _{PP} = 1 A, 8/20 μs waveform	V _C			9.8	V
Junction capacitance between I/O pins and GND	V _R = 0 V, f = 1 MHz	C _j			5	pF

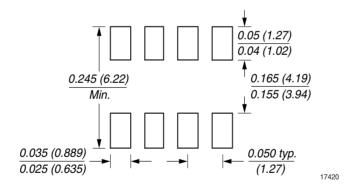
Vishay Semiconductors



Package Dimensions in Inches (mm)



Mounting Pad Layout



www.vishay.com

Document Number 85806

Rev. 3, 18-Jul-03



Vishay Semiconductors

Ozone Depleting Substances Policy Statement

It is the policy of Vishay Semiconductor GmbH to

- 1. Meet all present and future national and international statutory requirements.
- 2. Regularly and continuously improve the performance of our products, processes, distribution and operatingsystems with respect to their impact on the health and safety of our employees and the public, as well as their impact on the environment.

It is particular concern to control or eliminate releases of those substances into the atmosphere which are known as ozone depleting substances (ODSs).

The Montreal Protocol (1987) and its London Amendments (1990) intend to severely restrict the use of ODSs and forbid their use within the next ten years. Various national and international initiatives are pressing for an earlier ban on these substances.

Vishay Semiconductor GmbH has been able to use its policy of continuous improvements to eliminate the use of ODSs listed in the following documents.

- 1. Annex A, B and list of transitional substances of the Montreal Protocol and the London Amendments respectively
- 2. Class I and II ozone depleting substances in the Clean Air Act Amendments of 1990 by the Environmental Protection Agency (EPA) in the USA
- 3. Council Decision 88/540/EEC and 91/690/EEC Annex A, B and C (transitional substances) respectively.

Vishay Semiconductor GmbH can certify that our semiconductors are not manufactured with ozone depleting substances and do not contain such substances.

We reserve the right to make changes to improve technical design and may do so without further notice.

Parameters can vary in different applications. All operating parameters must be validated for each customer application by the customer. Should the buyer use Vishay Semiconductors products for any unintended or unauthorized application, the buyer shall indemnify Vishay Semiconductors against all claims, costs, damages, and expenses, arising out of, directly or indirectly, any claim of personal damage, injury or death associated with such unintended or unauthorized use.

> Vishay Semiconductor GmbH, P.O.B. 3535, D-74025 Heilbronn, Germany Telephone: 49 (0)7131 67 2831, Fax number: 49 (0)7131 67 2423

www.vishay.com

Rev. 3, 18-Jul-03