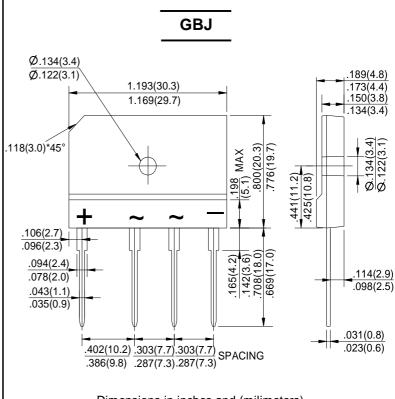


GLASS PASSIVATED BRIDGE RECTIFIERS

REVERSE VOLTAGE - 600 Volts FORWARD CURRENT - 6.0 Amperes

FEATURES

- ●Rating 600V PRV
- Ideal for printed circuit board
- Low forward voltage drop, high current capability
- Reliable low cost construction utilizing molded plastic technique results in inexpensive product
- The plastic material has U/L flammability classification 94V-0



Dimensions in inches and (milimeters)

MAXIMUM RATINGS AND ELECTRICAL CHARACTERISTICS

Rating at 25°C ambient temperature unless otherwise specified.

Single phase, half wave ,60Hz, resistive or inductive load.

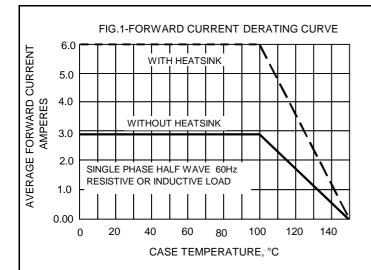
For capacitive load, derate current by 20%

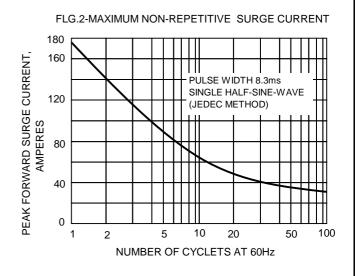
CHARACTERISTICS	SYMBOL	GBJ606F	UNIT
Maximum Recurrent Peak Reverse Voltage	VRRM	600	V
Maximum RMS Voltage	VRMS	420	V
Maximum DC Blocking Voltage	VDC	600	V
Maximum Average Forward (with heatsink Note 2) Rectified Current @ Tc=100°C (without heatsink)	I(AV)	6.0 2.8	А
Peak Forward Surge Current 8.3ms Single Half Sine-Wave Super Imposed on Rated Load (JEDEC Method)	IFSM	175	А
Maximum Forward Voltage at 3.0A DC	VF	0.95	V
Maximum DC Reverse Current @ TJ=25℃ at Rated DC Blocking Voltage @ TJ=125℃	lr lr	10.0 500	μА
I ² t Rating for Fusing (t<8.3ms)	l ² t	120	A ² s
Typical Junction Capacitance Per Element (Note1)	Cı	55	pF
Operating Temperature Range	TJ	-55 to +150	$^{\circ}$
Storage Temperature Range	Тѕтс	-55 to +150	°C

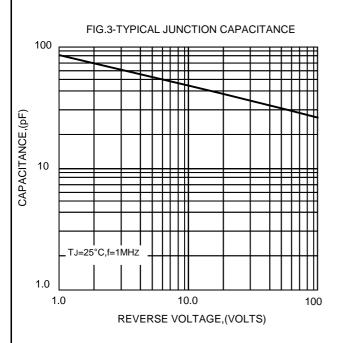
NOTES: 1.Measured at 1.0MHz and applied reverse voltage of 4.0V DC.

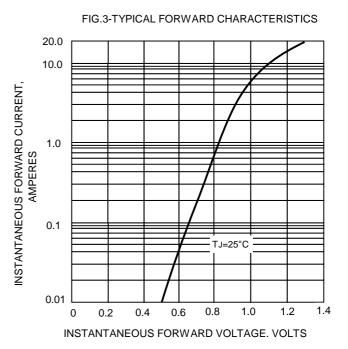
2.Device mounted on 75mm*75mm*1.6mm Cu plate heatsink.

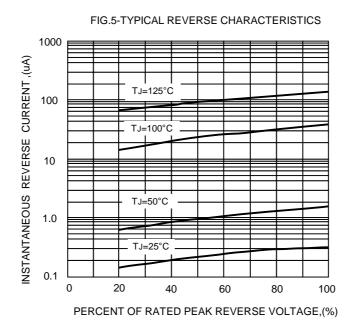












REV. 1, 18-Oct-2013