

Cree® XLamp® CXA1820 LED



PRODUCT DESCRIPTION

The XLamp CXA1820 LED array expands Cree's family of high-flux, multi-die arrays, offering high performance in an easy-to-use platform. With XLamp lighting-class reliability, the CXA1820's uniform emitting surface enables both directional and non-directional lighting applications and luminaire designs. Available in 2-step and 4-step color consistency, featuring a 12-mm optical source, the CXA1820 brings new levels of flux and efficacy to this form factor.

FEATURES

- Available in 4-step and 2-step EasyWhite® bins at 2700 K, 3000 K, 3500 K, 4000 K and 5000 K CCT
- Available in ANSI white bins at 4000 K and 5000 K CCT
- Available in 70-, 80-, 90- and 93-minimum CRI options
- Forward voltage: 37 V
- 85 °C binning and characterization
- Maximum drive current:
 1050 mA
- 115° viewing angle, uniform chromaticity profile
- Top-side solder connections
- Thermocouple attach point
- NEMA SSL-3 2011 standard flux bins

TABLE OF CONTENTS

Characteristics 2
Operating Limits 2
Flux Characteristics, EasyWhite
Order Codes and Bins 3
Flux Characteristics, ANSI White
Order Codes and Bins 5
Relative Spectral Power Distribution . 6
Electrical Characteristics 6
Relative Luminous Flux 7
Typical Spatial Distribution 8
Performance Groups - Brightness 8
Performance Groups - Chromaticity 9
Cree EasyWhite Bins Plotted on the
1931 CIE Color Space10
Cree ANSI White Bins Plotted on
the 1931 CIE Color Space11
Bin and Order Code Formats12
Mechanical Dimensions12
Thermal Design13
Notes14
Packaging15



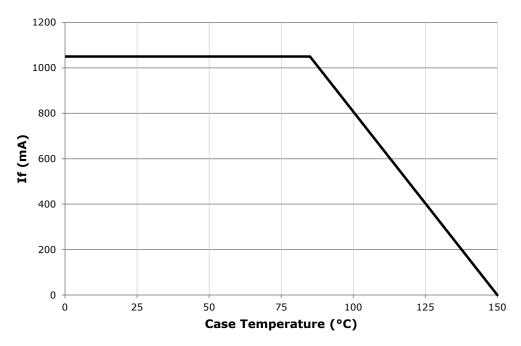
CHARACTERISTICS

Characteristics	Unit	Minimum	Typical	Maximum
Viewing angle (FWHM)	degrees		115	
ESD withstand voltage (HBM per Mil-Std-883D)	V			8000
DC forward current	mA			1050*
Reverse current	mA			0.1
Forward voltage (@ 550 mA, 85 °C)	V		37	
Forward voltage (@ 550 mA, 25 °C)	V			42

^{*} Refer to the Operating Limits section.

OPERATING LIMITS

The maximum current rating of the CXA1820 is dependent on the case temperature (Tc) when the LED has reached thermal equilibrium under steady-state operation. Please refer to the Mechanical Dimensions section on page 12 for the location of the Tc measurement point.





FLUX CHARACTERISTICS, EASYWHITE ORDER CODES AND BINS ($I_F = 550 \text{ mA}$, $T_J = 85 \text{ °C}$)

The following tables provide order codes for XLamp CXA1820 LEDs. For a complete description of the order code nomenclature, please reference Bin and Order Code Formats (page 12).

ССТ	CI	RI	Min.	Base Order Codes Min. Luminous Flux @ 550 mA		2.	-Step Order Code	4-	Step Order Code
Range	Min	Тур	Group	Flux (lm) @ 85 °C	Flux (lm) @ 25 °C*	Chromaticity Region		Chromaticity Region	
			Q4	2260	2560		CXA1820-0000-000N00Q450H		CXA1820-0000-000N00Q450F
	70	75	R2	2420	2741	50H	CXA1820-0000-000N00R250H	50F	CXA1820-0000-000N00R250F
			R4	2600	2916		CXA1820-0000-000N00R450H		CXA1820-0000-000N00R450F
			P4	1965	2226		CXA1820-0000-000N0HP450H		CXA1820-0000-000N0HP450F
5000 K	80		Q2	2100	2379	50H	CXA1820-0000-000N0HQ250H	50F	CXA1820-0000-000N0HQ250F
3000 K	80		Q4	2260	2560	3011	CXA1820-0000-000N0HQ450H	301	CXA1820-0000-000N0HQ450F
			R2	2420	2741	1 CXA1820-0000-000N0HR250H		CXA1820-0000-000N0HR250F	
			N4	1710	1937	50H	CXA1820-0000-000N0UN450H		CXA1820-0000-000N0UN450F
	90	95	P2	1830	2073		CXA1820-0000-000N0UP250H	50F	CXA1820-0000-000N0UP250F
			P4	1965	2226		CXA1820-0000-000N0UP450H		CXA1820-0000-000N0UP450F
			Q2	2100	2379		CXA1820-0000-000N00Q240H		CXA1820-0000-000N00Q240F
	70	75	Q4	2260	2560	40H	CXA1820-0000-000N00Q440H	40F	CXA1820-0000-000N00Q440F
			R2	2420	2741		CXA1820-0000-000N00R240H		CXA1820-0000-000N00R240F
			P4	1965	2226		CXA1820-0000-000N0HP440H		CXA1820-0000-000N0HP440F
4000 K	80		Q2	2100	2379	40H	CXA1820-0000-000N0HQ240H	40F	CXA1820-0000-000N0HQ240F
			Q4	2260	2560		CXA1820-0000-000N0HQ440H		CXA1820-0000-000N0HQ440F
			N2	1590	1801		CXA1820-0000-000N0UN240H		CXA1820-0000-000N0UN240F
	90	90 95 N4 17	1710	1937	40H	CXA1820-0000-000N0UN440H	40F	CXA1820-0000-000N0UN440F	
			P2	1830	2073		CXA1820-0000-000N0UP240H		CXA1820-0000-000N0UP240F
			P4	1965	2226		CXA1820-0000-000N00P435H		CXA1820-0000-000N00P435F
	80		Q2	2100	2379	35H	CXA1820-0000-000N00Q235H	35F	CXA1820-0000-000N00Q235F
3500 K			Q4	2260	2560		CXA1820-0000-000N00Q435H		CXA1820-0000-000N00Q435F
3300 K			M4	1485	1685		CXA1820-0000-000N0YM435h		CXA1820-0000-000N0YM435F
	93	95	N2	1590	1801	35H	CXA1820-0000-000N0YN235H	35F	CXA1820-0000-000N0YN235F
			N4	1710	1937		CXA1820-0000-000N0YN435H		CXA1820-0000-000N0YN435F

Notes

- Cree maintains a tolerance of ±7% on flux and power measurements, ±0.005 on chromaticity (CCx, CCy) measurements and a tolerance of ±2 on CRI measurements.
- * Flux values @ 25 °C are calculated and for reference only.



FLUX CHARACTERISTICS, EASYWHITE ORDER CODES AND BINS ($I_F = 550$ mA, $T_J = 85$ °C) - CONTNUED

сст	CI	RI	Min.	Base Order Codes Min. Luminous Flux @ 550 mA		2.	2-Step Order Code		-Step Order Code	
Range I	Min	Тур	Group	Flux (lm) @ 85°C	Flux (lm) @ 25 °C*	Chromaticity Region		Chromaticity Region		
			P4	1965	2226		CXA1820-0000-000N00P430H		CXA1820-0000-000N00P430F	
	80		Q2	2100	2379	30H	CXA1820-0000-000N00Q230H	30F	CXA1820-0000-000N00Q230F	
			Q4	2260	2535		CXA1820-0000-000N00Q430H		CXA1820-0000-000N00Q430F	
			M4	1485	1682		CXA1820-0000-000N0UM430H		CXA1820-0000-000N0UM430F	
3000 K	90		N2	1590	1801	30H	CXA1820-0000-000N0UN230H	205	CXA1820-0000-000N0UN230F	
3000 K	90		N4	1710	1937	30H	CXA1820-0000-000N0UN430H	30F	CXA1820-0000-000N0UN430F	
			P2	1830	2073		CXA1820-0000-000N0UP230H		CXA1820-0000-000N0UP230F	
			M2	1380	1563		CXA1820-0000-000N0YM230H	30F	CXA1820-0000-000N0YM230F	
	93	95	M4	1485	1682	30H	CXA1820-0000-000N0YM430H		CXA1820-0000-000N0YM430F	
			N2	1590	1801		CXA1820-0000-000N0YN230H		CXA1820-0000-000N0YN230F	
			P2	1830	2073		CXA1820-0000-000N00P227H		CXA1820-0000-000N00P227F	
	80		P4	1965	2226	27H	CXA1820-0000-000N00P427H	27F	CXA1820-0000-000N00P427F	
			Q2	2100	2379		CXA1820-0000-000N00Q227H		CXA1820-0000-000N00Q227F	
			M2	1380	1563		CXA1820-0000-000N0UM227H		CXA1820-0000-000N0UM227F	
2700 14	00		M4	1485	1682 CXA1820-0000-000N0UM427H	275	CXA1820-0000-000N0UM427F			
2700 K	90		N2	1590	1801	27H	CXA1820-0000-000N0UN227H	27F	CXA1820-0000-000N0UN227F	
			N4	1710	1937		CXA1820-0000-000N0UN427H		CXA1820-0000-000N0UN427F	
			K4	1290	1436		CXA1820-0000-000N0YK427H		CXA1820-0000-000N0YK327F	
	93	95	M2	1380	1563	27H	CXA1820-0000-000N0YM227H	27F	CXA1820-0000-000N0YM227F	
				M4	1485	1682		CXA1820-0000-000N0YM427H		CXA1820-0000-000N0YM427F

Notes

- Cree maintains a tolerance of ±7% on flux and power measurements, ±0.005 on chromaticity (CCx, CCy) measurements and a tolerance of ±2 on CRI measurements.
- * Flux values @ 25 °C are calculated and for reference only.



FLUX CHARACTERISTICS, ANSI WHITE ORDER CODES AND BINS ($I_F = 550 \text{ mA}$, $T_J = 85 \text{ °C}$)

The following tables provide order codes for XLamp CXA1820 LEDs. For a complete description of the order code nomenclature, please reference Bin and Order Code Formats (page 12).

CCT Range	CI	RI		Base Order Cod Iin. Luminous F @ 550 mA		Chromaticity Regions	Order Code		
	Min	Тур	Group	Flux (lm) @ 85 °C	Flux (lm) @ 25 °C*				
			Q4	2260	2560		CXA1820-0000-000N00Q40E3		
	70	75	R2	2420	2741	3A0, 3B0, 3C0, 3D0	CXA1820-0000-000N00R20E3		
			R4	2600	2916		CXA1820-0000-000N00R40E3		
			P4	1965	2226		CXA1820-0000-000N0HP40E3		
5000 K	80		Q2	2100	2379	3A0, 3B0, 3C0, 3D0	CXA1820-0000-000N0HQ20E3		
3000 K	80	80		Q4	2260	2560	3AU, 3BU, 3CU, 3DU	CXA1820-0000-000N0HQ40E3	
			R2	2420	2741		CXA1820-0000-000N0HR20E3		
			N4	1710	1937	3A0, 3B0, 3C0, 3D0	CXA1820-0000-000N0UN40E3		
	90	95	P2	1830	2073		CXA1820-0000-000N0UP20E3		
			P4	1965	2226		CXA1820-0000-000N0UP40E3		
	70		Q2	2100	2379		CXA1820-0000-000N00Q20E5		
		75	Q4	2260	2560	5A0, 5B0, 5C0, 5D0	CXA1820-0000-000N00Q40E5		
			R2	2420	2741		CXA1820-0000-000N00R20E5		
			P4	1965	2226		CXA1820-0000-000N0HP40E5		
4000 K	80		Q2	2100	2379	5A0, 5B0, 5C0, 5D0	CXA1820-0000-000N0HQ20E5		
			Q4	2260	2560		CXA1820-0000-000N0HQ40E5		
			N2	1590	1801		CXA1820-0000-000N0UN20E5		
	90	95	N4	1710	1937	5A0, 5B0, 5C0, 5D0	CXA1820-0000-000N0UN40E5		
			P2	1830	2073		CXA1820-0000-000N0UP20E5		

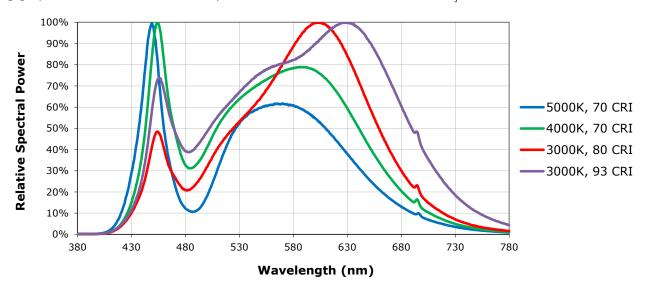
Notes

- Cree maintains a tolerance of ±7% on flux and power measurements, ±0.005 on chromaticity (CCx, CCy) measurements and a tolerance of ±2 on CRI measurements.
- * Flux values @ 25 °C are calculated and for reference only.



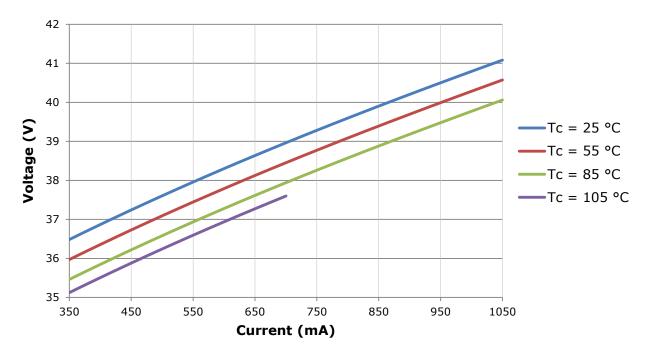
RELATIVE SPECTRAL POWER DISTRIBUTION ($I_F = 550 \text{ mA}, T_J = 85 \text{ °C}$)

The following graph is the result of a series of pulsed measurements at 550 mA and $T_1 = 85$ °C.



ELECTRICAL CHARACTERISTICS

The following graph is the result of a series of steady-state measurements.



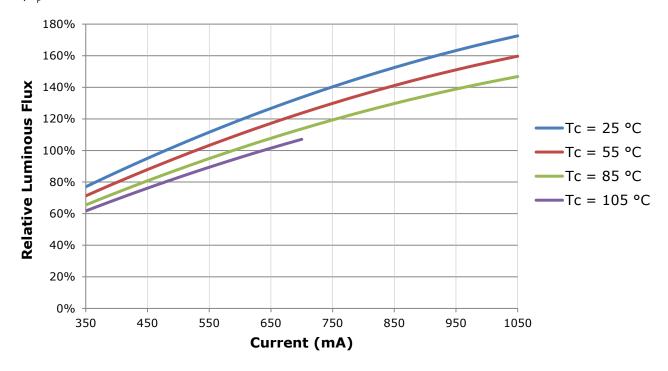


RELATIVE LUMINOUS FLUX

The relative luminous flux values provided below are the ratio of:

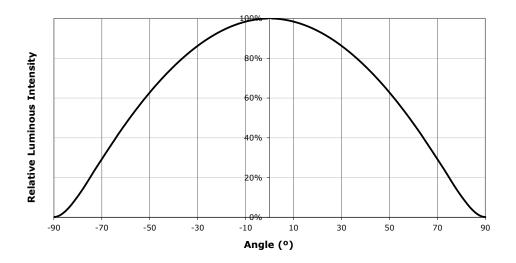
- Measurements of CXA1820 at steady-state operation at the given conditions, divided by
- Flux measured during binning, which is a pulsed measurement at 550 mA at $T_1 = 85$ °C.

For example, at steady-state operation of Tc = 55 °C, I_F = 850 mA, the relative luminous flux ratio is 140% in the chart below. A CXA1820 LED that measures 2100 lm during binning will deliver 2940 lm (2100 * 1.4) at steady-state operation of Tc = 55 °C, I_F = 850 mA.





TYPICAL SPATIAL DISTRIBUTION



PERFORMANCE GROUPS - BRIGHTNESS ($I_F = 550 \text{ mA}$, $T_J = 85 \text{ °C}$)

XLamp CXA1820 LEDs are tested for luminous flux and placed into one of the following bins.

Group Code	Min. Luminous Flux @ 550 mA	Max. Luminous Flux @ 550 mA
K4	1290	1380
M2	1380	1485
M4	1485	1590
N2	1590	1710
N4	1710	1830
P2	1830	1965
P4	1965	2100
Q2	2100	2260
Q4	2260	2420
R2	2420	2600
R4	2600	2780



PERFORMANCE GROUPS - CHROMATICITY (T₁ = 85 °C)

XLamp CXA1820 LEDs are tested for chromaticity and placed into one of the regions defined by the following bounding coordinates.

EasyWhi	EasyWhite Color Temperatures – 4-Step					
Code	ССТ	х	У			
		0.3407	0.3459			
50F	5000K	0.3415	0.3586			
SUF	5000K	0.3499	0.3654			
		0.3484	0.3521			
		0.3744	0.3685			
40F	4000K	0.3782	0.3837			
401	4000K	0.3912	0.3917			
		0.3863	0.3758			
		0.3981	0.3800			
35F	3500K	0.4040	0.3966			
221	3300K	0.4186	0.4186 0.4037			
		0.4116	0.3865			
		0.4242	0.3919			
30F	3000K	0.4322	0.4096			
301	3000K	0.4449 0.41				
		0.4359	0.3960			
		0.4475	0.3994			
27F	2700K	0.4573	0.4178			
۷/۲	2700K	0.4695	0.4207			
		0.4589	0.4021			

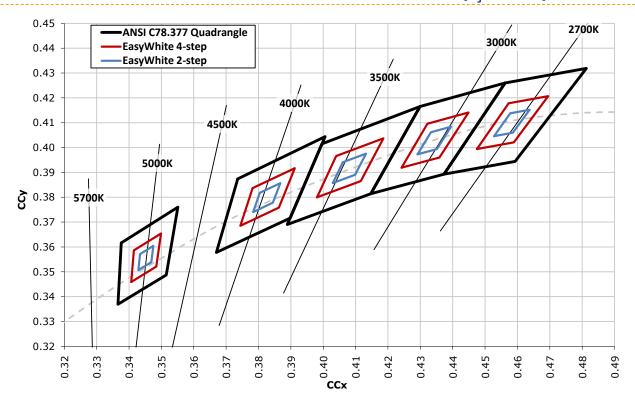
EasyWhi	te Color Ter	nperatures	– 2-Step
Code	ССТ	х	У
		0.3429	0.3507
50H	5000K	0.3434	0.3571
30П	3000K	0.3475	0.3604
		0.3469	0.3539
		0.3784	0.3741
40H	4000K	0.3804	0.3818
4011	4000K	0.3867	0.3857
		0.3844	0.3778
		0.4030	0.3857
35H	3500K	0.4061	0.3941
3311	3300K	0.4132	0.3976
		0.4099	0.3890
		0.4291	0.3973
30H	3000K	0.4333	0.4062
3011	3000K	0.4395	0.4084
		0.4351 0.399	0.3994
		0.4528	0.4046
27H	2700K	0.4578	0.4138
2/Π	2700K	0.4638	0.4152
		0.4586	0.4060

ANSI White Bins							
Code	ССТ	Bin Code	x	у			
			.3371	.3490			
		3A0	.3451	.3554			
		SAU	.3440	.3427			
			.3366	.3369			
			.3376	.3616			
		3B0	.3463	.3687			
		300	.3451	.3554			
053	FOOOK		.3371	.3490			
0E3	5000K		.3463	.3687			
		3C0	.3551	.3760			
		300	.3533	.3620			
			.3451	.3554			
			.3451	.3554			
		3D0	.3533	.3620			
		300	.3515	.3487			
			.3440	.3427			

ANSI White Bins							
Code	ССТ	Bin Code	x	У			
			.3670	.3578			
		5A0	.3702	.3722			
		SAU	.3825	.3798			
			.3783	.3646			
			.3702	.3722			
		5B0	.3736	.3874			
		360	.3869	.3958			
0E5	4000K		.3825	.3798			
UES	4000K	5C0	.3825	.3798			
			.3869	.3958			
		300	.4006	.4044			
			.3950	.3875			
			.3783	.3646			
		ED0	.3825	.3798			
		5D0	.3950	.3875			
			.3898	.3716			

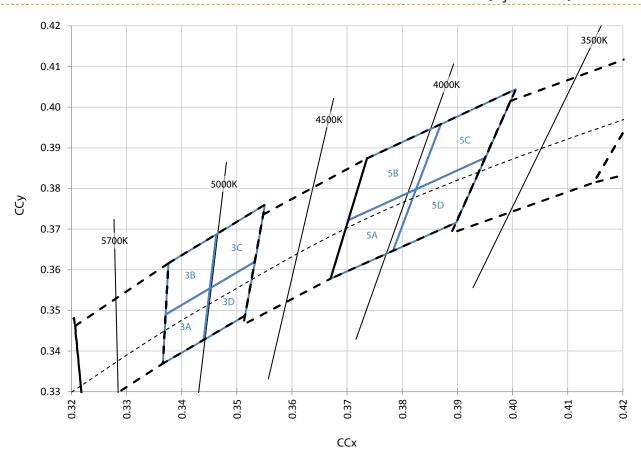


CREE EASYWHITE BINS PLOTTED ON THE 1931 CIE COLOR SPACE (T, = 85 °C)





CREE ANSI WHITE BINS PLOTTED ON THE 1931 CIE COLOR SPACE (T, = 85 °C)

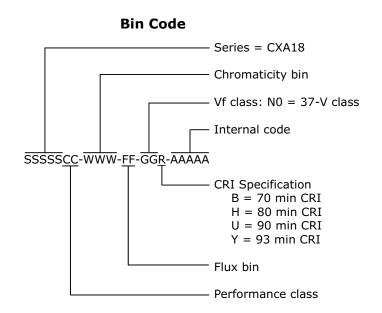




BIN AND ORDER CODE FORMATS

Bin codes and order codes are configured as follows:

Series = CXA18 Internal code CRI Specification 0 = Standard CRI H = 80 min CRI U = 90 min CRI Y = 93 min CRI Y = 93 min CRI Kit code Vf class: N0 = 37-V class Performance class



MECHANICAL DIMENSIONS

Dimensions are in mm.
Tolerances unless otherwise

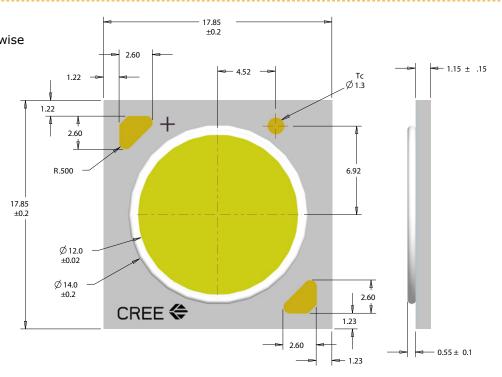
specified:

.x <u>+</u> .10

.xx \pm .03

.xxx <u>+</u> .010

x° <u>+</u> 1°





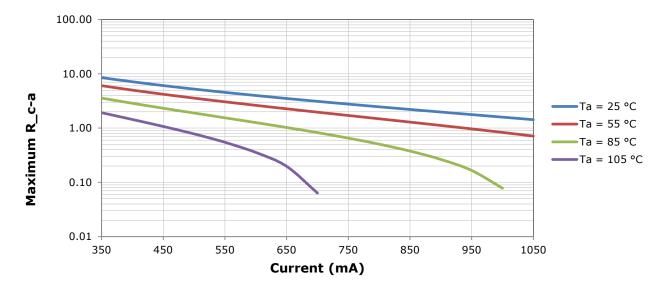
THERMAL DESIGN

The CXA family of LED arrays can include over a hundred different LED die inside one package, and thus over a hundred different junction temperatures (T_j) . Cree has intentionally removed junction-temperature-based operating limits and replaced the commonplace maximum T_j calculations with maximum ratings based on forward current (I_F) and case temperature (Tc). No additional calculations are required to ensure the CXA LED is being operated within its designed limits. Please refer to page 2 for the Operating Limit specification.

Cree has measured the temperature at the bottom of the package, commonly referred to as the solder point (T_{SP}) , and found this value to be equivalent to the temperature at the Tc location at the top of the package once the LED has reached thermal equilibrium. There is no need to calculate for T_{J} inside the package, as the thermal management design process, specifically from T_{SP} to ambient (T_{a}) , remains identical to any other LED component. For more information on thermal management of Cree XLamp LEDs, please refer to the XLamp Thermal Management application note at www.cree.com/xlamp_app_notes/thermal_management. For CXA soldering recommendations and more information on thermal interface materials (TIM) and connection methods, please refer to the Cree XLamp CXA Family LEDs soldering and handling document at www.cree.com/xlamp_app_notes/CXA_SH.

To keep the CXA1820 LED at or below the maximum rated Tc, the case to ambient temperature thermal resistance (R_c -a) must be at or below the maximum R_c -a value shown on the following graph, depending on the operating environment. The y-axis in the graph is a base 10 logarithmic scale.

As the figure at right shows, the R_c -a value is the sum of the thermal resistance of the TIM (R_t) plus the thermal resistance of the heat sink (R_t).





NOTES

Lumen Maintenance Projections

Cree now uses standardized IES LM-80-08 and TM-21-11 methods for collecting long-term data and extrapolating LED lumen maintenance. For information on the specific LM-80 data sets available for this LED, refer to the public LM-80 results document at www.cree.com/xlamp_app_notes/LM80_results.

Please read the XLamp Long-Term Lumen Maintenance application note at www.cree.com/xlamp_app_notes/lumen_maintenance for more details on Cree's lumen maintenance testing and forecasting. Please read the XLamp Thermal Management application note at www.cree.com/xlamp_app_notes/thermal_management for details on how thermal design, ambient temperature, and drive current affect the LED junction temperature.

Vision Advisory Claim

Users should be cautioned not to stare at the light of this LED product. The bright light can damage the eye.



PACKAGING

Cree CXA1820 LEDs are packaged in trays of 20. Five trays are sealed in an anti-static bag and placed inside a carton, for a total of 100 LEDs per carton. Each carton contains 100 LEDs from the same performance bin.

