BL8051

60V Input / 5V Output Linear Regulator

DESCRIPTION

BL8051 is a three-terminal positive regulator with an output voltage of 5.0V and output current up to 100mA. The device features a typical output tolerance of $\pm 5\%$. And its input voltage can stand a voltage as high as 60V.

BL8051 includes high accuracy voltage reference, error amplifier, TSD circuit and output driver module.

BL8051 offers thermal shut down functions to assure the stability of chip and power system.

BL8051 is available in SOT89-3,TO-92 and TO-220 power packages $_{\circ}$

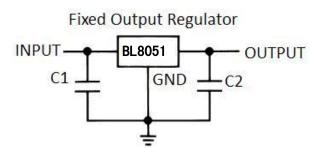
FEATURES

- Maximum output current up to 100mA
- Output voltage tolerances of ±5% over the temperature range
- Internal thermal over-temperature protection
- High input voltage (up to 60V)
- Low Power Consumption:80uA (Typ.)
- Available in plastic TO-92 and plastic TO-220 packages
- No external components

APPLICATIONS

- Battery Powered equipment
- Communication equipment
- Audio/Video equipment

TYPICAL APPLICATION

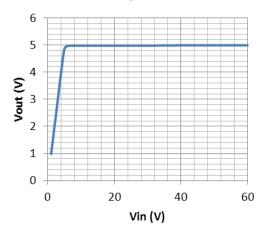


Application circuit of BL8051

NOTE: Input capacitor (C1=0.33uF) and Output capacitor (C2=0.1uF) are recommended in all application circuit. Tantalum capacitor is recommended.

ELECTRICAL CHARACTERISTICS

Line Regulation

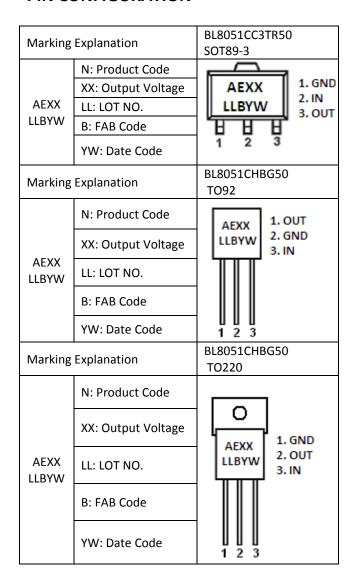


ORDERING INFORMATION

BL8051 1 2 3 4 5

Code	Description		
1	Temperature&Rohs:		
	C:-40~85°C ,Pb Free Rohs Std.		
	Package type:		
2	C3:SOT-89-3		
	H:TO-92		
	N: TO220		
3	Packing type:		
	TR:Tape&Reel (Standard)		
	BG:Bag (TO-92)		
4	Output voltage:		
	e.g. 11=1.1V		
	15=1.5V		
	55=5.5V		
	Voltage accuracy:		
5	2=±2%		
	Blank(default)=±5%		

PIN CONFIGURATION



RECOMMENDED WORK CONDITIONS

Parameter	Value		
Input Voltage Range	7V - 60V		
Operating Junction Temperature(Tj)	-20°C −85°C		

ABSOLUTE MAXIMUM RATING

Parameter		Value		
Max Input Voltage		60V		
Max Output Current		100mA		
Operating Junction Temperature(Tj)		150°C		
Ambient Temperature(Ta)		-40°C –85°C		
Power Dissipation	TO-92	0.5 W		
	TO-220	1 W		
	SOT89-3	0.5W		
Storage Temperature(Ts)		-40°C -150°C		
Lead Temperature & Time		260°C, 10s		

Note:

- Exceed these limits may cause damage to the device.
- Exposure to absolute maximum rating conditions may affect device reliability.

ELECTRICAL CHARACTERISTICS

(Test Conditions: Cin=0.33uF,Cout=0.1uF,Ta=25°C, Unless otherwise specified.)

Symbol	Parameter	Conditions	Min	Тур	Max	Unit
Vin	Input Voltage				60	V
Vout	Output Voltage	1mA≤lout≤40mA 7V≤Vin≤20V	4.75	5.0	5.25	V
ΔVout	Line Regulation	7V≤Vin≤20V	-	-	200	mV
ΔVout	Load Regulation	1mA≤lout≤100mA	-	-	150	mV
Iout(Max.	Maximum Output	Vin-Vout=1.5V	100			mA
Iq	Quiescent Current	Vin-Vout=1.25V	-	0.08	0.15	mA
ΔV/ΔΤ	Temperature coefficient	Vin=6.5V, 25℃≤ Temp ≤85℃			±100	ppm
TSD	Over Temperature	Vin=6.5V, lout=1mA	150			$^{\circ}$
θ_{JC}		TO-92		10		
	Thermal Resistor	TO-220		4.5		℃/
		SOT89-3		20		W

Note1: All test are conducted under ambient temperature 25°C and within a short period of time 20ms

BLOCK DIAGRAM

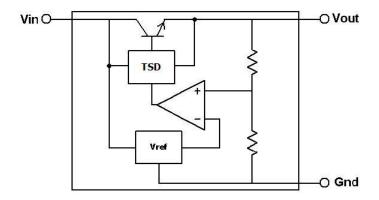


Fig.1 Block Diagram

EXPLANATION and THERMAL CONSIDERATION

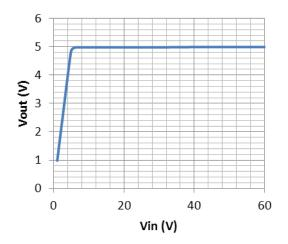
BL8051 is a series of low dropout voltage and low power consumption regulator. Its application circuit is very simple, which only needs two outside capacitors.

We have to take heat dissipation into great consideration when voltage of input is high. Because in such cases, the power dissipation consumed by BL8051 is very large. LC1029 uses SOT-89-3 package type and its thermal resistance is about 20°C/W. And the copper area of application board can affect the total thermal resistance. If copper area is 5cm*5cm (two sides), the resistance is about 30°C/W. So the total thermal resistance is about 20°C/W + 30°C/W. We can decrease total thermal resistance by increasing copper area in application board. When there is no good heat dissipation copper are in PCB, the total thermal resistance will be as high as 120°C/W, then the power dissipation of BL8051 could allow on itself is less than 1W. And furthermore, BL8051 will work at junction temperature higher than 125°C under such condition and no lifetime is guaranteed.

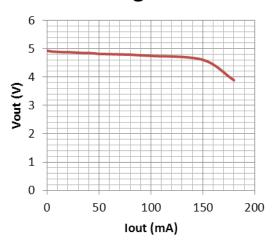
TYPICAL PERFORMANCE CHARACTERISTICS

(T=25°C unless specified.)

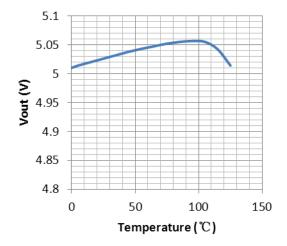
Line Regulation



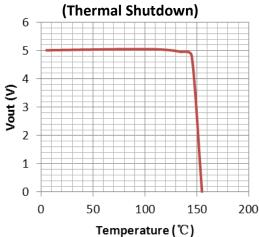
Load Regulation



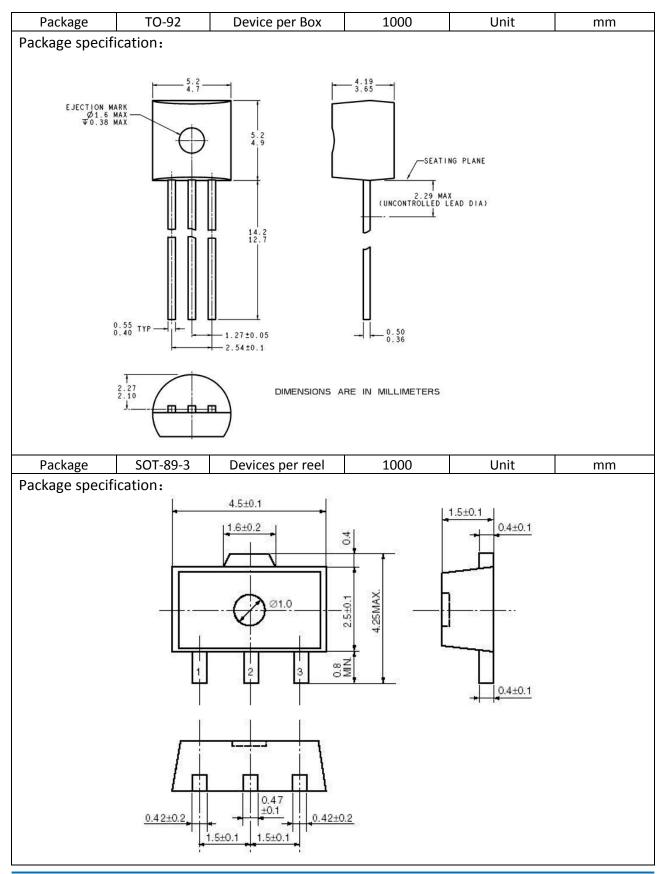
Temperature Coefficent



TSD



PACKAGE OUTLINE



PACKAGE OUTLINE (Continued)

