### 909查询23的28的模应商DISCRETE/OPTO)

99D 16695 D T-39-09

INDUSTRIAL APPLICATIONS



### SEMICONDUCTOR

### 2 S K 5 2 8

#### TECHNICAL DATA

SILICON N CHANNEL MOS TYPE  $(\pi-MOS)$ 

TOSHIBA FIELD EFFECT TRANSISTOR

HIGH SPEED, HIGH VOLTAGE SWITCHING APPLICATIONS. SWITCHING REGULATOR, DC-DC CONVERTER AND MOTOR DRIVE APPLICATIONS.

#### FEATURES:

- . High Breakdown Voltage: V(BR)DSS=400V
  . High Forward Transfer Admittance: |Yfs|=1.2S(Typ.)
  . Low Leakage Current: IGSS=±100nA(Max.) @ VGS=±20V IDSS=1mA (Max.) @ VDS=400V : Vth=1.5~3.5V @ ID=1mA
- . Enhancement-Mode
- TO-220 Isolation Package Which Requires Neither Insulating Bushing Nor Mica Insulator.

#### MAXIMUM RATINGS (Ta=25°C)

141/(211011 11111111111111111111111111111111					
CHARACTERISTIC		SYMBOL	RATING	UNIT	
Drain-Source Voltage		VDSX	400	v	
Gate-Source Voltage		V <sub>GSS</sub>	±20	v	
Drain Current	DC	ID	2	A	
	Pulse	IDP	4		
Drain Power Dissipation (Tc=25°C)		PD	30	W	
Channel Temperature		Tch	150	°C	
Storage Temperature Range		Tstg	-55~150	°C	

Unit in mm 103 MAX 2.54±0.25 254±025 +025 05-010 1. GATE 2. DRAIN 3. SOURCE JEDEC EIAJ 2-10L1B TOSHIBA

Weight: 2.1g

FIECTRICAL CHARACTERISTICS (Ta=25°C)

ELECTRICAL CHARACTERISTICS (18-23 C)							
CHARACTERISTIC		SYMBOL	TEST CONDITION	MIN.	TYP.	MAX.	UNIT
Gate Leakage Current		IGSS	V <sub>G</sub> S=±20V, V <sub>D</sub> S=0	-		±100	nΑ
Drain Cut-off Current		IDSS	V <sub>DS</sub> =400V, V <sub>GS</sub> =0	-		1.0	mA
Drain-Source Breakdown Voltage		V(BR)DSS	ID=10mA, VGS=0	400	-	-	V
Gate Threshold Voltage		Vth	VDS=10V, ID=1mA	1.5	-	3.5	V
Forward Transfer Admittance		lYfsl	V <sub>DS</sub> =10V, I <sub>D</sub> =1A	0.6	1.2		S
Drain-Source ON Resistance		R <sub>DS</sub> (ON)	I <sub>D</sub> =1A, V <sub>GS</sub> =10V	-	1.6	2.2	Ω
Drain-Source ON Voltage		V <sub>DS</sub> (ON)	I <sub>D</sub> =4A, V <sub>GS</sub> =10V	-	8.5	12	V
Input Capacitance		Ciss	V <sub>DS</sub> =10V, V <sub>GS</sub> =0, f=1MHz	-	410	600	рF
Reverse Transfer Capacitance		Crss	VDS=10V, VGS=0, f=1MHz	-	35	70	рF
Output Capacitance		Coss	VDS=10V, VGS=0, f=1MHz	-	115	170	pF
Switching Time	Rise Time	tr	$\begin{array}{c ccccccccccccccccccccccccccccccccccc$	-	20	40	ns
	Turn-on Time	ton		-	30	60	ns
	Fall Time	tf		-	35	70	ns
	Turn-off Time	toff		-	100	200	ns
	Turi orr rime	1 -011				4	

THIS TRANSISTOR IS AN ELECTROSTATIC SENSITIVE DEVICE. PLEASE HANDLE WITH CAUTION.

TOSHIBA CORPORATION

GTIA2

90室间526K529M共产商(DISCRETE/OPTO)

99D 16696

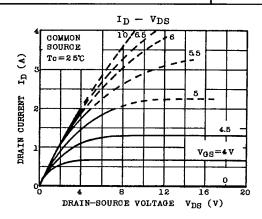
P0-PE-TO

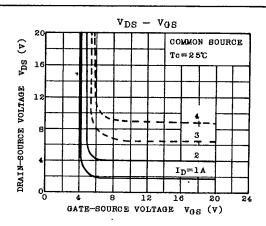


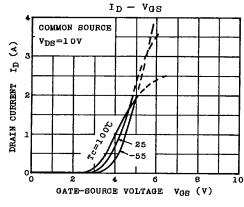
# **SEMICONDUCTOR**

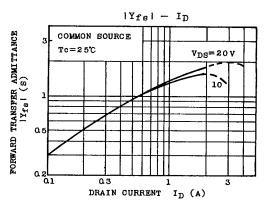
TECHNICAL DATA

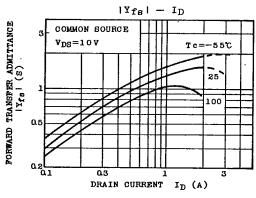
2 S K 5 2 8

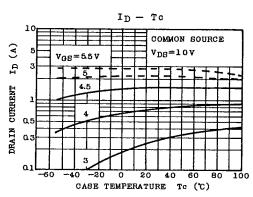












TOSHIBA CORPORATION

GT1A2

**-65-**

## 90g荷59K可28供验商 (DISCRETE/OPTO)

99D 16697

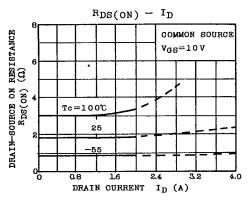
DT-39-09

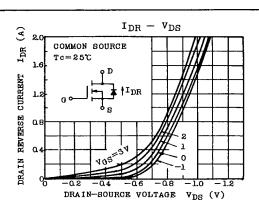


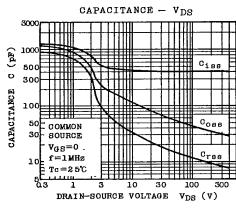
# **SEMICONDUCTOR**

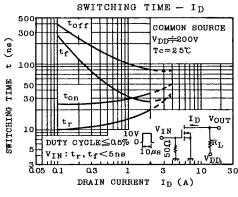
2 S K 5 2 8

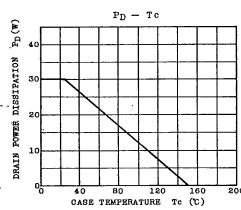
TECHNICAL DATA

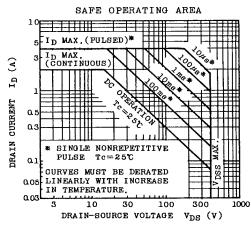












TOSHIBA CORPORATION

GT I A2

**- 66 --**